### **TECHNICAL BROCHURE**

B3888ZD3



#### **FEATURES**

**Impeller:** Cast iron, ASTM A48, Class 30, two vane semi-open, non-clog design with pump out vanes for mechanical seal protection. Balanced for smooth operation. Silicon bronze impeller is an option.

Casing: Heavy duty gray cast iron, ASTM A48, Class 30. Volute type casing with 3", 125#, ANSI flanged, horizontal discharge. Compatible with A10-30 cast iron or A10-30B cast iron and brass (non-sparking) guide rail assembly.

**Dual Mechanical Seals:** Silicon carbide vs. silicon carbide outer seal and ceramic vs. carbon inner seal, stainless steel metal parts, BUNA-N elastomers. Upper and lower shaft seals are positioned independently and are separated by an oil-filled chamber.

Shaft: 300 series stainless steel keyed design.

Fasteners: 300 series stainless steel.

Capable of running dry temporarily without damage to seals or motor.

# WS\_D3 Series Model 3888ZD3 50 Hz

SUBMERSIBLE SEWAGE PUMPS



# 50 Hz Wastewater

#### **APPLICATIONS**

Used in a variety of residential, commercial and industrial applications such as:

 Sewage systems, Flood and Pollution Control, Dewatering/Effluent, Farms, Hospitals, Trailer Courts, Motels

#### **SPECIFICATIONS**

#### Pump:

• Maximum solid size: 2.5"

• Discharge size: 3", 125 # ANSI flange

Maximum capacity: 440 GPMMaximum total head: 45 feet

• 300 Series stainess steel fasteners

• 20' Power cord

• Standard silicon carbide/silicon carbide outer seal

#### Motor:

 Maximum ambient temperature: 104° F (40° C) continuous duty, 140° F (60° C) intermittent duty

• Rated for continuous duty when fully submerged

• Insulation: Class F

• 50 Hertz

• Single row ball bearings

• 300 Series stainless steel keyed shaft

#### **Single Phase:**

• 1.5 - 3 HP; 220 volts

• Built-in thermal overloads with automatic reset

Built-in capacitors

#### **Three Phase:**

- 1.5 3 HP; 200, 380 volts
- Class 10 overload protection must be provided in control panel

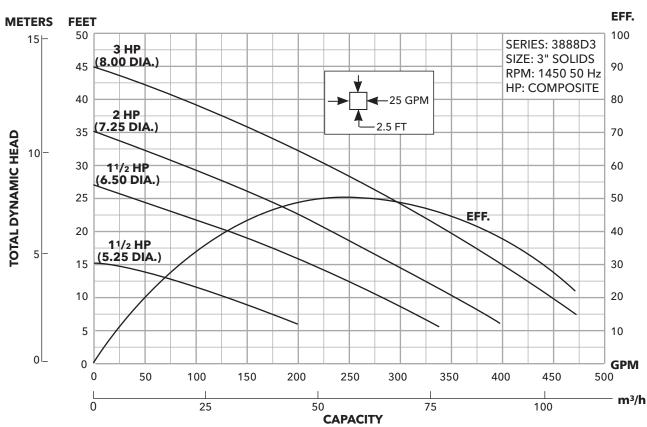
#### **MOTORS**

- Fully submerged in oil-filled chamber. High grade turbine oil surrounds motor for more efficient heat dissipation, permanent lubrication of bearings and mechanical seal for complete protection against outside environment.
- Class F insulation
- Designed for Continuous Operation: Pump ratings are within the motor manufacturer's recommended working limits and can be operated continuously without damage when fully submerged.
- Bearings: Upper and lower heavy duty ball bearing construction for precision positioning of parts and to carry thrust loads.
- Power Cable: Severe duty rated, oil and water resistant. Epoxy seal on motor end provides secondary moisture barrier in case of outer jacket damage and to prevent oil wicking. 20 foot standard with optional lengths available.
- O-ring: Assures positive sealing against contaminants and oil leakage.

#### **AGENCY LISTINGS**



Tested to UL 778 and CSA 22.2 108 Standards By Canadian Standards Association File #LR38549

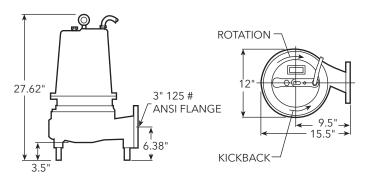


# SEWAGE PUMP 50 HZ: 3" FLANGED DISCHARGE, 2.5" SOLIDS MODEL AND MOTOR INFORMATION

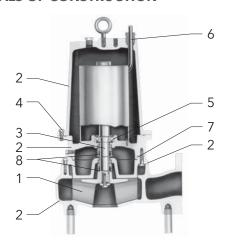
Order No.	НР	Phase	Volts	RPM	Impeller	Maximum	L.R.	KVA	Power	F.L. Motor	Resistance		Wt. (lbs.)
Order No.	пР	Phase	voits	KPIVI	Dia. (in.)	Amps	Amps	Code	Cable	Eff. %	Start	Line-Line	VVt. (IDS.)
WS1529D3M		1	220			5.8	32.7	D	14/3	80	2.1	1.2	192
WS1546D3M	1.5	3	380		5.25"	2.6	24.2	F	14/4	83	N/A	9.3	190
WS1548D3M		3	200			5.2	48.4	F	14/4	83	N/A	2.3	190
WS1529D3		1	220			8.9	32.7	D	14/3	80	2.1	1.2	192
WS1546D3	1.5	3	380		6.5"	3.8	24.2	F	14/4	83	N/A	9.3	190
WS1548D3		3	200	1450		7.6	48.4	F	14/4	83	N/A	2.3	190
WS2029D3	2	1	220		7.25"	11.9	32.7	D	14/3	80	2.1	1.2	196
WS2046D3		3	380		7.25	4.9	24.2	F	14/4	83	N/A	9.3	194
WS3029D3		1	220			18.6	52.1	А	10/3	80	1.3	0.9	205
WS3046D3	3	3	380		8.0"	7.2	30.0	Н	14/4	83	N/A	7.5	200
WS3048D3		3	200			14.4	60.0	Н	14/4	83	N/A	1.9	200

## **DIMENSIONS**

(All dimensions are in inches. Do not use for construction purposes.)



# **MATERIALS OF CONSTRUCTION**



Item			Material					
No.	Part Name	е	Stan	dard	Optional			
1	Impeller, r	on-clog	10	003	1179			
2	Castings		10	003				
3	Shaft-keye	ed	300 Se	eries SS				
4	Fasteners		300 Se	eries SS				
5	Ball bearin	ngs	St	eel				
6	Power cab	le	STOW,	20 feet	Additional lengths			
7	O-ring		BUN	IA-N				
	Outer Mech. Seal	Service	Rotary	Stationary	Elastomers	Metal Parts		
8	ОРТ	Heavy duty	Silicon Carbide	Tungsten Carbide	BUNA-N	300 Series SS		
	STD Mild abrasives		Silicon	carbide	BUNA-N	300 Series SS		
	Materia	l Code	<b>Engineering Standard</b>					
	100	03	Cast iron – ASTM A48 Class 30					
	117	79	Silicon bronze – ASTM C87600					

#### **APPLICATION DATA AND CONSTRUCTION DETAILS**

Maximum Solid Size		2.5"			
Minimum Casing Thickness		5/16"			
Casing Corrosion Allowance		%" √8"			
Maximum Working Pressure		30 PSI			
Maximum Submergence		50 feet			
Minimum Culomorganos		Fully submerged for continuous operation			
Minimum Submergence		6" below top of motor for intermittent operation			
Maximum Environmental Temperature		40° C (104° F) continuous operation, 60° C (140° F) intermittent operation			
Power Cable - Type		Type SJTOW: single phase, 1½ and 2 HP			
- 1		Type STOW: single phase, 1½ - 3 HP and 5 HP, 380 V			
(See Motor Information for AWG data/size.)		Type STOW: single phase, 3 HP, three phase 5 HP, 200 V			
Motor Cover, Bearing Housing, Seal Hous	ing, Casing	Gray Cast Iron - ASTM A48, Class 30			
Impeller - Standard, Optional		Gray Cast Iron - ASTM A48 or Cast Bronze - ASTM B584 C87600			
Motor Shaft		AISI 300 Series Stainless Steel			
Motor Design		NEMA 56 Frame, oil filled with Class F Insulation			
Motor Overload Protection		Single phase: on winding thermal overload protection auto reset			
Wotor Overload Potection		Three phase: requires Class 10 overloads in control panel			
External Hardware		300 Series Stainless Steel			
Impeller Type		Semi-open with pump out vanes on back shroud			
Oil Capacity - Seal Chamber		1.5 quarts			
Oil Capacity - Motor Chamber		1½-5 HP single and three phase: 7 quarts			
Mechanical Seals - Standard	Upper	Carbon/Ceramic; Type 21			
iviectialiical Seals - Stalldald	Lower	Silicon Carbide/Silicon Carbide; Type 31			
Mechanical Seals - Optional Lower		Silicon Carbide/Tungsten Carbide; Type 31			



Xylem, Inc. 2881 East Bayard Street Ext., Suite A Seneca Falls, NY 13148 Phone: (866) 325-4210 Fax: (888) 322-5877

www.xyleminc.com/brands/gouldswater technology

Goulds is a registered trademark of Goulds Pumps, Inc. and is used under license. © 2012 Xylem Inc. B3888ZD3 March 2011