

Thermoplastic Industrial Hoses

ALL TIGERFLEX[™] FOOD GRADE HOSES ARE NOW Phthalate

FREE

Kuriyama of America, Inc.



DITION 0116

in 1



Index of Products by Series

2001 [™] Series Hose	10
2020 [™] Series Hose	
AMPH [™] Amphibian [™] Series Hose	22
BARK™ "Bark Hose" Series Hose	33
BCCF™ Banding Coils	56
BCRT™ Banding Coils	
BCWF [™] Banding Coils	56
BW™ "Blue Water" Series Hose	40
CF [™] Cold Flex [™] Series Hose	41
CG™/CG-SL™ "Cover Guard" Series Hose	37
F [™] Tiger Suction [™] Series Hose	39
FMCR™ "Spa Hose" Series Hose	47
FT [™] Series Hose	17
G [™] Tiger Suction [™] Series Hose	39
GC™ "Ground Cover" Series Hose	31
GC-C™ "Ground Cover" Series Hose	31
GT [™] Series Hose	36
GTF™ Series Hose	18
GTFE™ Series Hose	18
GTG [™] Series Hose	36
H [™] Series Hose	38
J [™] Series Hose	38
K [™] Series Hose	38
LK [™] Lawn King [™] Series Hose	34
LKC [™] Lawn King [™] Series Hose	34
MH™ "Marine Hose" Series Hose	46
MILK [™] Series Hose	16
MILK-LT [™] Series Hose	16
MULCH™ Series Hose	32
MULCH-LT [™] Series Hose	32
ORV™ Series Hose	54
OV™ Oil Vac™ Series Hose	55
PF™ Plas-T-Flow™ Series Hose	27
S [™] Tiger Suction [™] Series Hose	39

SBDC™ TigerClamps™	58
SBDCR™ TigerClamps™	
SH™ Series Hose	43
SLV-DRP™ Banding Sleeves	57
SLV-VAP™ Banding Sleeves	
SLV-VLT™ Banding Sleeves	57
TBLU™ Tiger™ Blue Series Hose	50
TG™ Tiger™ Green Series Hose	48
TR1™ Tiger™ Series Hose	20
THT™ Tiger™ Series Hose	21
TRED™ Tiger™ Red Series Hose	50
TSD™ Tiger™ – SD Series Hose	51
TY™ Tiger™ Yellow Series Hose	49
UBK™ Series Hose	25
UF1™ Ureflex™ Series Hose	24
UF2™ Ureflex™ Series Hose	23
UFC™ Ureflex™ Series Hose	26
UV1™/UVE™ Urevac™ Series Hose NEW	35
UV2™ Urevac™ Series Hose	29
UV3™ Urevac™ Series Hose	28
UVF™ Series Hose	19
UVPE™ Series Hose	30
VLT-SD™ Voltbuster™ Series Hose	13
VOLT™ Voltbuster™ Series Hose	11
W™ Series Hose	42
WBS™ Series Hose	
WE™ Series Hose NEW	9
WE™ Series Hose NEW Size WG™ Series Hose	45
WH™ Series Hose	43
WOR™ Series Hose	53
WST™ Series Hose	44
WSTF™ Series Hose	15
WT™ Series Hose	8

Index of Reference Pages

Application Guide	6-7
Care and Maintenance	
Cautionary Statement and Limited Warranty Back (Cover
Chemical Resistance Guides and Warning	67-73
Compliance Footnotes for Tigerflex [™] Catalog Products	62
Effect of Temperature on Working Pressure & Vacuum Ratings	66
EPDM Chemical Resistance Guide	72
Features and Advantages Catalog Icon Guide	4
Features and Advantages Guide by Hose Series	5
Flexibility	63
Index of Products by Series	2

Index of Reference Pages	2
Kuriyama Value™	
PVC and Polyurethane Resistance Guide	
Quality Assurance	62
Recommended Practices	64
SBR Chemical Resistance Guide	73
Storage and Handling	65
Table of Contents	3
Tigerflex™ Accessories Compatability Chart	
Tigerflex™ Products Custom Inquiry Form	74
Working Pressure Ratings	

NOTE: Although every effort has been made to accurately show the color of the Tigerflex[™] hoses in this catalog, because of the limitations of four-color process printing some of the colors shown herein may not be exact.

Because we continually examine ways to improve our products, we reserve the right to alter specifications or discontinue products without prior notice. 2 KTFCA0716

Table of Contents

Index of Products by Series	2
Index of Reference Pages	
Table of Contents	
Features and Advantages Catalog Icon Guide	
Features and Advantages Guide by Hose Series	
Application Guide	
Food Grade:	
WT [™] Series Hose	8
WE™ Series Hose NEW 2001™ Series Hose	. 10
Voltbuster [™] VOLT [™] Series Hose	
2020 [™] Series Hose	. 12
Voltbuster [™] VLT-SD [™] Series Hose	. 13
WBS [™] Series Hose	. 14
WBS™ Series Hose	. 15
MILK [™] Series Hose	. 16
MILK-LT [™] Series Hose	. 16
FT [™] Series Hose	. 17
GTF [™] Series Hose	. 18
GTFE [™] Series Hose	. 18
UVF [™] Series Hose	. 19
Material Handling:	
Tiger-TR1™ Series Hose Sizes	. 20
Tiger-THT™ Series Hose	. 21
Amphibian [™] AMPH [™] Series Hose	. 22
Ureflex [™] UF2 [™] Series Hose	. 23
Ureflex [™] UF1 [™] Series Hose	. 24
UBK [™] Series Hose	. 25
Ureflex [™] UFC [™] Series Hose	
Plas-T-Flow [™] PF [™] Series Hose	. 27
Urevac [™] UV3 [™] Series Hose	. 28
Urevac [™] UV2 [™] Series Hose	. 29
UVPE [™] Series Hose	. 30
"Ground Cover" GC™ Series Hose	. 31
"Ground Cover" GC-C [™] Series Hose	. 31
MULCH [™] Series Hose	
MULCH-LT [™] Series Hose	
"Bark Hose" BARK™ Series Hose	. 33
Ducting:	
Lawn King [™] LK [™] Series Hose	
Lawn King [™] LKC [™] Series Hose	
Urevac [™] UV1 [™] /UVE [™] Series Hose NEW	
GT [™] Series Hose	
GTG [™] Series Hose	
"Cover Guard" CG™/CG-SL™ Series Hose	37

Lia	uid	Su	ict	ior	1:

H [™] Series Hose	38
J [™] Series Hose	
K [™] Series Hose	
Tiger Suction [™] F [™] Series Hose	39
Tiger Suction™ G™ Series Hose	39
Tiger Suction [™] S [™] Series Hose	39
"Blue Water" BW™ Series Hose	40
Coldflex [™] CF [™] Series Hose	41
W [™] Series Hose	42
WH [™] Series Hose	13
SH™ Series Hose	13
WST™ Series Hose	14
"Marine Hose" MH [™] Series Hose	
"Spa Hose" FMCR™ Series Hose	47
Tiger [™] Green TG [™] Series Hose	
Tiger [™] Yellow TY [™] Series Hose	
Tiger™ Red TRED™ Series Hose5	
Tiger [™] Blue TBLU [™] Series Hose	
Tiger [™] – SD TSD [™] Series Hose	
WOR™ Series Hose	
ORV™ Series Hose	
Oil Vac [™] OV [™] Series Hose5	
• ·	55
Accessories:	
Banding Coils	56
Banding Coils	56 57
Banding Coils 5 Banding Sleeves 5 TigerClamps™ 5	56 57 58
Banding Coils Banding Sleeves Banding Sleeves Banding Sleeves TigerClamps™ Banding Sleeves Tigerflex™ Accessories Compatability Chart	56 57 58
Banding Coils 5 Banding Sleeves 5 TigerClamps™ 5 Tigerflex™ Accessories Compatability Chart 59-6 References: 6	56 57 58 51
Banding Coils	56 57 58 51 52
Banding Coils	56 57 58 61 62 62
Banding Coils 5 Banding Sleeves 5 TigerClamps™ 5 Tigerflex™ Accessories Compatability Chart 59-6 References: 6 Quality Assurance 6 Compliance Footnotes for Tigerflex™ Catalog Products 6 Flexibility 6	56 57 58 61 62 62 62
Banding Coils 5 Banding Sleeves 5 TigerClamps™ 5 Tigerflex™ Accessories Compatability Chart 59-6 References: 6 Quality Assurance 6 Compliance Footnotes for Tigerflex™ Catalog Products 6 Flexibility 6 Care and Maintenance 6	56 57 58 51 52 52 53 53 54
Banding Coils	56 57 58 61 62 62 63 64 64
Banding Coils 5 Banding Sleeves 5 TigerClamps™ 5 Tigerflex™ Accessories Compatability Chart 59-6 References: 6 Quality Assurance 6 Compliance Footnotes for Tigerflex™ Catalog Products 6 Flexibility 6 Care and Maintenance 6 Recommended Practices 6 Storage and Handling 6	56 57 58 61 62 62 63 64 64 65
Banding Coils	56 57 58 61 62 62 63 64 64 65 66
Banding Coils 5 Banding Sleeves 5 TigerClamps™ 5 Tigerflex™ Accessories Compatability Chart 59-6 References: 6 Quality Assurance 6 Compliance Footnotes for Tigerflex™ Catalog Products 6 Flexibility 6 Care and Maintenance 6 Recommended Practices 6 Storage and Handling 6 Effect of Temperature on Working Pressure & Vacuum Ratings. 6	56 57 58 51 52 52 53 54 54 55 56 56 56
Banding Coils 5 Banding Sleeves 5 TigerClamps™ 5 Tigerflex™ Accessories Compatability Chart 59-6 References: 6 Quality Assurance 6 Compliance Footnotes for Tigerflex™ Catalog Products 6 Flexibility 6 Care and Maintenance 6 Recommended Practices 6 Storage and Handling 6 Effect of Temperature on Working Pressure & Vacuum Ratings 6 Working Pressure Ratings 6	56 57 58 51 52 52 53 54 54 55 56 56 56 57
Banding Coils	56 57 58 61 62 62 63 64 65 66 66 66 67 71
Banding Coils 5 Banding Sleeves 5 TigerClamps™ 5 Tigerflex™ Accessories Compatability Chart 59-6 References: 6 Quality Assurance 6 Compliance Footnotes for Tigerflex™ Catalog Products 6 Flexibility 6 Care and Maintenance 6 Recommended Practices 6 Storage and Handling 6 Effect of Temperature on Working Pressure & Vacuum Ratings 6 Working Pressure Ratings 6 Chemical Resistance Guides and Warning 6 PVC and Polyurethane Resistance Guide 68-7	56 57 58 61 62 62 63 64 65 66 66 67 71 72
Banding Coils 5 Banding Sleeves 5 TigerClamps™ 5 Tigerflex™ Accessories Compatability Chart 59-6 References: 6 Quality Assurance 6 Compliance Footnotes for Tigerflex™ Catalog Products 6 Flexibility 6 Care and Maintenance 6 Recommended Practices 6 Storage and Handling 6 Effect of Temperature on Working Pressure & Vacuum Ratings 6 Working Pressure Ratings 6 Chemical Resistance Guides and Warning 6 PVC and Polyurethane Resistance Guide 7 EPDM Chemical Resistance Guide 7	56 57 58 51 52 53 54 54 55 56 56 56 57 71 72 73
Banding Coils 5 Banding Sleeves 5 TigerClamps™ 5 Tigerflex™ Accessories Compatability Chart 59-6 References: 6 Quality Assurance 6 Compliance Footnotes for Tigerflex™ Catalog Products 6 Flexibility 6 Care and Maintenance 6 Recommended Practices 6 Storage and Handling 6 Effect of Temperature on Working Pressure & Vacuum Ratings 6 Chemical Resistance Guides and Warning 6 PVC and Polyurethane Resistance Guide 6 SBR Chemical Resistance Guide 7	56 57 58 51 52 53 54 55 56 56 56 57 71 72 73 74 75

The trademarks contained in this publication are trademarks of Kuriyama of America, Inc. The "Tigerflex" design trademarks contained in this publication are trademarks of Tigers Polymer Corporation.

NOTE: Although every effort has been made to accurately show the color of the Tigerflex[™] hoses in this catalog, because of the limitations of four-color process printing some of the colors shown herein may not be exact.

Features & Advantages Catalog Icon Guide



Abrasion Resistant – Indicates hoses designed to help resist internal wear caused by the transfer of abrasive materials.



Abrasion Resistant Plus – Indicates hoses designed to help resist internal wear caused by the transfer of highly abrasive materials.



"Cold-Flex" Materials – Indicates hoses formulated to remain flexible in sub-zero temperatures.



Easy Slide – Indicates hoses with an external rigid helix designed to slide easily over rough surfaces. Easy-to-handle.



Food Grade – Indicates hoses which comply with applicable FDA requirements for food contact. Several of these hoses also meet USDA and 3-A requirements.



Oil Resistant – Indicates hoses which exhibit resistance to animal and petroleum based oils.



Static Dissipative – Indicates hoses formulated with static dissipative compounds or hoses containing a grounding wire to help prevent the build-up of static electricity.





Transparent Construction – Indicates hoses with a transparent or semitransparent tube. These hoses allow the user visual confirmation of material flow, and the ability to see if material or condensation has collected in the hose tube.

Water – Indicates hoses which can be used for freshwater and saltwater transfer.

Features & Advantages Guide By Hose Series

















FOOD

ABRASION

EASY SLIDE

OIL

STATIC DISSIPATIVE TRANSPARENT



х

x

х

	RESISTANT	RESISTANT PLUS	MATERIALS		GRADE	RESISTANT	DISSIPATIVE	CONSTRUCTION	
Food Grade:									
2001		х			х	x	х	x	
2020		x	x	x	x	x	x	x	
FT					х			x	х
GTF				x	х			x	х
GTFE				x	х		x	x	х
MILK					x			x	x
MILK-LT			х		х			x	х
UVF	x		x	x	х	x		x	
VOLT/VLT-SD		x	х	x	х	x	x	x	
WBS	x				x		x	x	x
WE	х				х		x	x	х
WSTF				x	x			x	х
WT	х				х			x	х
Material Handling:									
АМРН		x	x			x	x		x
BARK	x		-	x			-	x	X
GC/GC-C	X		х	-		x	Ì	x	
MULCH	X							x	Х
MULCH-LT	x	1	x				1	x	x
PF		x	x	x		x	x	x	
TR1		X	x				x	~	x
тнт	х	~	x	x			x		X
UBK	~	x	x	x		x	x		~
UF1		X	x			x	x		
UF2		X	x			x	x		
UFC		X	x			X	X	x	
UV-2	х	^	x	x		x	x	x	
UV-3	~	x	x	X		x	x	x	
UVPE	х	^	x	^		x	x	x	
Ducting:	~		~			~	~	^	
CG/CG-SL				x				x	x
GT				x				x	x
								<u> </u>	
GTG LK	х		x	X X				lł	x
	X		x	X				X	х
UV1/UVE	X		X	X		X	X	x	
Liquid Suction:			X					×	v
BW			X					x	X
CF	X		X				X		X
F/G/S								x	X
H/J/K								x	X
MH									X
ORV		1				x			X
ov		x	X			x		x	
SPA									Х
TG/TY/TRED/TBLU			X	X					Х
TSD			х	×					Х
w			X					x	X
WG									Х
WH/SH			x					x	X
		1 I				1			

NOTE: For details regarding the features & advantages listed, refer to the catalog page for each product.

WOR

WST

х

Application Guide

 ➡ = Primary Applications ✓ = Secondary Applications 					Foc	bd	Gra	de							ľ	Mate	eri	al	Ha	nd	lin	a				
				GTF/	MILK/											MULCH/						9				
	2001	2020	FT	GT FE	MILK- LT	UVF	VLT-SD	VOLT	WBS	WE	WSTF	WT	AMPH	BARK	GC/ GC-C	MULCH- LT	PF	TR1	THT	UBK	UF1	UF2	UFC	UV2	UV3	UVPE
Agricultural dry fertilizers													+							+	+		+	+		
Agricultural liquid fertilizers																			+							
Agri-foam systems																										
Air seeder lines													+							+	+		+	+		
Bulk truck and railcar unloading	~	+					+	+		V		~					+	~			~	~				
Cable and hose bundle protection																										
Concrete resurfacing dust collection																			~					~		
Drain lines												~														
Ducting, ventilation & fume removal				+		+													~							
Dust collection				~		+													~					+	+	
Fish suction											~															
Fly ash collection								+					+					+	+	+	+	+				
Food grade blower and ducting systems				+		+																				
Food grade liquids - water, beer, wine and juice			+		+						+	+														
Food grade material handling - heavy duty abrasive	+	+					+	+	~	~		~														
Food grade material handling - standard duty	~	~	~	~		~	~	~	+	+	+	+														
Gold dredging																~										
Hydro excavation													+					+	+							
Ice transfer			+	~	+						+	~														
Industrial vacuum equipment	~	~					+	+	~	V		~	+					+	+	+	+	+	+		~	~
Insulation blowing																								~	~	
Irrigation lines			İ	İ –		İ											İ									
Lawn and leaf collection														+	~	~										
Liquid manure handling																	1									
Marine bilge discharge																										
Marine plumbing																										
Material chutes	~	~		~		~	+	+	~	~		~	~				~	~	+	~	+	+	+	+	~	~
Material handling - heavy duty abrasive	+	+					+	+	~	V		~	+		+		+	+	~	+	+	+	+	~	+	+
Material handling - standard duty	~	~	~	~		~	~	~	+	+		+	~	+	+	+	1	+	+	~	~	~	~	+	~	+
Material handling - light duty				+		~			~	V		~							~							
Milk and dairy product transfer			+	İ	+	İ									İ		1									
Milling machine scrap recovery							+	+					+				+	+	+	+	+	+	+		+	~
Mining applications (MSHA)															ĺ											
Mulch, bark, wood chips, other surfacing materials			İ											+	+	+										
Oil skimming															l l											
Oil sluries													~													
Oil suction		~	İ	İ – –		İ	~	~					~				~			~	~	~	~	~	~	~
Pharmaceutical product transfer	+			+		+		+	+	+	~	+														
Plastic processing equipment	+	~	~	~		~	+	+	+	+		+					+			~	~		+		+	+
Pneumatic conveying systems	+		~				+	+	+	+		+														
Poultry processing			+		~							+														
Pumps, rental and construction dewatering																			~							
Pumps, trash																										
Recreational vehicle (RV) pluming																										
Rock dusting																			~							
Rock, gravel, sand and crushed concrete vacuuming													+				~	+	+	+	+	+			~	~
Septic and wastewater handling																			~							
Sewer truck boom hose													+					+	+	~	~	~				
Shot blast recovery													+					+		+	+	+	+		~	
Slurry handling													+					+	+							
Soil, seed and compost delivery														+	+	+										
Spa, pool and hot tub pluming																										
Suction and discharge		+					+				+															
Wand hose														~				+		~				+		
Water suction - heavy duty			+								+		~					~				~				
Water suction - standard duty		1	~	1	+				~		~	1														

CAUTION NOTE: This application guide provides information on typical hose applications. Actual results may vary due to variances in the operating conditions involving temperature, chemical resistance, working pressure, etc. Please refer to the specifications printed for each product in this catalog, along with information regarding chemical resistance and our Cautionary Statement, to better insure successful results. Because we continually examine ways to improve our products, we reserve the right to alter specifications or discontinue products without prior notice.

Application Guide

 ➡ = Primary Applications ✓ = Secondary Applications 	D	uct	ing						Li	qu	id	Suc	tio	n				
	CG/ CG-SL	GT/ GTG	LK/ LKC	UV1/ UVE	BW	CF	F/G/S	H/J/K	MH	٥V	SPA	TG/TY/ TRED/ TBLU	TSD	w	WG	WH/ SH	WOR/ ORV	WST
Agricultural dry fertilizers						V	~	~										
Agricultural liquid fertilizers					~	~	~	+				+	+	~	~			
Agri-foam systems						V	~	~				~	+					
Air seeder lines						~	~	+										
Bulk truck and railcar unloading																		
Cable and hose bundle protection	+	~	~													~		
Concrete resurfacing dust collection				+														
Drain lines	~	+			~		~	+	+		+			~	~	+		
Ducting, ventilation & fume removal	~	+	~	+														
Dust collection	~	+	+	+												+		
Fish suction					~									+	+			+
Fly ash collection																		
Food grade blower and ducting systems																		
Food grade liquids - water, beer, wine and juice																		
Food grade material handling - heavy duty abrasive																		
Food grade material handling - standard duty																		
Gold dredging					~									+	+	+		~
Hydro excavation			ļ	ļ					<u> </u>									
Ice transfer					~	~								~				
Industrial vacuum equipment																		
Insulation blowing		~		+		-		-						~	~	~		
Irrigation lines					~	+	+	+				+	~	~	~			+
Lawn and leaf collection		~	+	~												~		
Liquid manure handling						~						*	+					
Marine bilge discharge					~	~		~	1				~			~		
Marine plumbing									+									
Material chutes		~	~	+						++								
Material handling - heavy duty abrasive Material handling - standard duty		~	~	+		+				-				~	~			
		+	+			T				ľ				ľ		~		
Material handling - light duty Milk and dairy product transfer		T	-	-														
Milling machine scrap recovery										~								
Mining applications (MSHA)	+							+		Ĩ								
Mulch, bark, wood chips, other surfacing materials	-	~	~					-										
Oil skimming										~							+	
Oil sluries										~							+	
Oil suction								İ		+							+	
Pharmaceutical product transfer																		
Plastic processing equipment																		
Pneumatic conveying systems																		
Poultry processing																		
Pumps, rental and construction dewatering					+	+	+	+				+	+	+	+			+
Pumps, trash					+	+	+	+				+	+	+	+			+
Recreational vehicle (RV) pluming									+							~		
Rock dusting							~	+							+			
Rock, gravel, sand and crushed concrete vacuuming																		
Septic and wastewater handling					~	~						+	+					
Sewer truck boom hose																		
Shot blast recovery																		
Slurry handling					~	+	~						~	+		~		
Soil, seed and compost delivery			~															
Spa, pool and hot tub pluming											+							
Suction and discharge Wand hose			~	~									+					+
Water suction - heavy duty			-	-	~	+	+	~					+	+	+			+
Water suction - standard duty					+	~		+	~	~	~	+		~	-	+	~	~
water suction - standard duty				l				-				T						•

Because we continually examine ways to improve our products, we reserve the right to alter specifications or discontinue products without prior notice. KTFCA0716 7





WT[™] Series Food Grade PVC Material Handling Hose

General Applications:

- Food grade liquids such as potable water, beer, wine and juice
- Food grade material handling standard duty
- Material handling standard duty
- Pharmaceutical product transfer
- Plastic processing equipment
- Pneumatic conveying equipment
- Poultry processing

Construction: PVC tube with rigid PVC helix.

Service Temperature: -4°F (-20°C) to 150°F (+65°C)*

Features and Advantages:

Nominal Specifications

- Superior Product Design Tigerflex™ WT™ series hoses are an industry standard for pneumatic material handling due to our specially engineered compound, innovative design and uncompromising quality control. Provides the ideal combination of light weight, flexibility and durability.
- Food Grade Materials Hose complies with applicable FDA⁽⁰³⁾ and 3-A⁽⁰¹⁾ requirements. Hose approved by USDA⁽¹¹⁾ for use in meat and poultry plants.



- Transparent Construction "See-the-flow." Allows for visual confirmation of material flow.
- Convoluted Outer Cover Provides increased hose flexibility.
- Now Phthalate Free!

	ID	ID	OD	OD	Pressu	rking Ire (psi)	Rating	uum (in. Hg)	Min. Bending Radius	Standard Length	Weight
Series	(in.)	(mm)	(in.)	(mm)	68°F	104°F	68°F	104°F	(in. @ 68°F)	(ft.)	(lbs./ft.)
WT100	1	25.4	1.30	33.0	55	30	28	28	2	100/50	0.21
WT125	1 ¹ / ₄	31.7	1.60	40.6	50	25	28	28	2	100/50	0.28
WT150	1 ¹ / ₂	38.1	1.92	48.8	50	25	28	28	3	100/50	0.35
WT200	2	50.8	2.40	61.0	40	20	28	24	4	100/50	0.56
WT225	2 ¹ / ₄	57.2	2.74	69.6	40	20	28	24	4.5	100/50	0.65
WT250	2 ¹ / ₂	63.5	2.99	75.9	40	20	28	24	5	100/50	0.77
WT300	3	76.2	3.64	92.5	40	20	28	24	6	100/50	1.10
WT350	31/2	88.9	4.21	107.0	35	18	28	24	8	100/50	1.48
WT400	4	101.6	4.72	120.0	35	18	24	22	10	100/50	1.80
WT500	5	127.0	5.74	145.8	30	15	24	22	16	100/50/20	2.34
WT600	6	152.4	6.91	175.5	30	15	24	22	18	100/50/20	3.70
WT800	8	203.2	8.97	227.8	20	10	20	18	36	50/20	5.53
WT45M	1.77	45.0	2.09	53.0	45	25	28	24	4	50	0.44
WT57M	2.24	57.0	2.68	68.0	40	20	28	24	4.5	50	0.64

NOTE: Service life may vary depending on operating conditions and type of material being conveyed.

NOTE: For details of the following compliances, refer to footnotes listed on page 62.

*Actual service temperature range is application dependent.

3A⁽⁰¹⁾, **BSE/TSE**⁽⁰²⁾, **FDA**⁽⁰³⁾, **Phthalate Free**⁽¹⁰⁾, **RoHS**⁽¹¹⁾, **USDA**⁽¹²⁾

Because we continually examine ways to improve our products, we reserve the right to alter specifications or discontinue products without prior notice. 8 KTFCA0116





Features and Advantages:

- Superior Product Design Tigerflex™ WE™ series hoses are an industry standard for pneumatic material handling, due to our specially engineered compound, innovative design and uncompromising quality control. Provides the ideal combination of light weight, flexibility and durability.
- Food Grade Materials Hose complies with applicable FDA⁽⁰³⁾ requirements. Hose approved by USDA⁽¹¹⁾ for use in meat and poultry plants.

WE[™] Series Food Grade PVC Material Handling Hose With Grounding Wire



General Applications:

- Food grade material handling standard duty
- Material handling standard duty
- Pharmaceutical product transfer
- Plastic processing equipment
- Pneumatic conveying equipment

Construction: PVC tube with rigid PVC helix and grounding wire.

Service Temperature: -4°F (-20°C) to 150°F (+65°C)*

- Grounding Wire Multi-strand wire helps prevent the build-up of static electricity for added safety and to help keep material flowing smoothly. It's embedded within the rigid helix to prevent contamination of transferred materials.
- Transparent Construction "See-the-flow." Allows for visual confirmation of material flow.
- Convoluted Outer Cover Provides increased hose flexibility.
- Now Phthalate Free!

		ID	OD	OD		orking sure (psi)		acuum Ig (in. Hg)	Min. Bending Radius	Standard Length	Weight
Serie	s (in	.) (mm) (in.)	(mm)	68°F	104°F	68°F	104°F	(in. @ 68°F)	(ft.)	(lbs/ft.)
WE100	1	25.4	1.30	33.0	55	30	25	28	2	100/50	0.21
WE125	11/	4 32.0	1.65	42.0	50	25	28	28	2	100/60/50	0.33
WE150	11/	2 38.1	1.93	49.0	50	25	28	28	3	100/60/50	0.43
WE200	2	50.8	2.48	63.0	40	20	28	24	4	100/60/50	0.58
WE225	2 ¹ /	4 57.2	2.80	71.0	40	20	28	24	4.5	100/60/50	0.65
WE250	2 ¹ /	2 63.5	3.07	76.5	40	20	28	24	5	100/60/50	0.89
WE300	3	76.2	3.64	91.5	40	20	28	24	6	100/60/50	1.25
WE350	3 ¹ /	2 88.9	4.27	108.5	35	18	28	24	8	100/60/50	1.55
WE400	4	101.0	6 4.72	120.0	35	18	24	20	10	100/60/50	1.93
WE500	5	127.0) 5.74	146.0	30	15	24	20	16	60/50/20	2.40
WE600	6	152.4	4 6.81	175.5	30	15	24	20	18	60/50/20	3.70
WE800	8	204.8	9.06	230.0	20	10	20	18	36	20	5.62
WE45N	1 1.7	7 45.0	2.20	55.8	45	25	28	24	4	60	0.46
WE57N	1 2.2	4 57.0	2.76	70.0	40	20	28	24	4.5	60	0.64

NOTE: Service life may vary depending on operating conditions and type of material being conveyed.

NOTE: For details of the following compliances, refer to footnotes listed on page 62.

*Actual service temperature range is application dependent.

CAUTION: This product is designed to dissipate static electricity when the embedded grounding wire is physically extracted and securely connected to ground, through the fitting or by other means.

$BSE/TSE^{(02)}$, $FDA^{(03)}$, Phthalate $Free^{(10)}$, $RoHS^{(11)}$, $USDA^{(12)}$

Because we continually examine ways to improve our products, we reserve the right to alter specifications or discontinue products without prior notice. KTFCA0617

Nominal Specifications







STATIC DISSIPATIVE

TRANSPARENT CONSTRUCTION

2001[™] Series

Heavy Duty Food Grade Polyurethane Lined Material Handling Hose With Grounding Wire

General Applications:

- Food grade material handling – heavy duty abrasive
- Material handling heavy duty abrasive
- Pharmaceutical product transfer
- Plastic processing equipment
- Pneumatic conveying equipment

Construction: PVC cover with polyurethane liner, rigid PVC helix and grounding wire.

Service Temperature: -4°F (-20°C) to 150°F (+65°C)*

Features and Advantages:

- Extra Thick Abrasion Resistant Polyurethane Liner Designed for dry applications where severe abrasion is a factor. Provides for longer hose life and lower operating costs versus rubber or PVC hoses.
- Food Grade Materials Hose cover complies with applicable FDA⁽⁰³⁾ requirements. Hose liner complies with applicable FDA⁽⁰⁴⁾ requirements. Hose approved by USDA⁽¹²⁾ for use in meat and poultry plants.





- **Grounding Wire** Multi-strand wire helps prevent the build-up of static electricity for added safety and to help keep material flowing smoothly. It's embedded within the rigid helix to prevent contamination of transferred materials.
- **Transparent Construction –** "See-the-flow." Allows for visual confirmation of material flow.
- Convoluted Outer Cover Provides increased hose flexibility.
- Oil Resistant Polyurethane Liner Resists most animal and petroleum based oils.

Now Phthalate Free!

Standard Working Vacuum Min. Bending ID ID 0D 0D Pressure (psi) Rating (in. Hg) Radius Length Weight 104°F 104°F (in. @ 68°F) Series (in.) (in.) 68°F 68°F (lbs./ft.) (mm) (mm) (ft.) 2001-150 1¹/2 38.1 1.88 47.8 50 25 Full 28 6 60 0.48 2001-200 2 20 7 60 50.8 2.44 62.0 40 Full 28 0.67 2001-250 $2^{1/2}$ 63.5 3.12 77.2 40 20 Full 28 8 60 0.92 2001-300 3 76.2 3.70 94.1 40 20 Full 28 9 60 1.35 2001-400 4 101.6 4.80 122.0 35 18 Full 28 15 60/20 2.17 2001-500 5 127.0 5.81 147.6 35 18 28 25 23 60/20 2.77 2001-600 26 60/20 6 152.4 6.93 176.0 30 15 28 25 3.90 2001-700 7 178.8 8.08 205.2 30 15 28 25 30 60/20 5.20 28 25 36 20 2001-800 8 203.2 9.28 235.8 30 15 6.65

NOTE: Service life may vary depending on operating conditions and type of material being conveyed.

NOTE: For details of the following compliances, refer to footnotes listed on page 62.

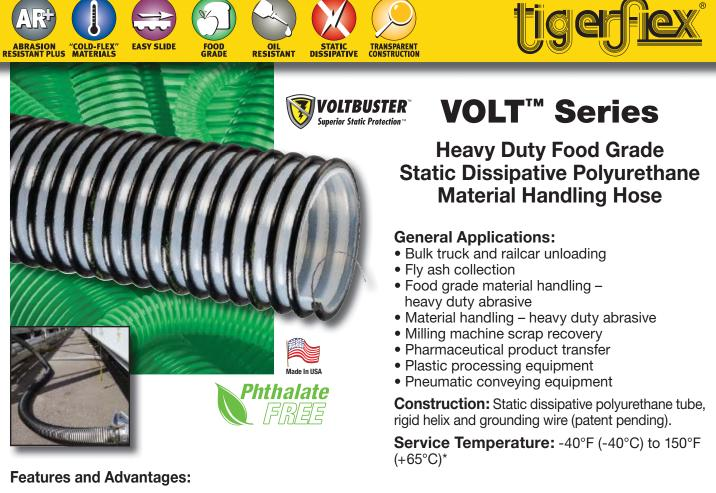
*Actual service temperature range is application dependent.

CAUTION: This product is designed to dissipate static electricity when the embedded grounding wire is physically extracted and securely connected to ground, through the fitting or by other means.

BSE/TSE⁽⁰²⁾, FDA⁽⁰³⁾, FDA⁽⁰⁴⁾, Phthalate Free⁽¹⁰⁾, RoHS⁽¹¹⁾, USDA⁽¹²⁾

Because we continually examine ways to improve our products, we reserve the right to alter specifications or discontinue products without prior notice. 10 KTFCA0116

Nominal Specifications



- Superior Static Protection! A properly grounded Voltbuster[™] hose will not retain an electrostatic charge sufficient to create a propagating brush discharge. Hose material, using the embedded grounding wire, shows a charge decay time constant of < 1 second, based on independent lab testing.
- **Food Grade Materials** Hose tube complies with FDA⁽⁰⁵⁾ requirements. Grounding wire embedded in external helix to prevent material contamination.
- Extra Thick Abrasion Resistant Single-Ply Polyurethane Tube – Provides for longer hose life and lower operating costs versus rubber or PVC hoses.

Nominal Specifications

- **Transparent Construction –** "See-the-flow". Allows for visual confirmation of material flow.
- "Cold-Flex" Materials Hose remains flexible in sub-zero temperatures.
- **Easy Slide Helix** Rigid helix design protects hose tube from wear; allows hose to slide easily over rough surfaces. Easy to handle.
- **Oil Resistant Polyurethane Tube –** Resists most animal and petroleum based oils.
- Now Phthalate Free!

Nominal	opecifica										
Series	ID (in.)	ID (mm)	OD (in.)	OD (mm)		king re (psi) 104°F	Vac Rating 68°F	uum (in. Hg) 104°F	Min. Bending Radius (in. @ 68°F)	Standard Length (ft.)	Weight (lbs./ft.)
VOLT150	1-1/2	38.35	1.87	47.5	40	20	Full	28	2	100/60	0.31
VOLT200	2	51.1	2.52	63.9	40	20	Full	28	6	100/60	0.61
VOLT250	2-1/2	63.75	2.96	75.2	40	20	Full	28	7	100	0.76
VOLT300	3	76.2	3.60	91.4	40	20	Full	28	9	100/60	0.91
VOLT400	4	101.6	4.69	121.0	35	17	28	25	12	100/60/20	1.70
VOLT500	5	127.0	5.75	146.8	35	17	28	25	14	60/20	2.13
VOLT600	6	153.4	6.81	173.2	30	15	25	20	16	60/20	2.53
VOLT800	8	203.5	8.76	223.3	30	15	25	20	18	60/20	3.30

NOTE: Service life may vary depending on operating conditions and type of material being conveyed.

NOTE: For details of the following compliances, refer to footnotes listed on page 62.

*Actual service temperature range is application dependent.

CAUTION: This product is designed to dissipate static electricity when the embedded grounding wire is physically extracted and securely connected to ground, through the fitting or by other means.

BSE/TSE⁽⁰²⁾, FDA⁽⁰⁵⁾, Phthalate Free⁽¹⁰⁾, RoHS⁽¹¹⁾

Because we continually examine ways to improve our products, we reserve the right to alter specifications or discontinue products without prior notice. KTFCA0116



NEW 2" & 8" SIZES

ABRASION "COLD-FLEX" RESISTANT PLUS MATERIALS EASY SLIDE

FOOD

OIL RESISTANT TRANSPARENT

2" & 8"

2020[™] Series

Heavy Duty Food Grade Polyurethane Fabric Reinforced Material Handling Hose With Grounding Wire

General Applications:

- Bulk truck and railcar unloading
- Food grade material handling heavy duty abrasive
- Material handling heavy duty abrasive
- Suction and discharge

Construction: Extra thick double-ply polyurethane tube, polyester fabric reinforcement, rigid PVC helix and grounding wire.

Service Temperature: -40°F (-40°C) to 150°F (+65°C)*

Features and Advantages:

- Extra Thick Abrasion Resistant Double-Ply Polyurethane Tube – Designed for dry applications where severe abrasion is a factor. Provides for longer hose life and lower operating costs versus rubber or PVC hoses.
- **Food Grade Materials** Hose liner complies with applicable FDA⁽⁰⁴⁾ requirements. Hose approved by USDA⁽¹²⁾ for use in meat and poultry plants.
- Fabric Reinforcement Designed with high tensile strength, food grade⁽⁰⁵⁾, polyester yarn jacket to handle both suction, and higher pressure discharge applications.
- **Grounding Wire** Multi-strand wire helps prevent the build-up of static electricity for added safety and to help keep material flowing smoothly. It's embedded within the rigid helix to prevent contamination of transferred materials.

- Transparent Construction "See-the-flow." Allows for visual confirmation of material flow.
- "Cold-Flex" Materials Hose remains flexible in sub-zero temperatures.
- Easy Slide Helix Rigid helix design protects hose tube from cover wear, and allows hose to slide easily over rough surfaces. Easy-to-handle.
- **Oil Resistant Polyurethane Tube –** Resists most animal and petroleum based oils.
- Now Phthalate Free!

Phthalate

Nominal Specifications

Series	ID (in.)	ID (mm)	OD (in.)	OD (mm)		rking ıre (psi) 104°F		uum (in. Hg) 104°F	Min.Bending Radius (in. @ 68°F)	Standard Length (ft.)	Weight (Ibs./ft.)
2020-200	2	50.1	2.65	67.5	75	40	Full	28	9	100	0.94
2020-300	3	76.2	3.78	96.0	70	35	Full	28	10	100/50/20	1.20
2020-400	4	101.6	4.84	123.0	65	30	Full	28	12	100/50/20	1.60
2020-500	5	127.0	5.79	147.0	45	22	28	25	14	50/25/20	2.45
2020-600	6	152.4	6.93	176.0	40	22	28	25	16	50/25/20	2.86
2020-800	8	206.0	9.21	234.0	30	15	24	20	22	100	1.72

NOTE: Service life may vary depending on operating conditions and type of material being conveyed.

NOTE: For details of the following compliances, refer to footnotes listed on page 62.

*Actual service temperature range is application dependent.

CAUTION: This product is designed to dissipate static electricity when the embedded grounding wire is physically extracted and securely connected to ground, through the fitting or by other means.

BSE/TSE⁽⁰²⁾, FDA⁽⁰⁴⁾, FDA⁽⁰⁵⁾, Phthalate Free⁽¹⁰⁾, RoHS⁽¹¹⁾, USDA⁽¹²⁾

Because we continually examine ways to improve our products, we reserve the right to alter specifications or discontinue products without prior notice. 12 KTFCA0116



Features and Advantages:

- Superior Static Protection! A properly grounded Voltbuster[™] hose will not retain an electrostatic charge sufficient to create a propagating brush discharge. Hose material, using the embedded grounding wire, shows a charge decay time constant of < 1 second, based on independent lab testing.
- Food Grade Materials Hose tube complies with FDA⁽⁰⁵⁾ requirements. Grounding wire embedded in external helix to prevent material contamination.
- Extra Thick Abrasion Resistant Double-Plv Polyurethane Tube - Provides for longer hose life and lower operating costs versus rubber or PVC hoses.

Now Phthalate Free!

Static Dissipative Polyurethane

Construction: Static dissipative polyurethane tube, polyester fabric reinforcement, rigid helix and grounding wire (patent pending).

Service Temperature: -40°F (-40°C) to 150°F (+65°C)*

- Fabric Reinforcement Designed with high tensile strength, food grade FDA⁽⁰⁶⁾, polyester yarn jacket to handle both suction, and higher pressure discharge applications.
- Transparent Construction "See-the-flow". Allows for visual conformation of material flow.
- "Cold-Flex" Materials Hose remains flexible in sub-zero temperatures.
- Easy Slide Helix Rigid helix design protects hose from wear; allows hose to slide easily over rough surfaces. Easy to handle.
- Oil Resistant Polyurethane Tube Resists most animal and petroleum based oils.

Series	ID (in.)	ID (mm)	OD (in.)	OD (mm)		rking ıre (psi) 104°F		uum (in. Hg) 104°F	Min. Bending Radius (in. @ 68°F)	Standard Length (ft.)	Weight (lbs./ft.)
VLT-SD200	2	51.1	2.67	67.0	75	40	Full	28	9	100/50	0.77
VLT-SD300	3	77.0	3.78	96.0	70	35	Full	28	12	100/20	1.22
VLT-SD400	4	102.2	4.84	123.0	65	30	Full	28	13	100/60/20	1.85
VLT-SD500	5	128.0	5.79	152.0	45	22	28	25	14	60/20	2.43
VLT-SD600	6	153.4	6.93	177.4	40	22	28	25	17	60/20	3.05
VLT-SD800	8	206.0	9.25	235.0	35	25	26	20	23	20	4.70

Nominal Specifications

NOTE: Service life may vary depending on operating conditions and type of material being conveyed.

NOTE: For details of the following compliances, refer to footnotes listed on page 62.

*Actual service temperature range is application dependent.

X CAUTION: This product is designed to dissipate static electricity when the embedded grounding wire is physically extracted and securely connected to ground, through the fitting or by other means.

BSE/TSE⁽⁰²⁾. **FDA**⁽⁰⁵⁾. **FDA**⁽⁰⁶⁾. **Phthalate Free**⁽¹⁰⁾. **RoHS**⁽¹¹⁾

Because we continually examine ways to improve our products, we reserve the right to alter specifications or discontinue products without prior notice. KTFCA0116 13





STATIC

TRANSPARENT



Food Grade PVC Static Dissipative Material Handling Hose

General Applications:

- Food grade material handling standard duty
- Material handling standard duty
- Pharmaceutical product transfer
- Plastic processing equipment
- Pneumatic conveying equipment

Construction: Static dissipative PVC tube with rigid PVC helix.

Service Temperature: -4°F (-20°C) to 150°F (+65°C)*





- Abrasion Resistant PVC Tube Formulated from highly durable PVC compounds for increased abrasion resistance.
- Food Grade Materials Hose complies with applicable FDA⁽⁰³⁾ requirements. Hose approved by USDA⁽¹¹⁾ for use in meat and poultry plants.
- Static Dissipative Tube Specially formulated to help prevent the build-up of static electricity for added safety and to help keep material flowing smoothly.
- Transparent Construction "See-the-flow." Allows for visual confirmation of material flow.
- **Convoluted Outer Cover –** Provides increased hose flexibility.

รี่สร

Now Phthalate Free!

Nominal Specifications

Series	ID (in.)	ID (mm)	OD (in.)	OD (mm)		rking ıre (psi) 104°F		uum (in. Hg) 104°F	Min. Bending Radius (in. @ 68°F)	Standard Length (ft.)	Weight (Ibs./ft.)
WBS150	1 ¹ / ₂	38.1	1.92	48.8	50	25	28	28	3	100	0.35
WBS200	2	50.8	2.40	61.0	40	20	28	24	4	100	0.56
WBS250	2 ¹ / ₂	63.5	2.99	75.9	40	20	28	24	5	100	0.77
WBS300	3	76.2	3.64	92.5	40	20	28	24	6	100	1.10
WBS400	4	101.6	4.76	121.0	35	20	24	20	10	100/50	1.92

NOTE: Service life may vary depending on operating conditions and type of material being conveyed.

NOTE: The effectiveness of static dissipation is application-dependent, based upon humidity, material conveyed, and length of hose.

NOTE: For details of the following compliances, refer to footnotes listed on page 62.

*Actual service temperature range is application dependent.

BSE/TSE⁽⁰²⁾, FDA⁽⁰³⁾, Phthalate Free⁽¹⁰⁾, RoHS⁽¹¹⁾, USDA⁽¹²⁾

Because we continually examine ways to improve our products, we reserve the right to alter specifications or discontinue products without prior notice. 14 KTFCA0116







Features and Advantages:

- Food Grade Materials Hose complies with applicable FDA⁽⁰³⁾ and 3-A⁽⁰¹⁾ requirements. Hose approved by USDA⁽¹²⁾ for use in meat and poultry plants.
- **Fabric Reinforcement** Designed with high tensile strength, food grade, FDA⁽⁰⁶⁾ polyester yarn jacket to handle both suction, and higher pressure discharge applications.

WSTF[™] Series

Food Grade PVC Fabric Reinforced Suction & Discharge Hose

General Applications:

- Food grade liquids such as potable water, beer, wine and juice
- Food grade material handling standard duty
- Ice transfer
- Suction and discharge
- Water suction heavy duty

Construction: Double-ply PVC tube, polyester fabric reinforcement and rigid PVC helix.

Service Temperature: -4°F (-20°C) to 150°F (+65°C)*

- Transparent Construction "See-the-flow." Allows for visual confirmation of material flow.
- **Easy Slide Helix –** Rigid helix design protects hose tube from cover wear, and allows hose to slide easily over rough surfaces. Easy-to-handle.
- Now Phthalate Free!

Nominal Specifications

	opeemiee										
Series	ID (in.)	ID (mm)	OD (in.)	OD (mm)		rking ure (psi) 104°F		uum (In. Hg) 104°F	Approx. Bending Radius (in. @ 68°F)	Standard Length (ft.)	Weight (Ibs./ft.)
WSTF150	1-1/2	38.1	1.95	49.5	110	70	Full	28	2.5	100	0.42
WSTF200	2	50.8	2.60	66.0	100	65	Full	28	4	100	0.74
WSTF300	3	76.2	3.62	92.0	100	50	Full	28	6	100/20	1.13
WSTF400	4	101.6	4.76	121.0	75	37	Full	28	8	100/20	1.74
WSTF600	6	152.4	7.17	182.1	70	35	28	25	13	100/20	3.88

NOTE: Service life may vary depending on operating conditions and type of material being conveyed.

NOTE: For details of the following compliances, refer to footnotes listed on page 62.

*Actual service temperature range is application dependent.

3A⁽⁰¹⁾, **BSE/TSE**⁽⁰²⁾, **FDA**⁽⁰³⁾, **FDA**⁽⁰⁶⁾, **Phthalate Free**⁽¹⁰⁾, **RoHS**⁽¹¹⁾, **USDA**⁽¹²⁾

Because we continually examine ways to improve our products, we reserve the right to alter specifications or discontinue products without prior notice. KTFCA0116 15





T WATE

MILK[™] Series

Food Grade PVC Liquid Suction Hose

MILK-LT[™] Series

Low Temperature Food Grade PVC Liquid Suction Hose

General Applications:

- Food grade liquids such as potable water, beer, wine and juice
- Ice transfer
- · Milk and dairy product transfer
- Water suction standard duty

Construction: PVC tube with rigid PVC helix.

Service Temperature (MILK): -4°F (-20°C) to 150°F (+65°C)*

Service Temperature (MILK-LT): -40°F (-40°C) to 150°F (+65°C)*

Features and Advantages:

- Precision Controlled ID and OD Dimensions Facilitates insertion of sanitary fittings.
- Food Grade Materials Hose complies with applicable FDA⁽⁰³⁾ and 3-A⁽⁰¹⁾ requirements. Hose approved by USDA⁽¹¹⁾ for use in meat and poultry plants.
- "Cold-Flex" Materials (MILK-LT only) Hose remains flexible in severe sub-zero temperatures.

- MILK

 MILK-LT

 Item temp

 Item temp

 Item temp

 Item temp

 Item temp

 Item temp

 Item temp

 Item temp

 Item temp

 Item temp

 Item temp

 Item temp

 Item temp

 Item temp

 Item temp

 Item temp

 Item temp

 Item temp

 Item temp

 Item temp

 Item temp

 Item temp

 Item temp

 Item temp

 Item temp

 Item temp

 Item temp

 Item temp

 Item temp

 Item temp

 Item temp

 Item temp

 Item temp

 Item temp

 Item temp

 Item temp

 Item temp

 Item temp

 Item temp

 Item temp

 Item temp

 Item temp

 Item t
 - **Transparent Construction –** "See-the-flow." Allows for visual confirmation of material flow.
 - Smooth Outer Cover Provides increased pressure rating and smooth surface for banding.
 - Now Phthalate Free!

Nominal Specifications

Series	ID (in.)	ID (mm)	OD (in.)	OD (mm)		rking ure (psi) 104°F		uum (in. Hg) 104°F	Approx. Bending Radius (in. @ 68°F)	Standard Length (ft.)	Weight (Ibs./ft.)
MILK150	1 ¹ / ₂	38.1	1.79	45.5	75	50	Full	26	4	100	0.45
MILK200	2	50.8	2.33	59.2	75	50	28	25	6	100	0.63
MILK250	2 ¹ / ₂	63.5	2.87	73.0	55	40	28	24	10	100	0.81
MILK300	3	76.2	3.42	86.9	55	40	28	24	11	100	1.18
MILK-LT150	1 ¹ / ₂	38.1	1.79	45.5	75	50	Full	26	4	100	0.45
MILK-LT200	2	50.8	2.33	59.2	75	50	28	25	5	100	0.65
MILK-LT250	2 ¹ / ₂	63.5	2.87	73.0	55	40	28	24	8	100	0.84
MILK-LT300	3	76.2	3.42	86.9	55	40	28	24	11	100	1.20

NOTE: Service life may vary depending on operating conditions and type of material being conveyed.

NOTE: For details of the following compliances, refer to footnotes listed on page 62.

*Actual service temperature range is application dependent.

3A⁽⁰¹⁾, BSE/TSE⁽⁰²⁾, FDA⁽⁰³⁾, Phthalate $Free^{(10)}$, RoHS⁽¹¹⁾, USDA⁽¹²⁾

Because we continually examine ways to improve our products, we reserve the right to alter specifications or discontinue products without prior notice. 16 KTFCA0116







Features and Advantages:

- Food Grade Materials Hose complies with applicable FDA⁽⁰³⁾ and 3-A⁽⁰¹⁾ requirements. Hose approved by USDA⁽¹¹⁾ for use in meat and poultry plants.
- Transparent Construction "See-the-flow." Allows for visual confirmation of material flow.

FT[™] Series

Heavy Duty Food Grade PVC Suction Hose

General Applications:

- Food grade liquids such as potable water, beer, wine and juice
- Food grade material handling standard duty
- Ice transfer
- Milk and dairy product transfer
- Poultry processing
- Water suction heavy duty

Construction: PVC tube with rigid PVC helix. Service Temperature: -4°F (-20°C) to 150°F (+65°C)*

- Smooth Outer Cover Provides increased pressure rating and smooth surface for banding.
- Now Phthalate Free!

Nominal Specification	s
-----------------------	---

Series	ID (in.)	ID (mm)	OD (in.)	OD (mm)		′king ıre (psi) 104°F		uum (in. Hg) 104°F	Approx. Bending Radius (in.@ 68°F)	Standard Length (ft.)	Weight (lbs./ft.)
FT075	3/4	19.0	0.94	24.0	115	75	Full	28	3	100	0.17
FT100	1	25.5	1.28	32.5	100	70	Full	28	3	100	0.24
FT125	1 ¹ / ₄	32.0	1.56	39.6	90	65	Full	28	4	100	0.44
FT150	1 ¹ / ₂	38.1	1.80	46.5	85	60	Full	28	6	100	0.50
FT200	2	50.8	2.36	60.0	85	60	Full	26	8	100	0.71
FT250	2 ¹ / ₂	63.5	2.88	73.2	65	45	Full	26	10	100	0.94
FT300	3	76.2	3.42	86.9	55	40	Full	24	11	100	1.14
FT400	4	101.6	4.51	114.6	50	35	Full	24	18	100/60	1.91
FT500	5	127.0	5.51	140.0	40	25	28	23	28	100/20	2.41
FT600	6	153.4	6.59	167.4	30	20	28	15	48	20	3.28
FT800	8	204.7	8.85	224.7	25	15	28	10	60	20	5.67

NOTE: Service life may vary depending on operating conditions and type of material being conveyed.

NOTE: For details of the following compliances, refer to footnotes listed on page 62.

*Actual service temperature range is application dependent.

3A⁽⁰¹⁾, **BSE/TSE**⁽⁰²⁾, **FDA**⁽⁰³⁾, **PHTHALATE FREE**⁽¹⁰⁾, **RoHS**⁽¹¹⁾, **USDA**⁽¹²⁾ Because we continually examine ways to improve our products, we reserve the right to alter specifications or discontinue products without prior notice.

KTFCA0116





WATER



GTFE[™] Series

Food Grade PVC Ducting/Material Handling Hose with Grounding Wire



General Applications:

- Ducting, ventilation and fume removal
- Food grade blower and ducting systems
- Material handling light duty
- Pharmaceutical product transfer

Construction: PVC tube with rigid PVC helix and grounding wire (GTFE Series).

Service Temperature: -4°F (-20°C) to 150°F (+65°C)*

Features and Advantages:

- Food Grade Materials Hose complies with applicable FDA⁽⁰³⁾ and 3-A⁽⁰¹⁾ requirements. Hose approved by USDA⁽¹¹⁾ (GTF only) for use in meat and poultry plants.
- Grounding Wire (GTFE only) Multi-strand wire helps prevent the build-up of static electricity for added safety and to help keep material flowing smoothly. It's embedded within the rigid helix to prevent contamination of transferred materials.



- **Transparent Construction** "See-the-flow." Allows for visual confirmation of material flow.
- Easy Slide Helix Exposed rigid helix design protects hose tube from cover wear, and allows hose to slide easily over rough surfaces. Easy-to-handle.
- Now Phthalate Free!

Nominal S	pecifica	ations									
Series	ID (in.)	ID (mm)	OD (in.)	OD (mm)	Pres	rking ssure osi) 104°F		cuum (in. Hg) 104°F	Approx. Bending Radius (in. @ 68°F)	Standard Length (ft.)	Weight (Ibs./ft.)
GTF/GTFE150	1 ¹ / ₂	38.1	1.82	46.2	20	7	22	14	1	100	0.23
GTF/GTFE200	2	50.8	2.39	60.8	15	6	21	12	2	100	0.30
GTF/GTFE250	2 ¹ / ₂	63.5	2.89	73.4	10	5	19	10	2	100	0.39
GTF/GTFE300	3	76.2	3.46	87.9	10	5	18	10	3	100/50	0.50
GTF/GTFE400	4	101.6	4.50	114.3	8	4	13	7	3	100/50	0.77
GTF/GTFE600	6	152.4	6.54	166.1	6	3	7	5	6	50	1.08
GTF/GTFE800	8	203.2	8.59	218.2	4	2	5	3	8	50	1.74

NOTE: Service life may vary depending on operating conditions and type of material being conveyed. Not for liquid handling use.

NOTE: For details of the following compliances, refer to footnotes listed on page 62.

*Actual service temperature range is application dependent.

CAUTION: This product is designed to dissipate static electricity when the embedded grounding wire is physically extracted and securely connected to ground, through the fitting or by other means.

3A⁽⁰¹⁾, BSE/TSE⁽⁰²⁾, FDA⁽⁰³⁾, Phthalate Free⁽¹⁰⁾, RoHS⁽¹¹⁾, USDA⁽¹²⁾

Because we continually examine ways to improve our products, we reserve the right to alter specifications or discontinue products without prior notice. 18 KTFCA0116





EASY SLIDE

FOOD

UVF[™] Series

Food Grade Polyurethane Ducting/ Material Handling Hose

General Applications:

- Ducting, ventilation and fume removal
- Dust collection

TRANSPARENT

OIL RESISTANT

- Food grade blower and ducting systems
- Food grade material handling standard duty
- Pharmaceutical product transfer

Construction: Polyurethane tube with rigid PVC helix.

Service Temperature: -40°F (-40°C) to 150°F (+65°C)*

Features and Advantages:

ABRASION

"COLD-FLEX" MATERIALS

- Durable Lightweight Polyurethane Tube Designed for dry applications where abrasion is a factor. Provides longer hose life and lower operating costs versus rubber or PVC hoses.
- Food Grade Materials Hose complies with applicable FDA⁽⁰⁴⁾ requirements. Hose approved by USDA⁽¹²⁾ for use in meat and poultry plants.
- Transparent Construction "See-the-flow". Allows for visual confirmation of material flow.
- "Cold-Flex" Materials Hose remains flexible in sub-zero temperatures.
- Easy Slide Helix Exposed rigid helix design protects hose tube from cover wear, and allows hose to slide easily over rough surfaces. Easy-to-handle.
- Oil Resistant Polyurethane Hose Resists most animal and petroleum based oils.
- Now Phthalate Free!

Nominal S	Specifica	ntions									
Series	ID (in.)	ID (mm)	OD (in.)	OD (mm)		rking ure (psi) 104°F		cuum ı (in. Hg) 104°F	Approx. Bending Radius (in. @ 68°F)	Standard Length (ft.)	Weight (lbs./ft.)
UVF150	1 ¹ / ₂	38.1	1.82	46.2	20	7	22	14	1	50	0.23
UVF200	2	50.8	2.39	60.7	15	6	21	12	1.5	50	0.32
UVF250	2 ¹ / ₂	63.5	2.89	73.4	10	5	19	10	1.5	50	0.39
UVF300	3	76.2	3.46	87.9	10	5	18	10	2.5	50	0.55
UVF400	4	101.6	4.50	114.3	8	4	13	8	3	50	0.77
UVF500	5	127.0	5.50	139.7	7	3	10	7	4	50	0.89
UVF600	6	152.4	6.54	166.1	6	3	7	5	5	50	1.15
UVF800	8	203.2	8.59	218.1	4	2	5	3	7	50	1.75

NOTE: Service life may vary depending on operating conditions and type of material being conveyed.

NOTE: For details of the following compliances, refer to footnotes listed on page 62.

*Actual service temperature range is application dependent.

BSE/TSE⁽⁰²⁾, FDA⁽⁰⁴⁾, Phthalate Free⁽¹⁰⁾, RoHS⁽¹¹⁾, USDA⁽¹²⁾

Because we continually examine ways to improve our products, we reserve the right to alter specifications or discontinue products without prior notice. KTFCA0116 19





Tiger - TR1[™] TR1[™] Series

Heavy Duty SBR Wet or Dry Material Handling Hose

General Applications:

- Fly ash collection
- Grain Handling
- Hydro excavation
- Industrial vacuum equipment
- Material handling heavy duty abrasive
- Milling machine scrap recovery
- Rock, gravel, sand and crushed concrete vacuuming
- Sewer truck boom hose
- Shot blast recovery
- Slurry handling

RnHS⁽¹¹⁾

Construction: SBR rubber tube with rigid PVC helix. Service Temperature: -40°F (-40°C) to 150°F (+65°C)*

Features and Advantages:

- Superior Rubber Compounds Tigerflex[™] uses specially engineered compounds which provide the ideal combination of excellent abrasion resistance, light weight, flexibility, static dissipation and superior long-lasting durability.
- Static Dissipative Tube Specially formulated to help prevent the build-up of static electricity for added safety and to help keep material flowing smoothly.
- <image>
 - "Cold-Flex" Materials Hose remains flexible in sub-zero temperatures.
 - Convoluted Outer Cover Provides increased hose flexibility.

Nominal	Specif	ications									
Series	ID (in.)	ID (mm)	OD (in.)	OD (mm)		king ire (psi) 104°F		uum (in. Hg) 104°F	Approx. Bending Radius (in. @ 68°F)	Standard Length (ft.)	Weight (Ibs/ft.)
TR1-150	1 1/2	38.5	1.94	49.2	35	26	Full	28	1.5	100	0.50
TR1-200	2	50.8	2.38	60.5	32	23	Full	26	1.5	100/50	0.70
TR1-250	2 1/2	63.4	3.05	77.5	30	22	Full	26	2.0	100/50	0.84
TR1-300	3	76.2	3.56	90.5	28	20	Full	26	2.5	100/50	1.00
TR1-400	4	101.6	4.67	118.5	26	18	Full	26	4.5	100/50	1.70
TR1-500	5	126.8	5.73	145.5	21	16	28	24	5.0	100/50	2.38
TR1-600	6	153.4	7.03	178.8	19	13	28	24	9.5	100/50/20	5.13
TR1-800	8	204.8	9.27	255.6	19	13	27	23	14	50/20	7.34

NOTE: Service life may vary depending on operating conditions and type of material being conveyed.

*Actual service temperature range is application dependent.

Available with grounding wire upon request. Minimum order required, contact Kuriyama customer service for details.

Because we continually examine ways to improve our products, we reserve the right to alter specifications or discontinue products without prior notice. 20 KTFCA0716





EASY SLIDE

Tiger[™] "HiTemp" THT[™] Series

Wire Reinforced EPDM Wet or Dry Material Handling Hose

General Applications:

- Agricultural liquid fertilizer
- Fly ash collection
- Hydroexcavation
- Industrial vacuum equipment
- Material chutes
- Material handling heavy duty abrasive
- Milling machine scrap recovery
- Rock, gravel, sand and crushed concrete vacuuming
- Sewer truck boom hose
- Slurry handling

Construction: EPDM tube and polyethylene helix with steel helical wire.

Service Temperature: -40°F (-40°C) to 220°F (+104°C)*

Features and Advantages:

ABRASION

COLD-FLEX

- Wire Reinforced Helix Highly durable steel helical wire provides strength and allows for use at higher temperatures without risk of hose deformation. Wire can be grounded for additional static dissipation.
- **Static Dissipative Tube** Specially formulated to help prevent the build-up of static electricity for added safety and to help keep material flowing smoothly.
- "Cold-Flex" Materials Hose remains flexible in sub-zero temperatures.
- **Convoluted Cover Design –** Provides increased hose flexibility.

Nomina	l Spec	cificati	ons								
Series	ID (in.)	ID (mm)	OD (in.)	OD (mm)		king re (psi)		uum (in. Hg)	Min. Bending Radius	Standard Lengths	Weight (Ibs./ft.)
	()	(1111)	()	(11111)	68°F	104°F	68°F	104°F	(in. @ 68°F)	(ft.)	(103./11.)
THT400	4	101.6	4.63	117.6	29	21	Full	26	5.5	100/20	1.90
THT600	6	152.4	6.87	178.4	19	14	27	24	10.0	100/50/20	3.65
THT800	8	204.8	9.06	229.8	14	10	27	24	15.0	50/20	5.94

NOTE: Service life may vary depending on operating conditions and type of material being conveyed.

*Actual service temperature range is application dependent.

CAUTION: This product is designed to dissipate static electricity when the embedded grounding wire is physically extracted and securely connected to ground, through the fitting or by other means.

RoHS⁽¹¹⁾

Because we continually examine ways to improve our products, we reserve the right to alter specifications or discontinue products without prior notice. KTFCA0617 21









Amphibian[™] AMPH[™] Series Heavy Duty Polyurethane Lined Wet or Dry Material Handling Hose

General Applications:

- Agricultural dry fertilizers
- Air seeder lines
- Fly ash collection
- Hydro excavation
- Industrial vacuum equipment
- Material handling heavy duty abrasive
- Milling machine scrap recovery
- Rock, gravel, sand and crushed concrete vacuuming
- Sewer truck boom hose
- Shot blast recovery
- Slurry handling

Construction: PVC cover with polyurethane liner and rigid PVC helix.

Service Temperature: -40°F (-40°C) to 150°F (+65°C)*

Features and Advantages:

- Thick Amphibian[™] Abrasion Resistant Polyurethane Liner – Designed for wet or dry applications where severe abrasion is a factor. Provides longer hose life and lower operating costs versus rubber or PVC hoses.
- Static Dissipative Cover Specially formulated to help prevent the build-up of static electricity for added safety and to help keep material flowing smoothly.

Triple Resistant Liner:Abrasion Resistant!

- Water Resistant!
 - Oil Resistant!
- "Cold-Flex" Materials Hose remains flexible in sub-zero temperatures.
- Convoluted Cover Design Provides increased hose flexibility.
- Oil Resistant Polyurethane Liner Resists most animal and petroleum based oils.

Series	ID (in.)	ID (mm)	OD (in.)	OD (mm)		rking ure (psi) 104°F		cuum ⊨(in. Hg) 104°F	Approx. Bending Radius (in. @ 68°F)	Standard Length (ft.)	Weight (lbs./ft.)
AMPH400	4	101.6	4.76	120.9	35	18	Full	28	8	100	1.95
AMPH500	5	127.0	5.75	146.0	36	18	28	25	15	100/20	2.42
AMPH600	6	152.4	6.81	173.0	30	15	28	25	18	100/20	3.50
AMPH800	8	203.2	9.18	233.2	30	15	28	25	22	60/21	5.91

NOTE: Service life may vary depending on operating conditions and type of material being conveyed.

NOTE: For details of the following compliances, refer to footnotes listed on page 62.

*Actual service temperature range is application dependent.

RoHS⁽¹¹⁾

Because we continually examine ways to improve our products, we reserve the right to alter specifications or discontinue products without prior notice. 22 KTFCA0116







Ureflex[™] UF2[™] Series Extra Heavy Duty Polyurethane Lined Material Handling Hose

General Applications:

- Fly ash collection
- Industrial vacuum equipment
- Material chutes
- Material handling heavy duty abrasive
- Milling machine scrap recovery
- Rock, gravel, sand and crushed concrete vacuuming
- Shot blast recovery

Construction: PVC cover with polyurethane liner and rigid PVC helix.

Service Temperature: -40°F (-40°C) to 150°F (+65°C)*

Features and Advantages:

- Extra Thick Abrasion Resistant Polyurethane Liner Designed for dry applications where severe abrasion is a factor. Provides for longer hose life and lower operating costs versus rubber or PVC hoses.
- **Static Dissipative Cover** Specially formulated to help prevent the build-up of static electricity for added safety and to help keep material flowing smoothly.
- "Cold-Flex" Materials Hose remains flexible in sub-zero temperatures.
- Convoluted Outer Cover Provides increased hose flexibility.
- **Oil Resistant Polyurethane Liner –** Resists most animal and petroleum based oils.

Nominal Specifications

Series	ID (in.)	ID (mm)	OD (in.)	OD (mm)		rking ıre (psi) 104°F		uum (in. Hg) 104°F	Min. Bending Radius (in. @ 68°F)	Standard Length (ft.)	Weight (Ibs./ft.)
UF2-150	1 ¹ / ₂	38.1	1.88	47.8	50	25	Full	28	3	100	0.46
UF2-200	2	50.8	2.44	62.0	40	20	Full	28	4	100	0.65
UF2-250	2 ¹ / ₂	63.5	3.12	79.2	40	20	Full	28	5	100	0.89
UF2-300	3	76.2	3.70	94.1	40	20	Full	28	6	100/50	1.23
UF2-400	4	101.6	4.80	122.0	35	18	Full	28	10	100/50	2.02
UF2-500	5	127.0	5.81	147.6	35	18	28	25	15	100/50/20	2.50
UF2-600	6	152.4	6.87	174.5	30	15	28	25	18	100/50/20	3.84
UF2-800	8	203.2	9.18	233.2	30	15	28	25	22	50/20	6.52
UF2-1000	10	254.0	11.61	295.0	25	12	26	20	26	20	10.92

NOTE: Service life may vary depending on operating conditions and type of material being conveyed.

NOTE: For details of the following compliances, refer to footnotes listed on page 62.

*Actual service temperature range is application dependent.

RoHS⁽¹¹⁾







Ureflex[™]

UF1[™] Series Heavy Duty Polyurethane Lined Material Handling Hose

General Applications:

- Agricultural dry fertilizers
- Air seeder lines
- Fly ash collection
- Industrial vacuum equipment
- Material chutes
- Material handling heavy duty abrasive
- Milling machine scrap recovery
- Rock, gravel, sand and crushed concrete vacuuming
- Shot blast recovery

Construction: PVC cover with polyurethane liner and rigid PVC helix.

Service Temperature: -40°F (-40°C) to 150°F (+65°C)*

Features and Advantages:

- Thick Abrasion Resistant Polyurethane Liner Designed for dry applications where severe abrasion is a factor. Provides for longer hose life and lower operating costs versus rubber or PVC hoses.
- Static Dissipative Cover Specially formulated to help prevent the build-up of static electricity for added safety and to help keep material flowing smoothly.



- "Cold-Flex" Materials Hose remains flexible in sub-zero temperatures.
- Convoluted Outer Cover Provides increased hose flexibility.
- Oil Resistant Polyurethane Liner Resists most animal and petroleum based oils.

Nominal S	Specifica	tions									
Series	ID (in.)	ID (mm)	OD (in.)	OD (mm)		rking ıre (psi) 104°F		uum (in. Hg) 104°F	Min. Bending Radius (in. @ 68°F)	Standard Length (ft.)	Weight (Ibs./ft.)
UF1-125	1 ¹ / ₄	31.8	1.53	39.0	50	25	Full	28	2	100	0.22
UF1-150	1 ¹ / ₂	38.1	1.85	47.0	50	25	Full	28	2	100/50	0.42
UF1-200	2	50.8	2.40	61.0	40	20	Full	28	3	100/50	0.59
UF1-250	2 ¹ / ₂	63.5	3.07	78.0	40	20	Full	28	3	100/50	0.80
UF1-300	3	76.2	3.64	92.5	40	20	Full	28	4	100/50	1.18
UF1-350	3 ¹ / ₂	88.9	4.21	107.0	35	18	Full	28	5	100/50	1.48
UF1-400	4	101.6	4.76	120.9	35	18	Full	28	6	100/50	1.95
UF1-500	5	127.0	5.75	146.0	35	18	28	25	10	100/50/20	2.42
UF1-600	6	152.4	6.81	173.0	30	15	28	25	12	100/50/20	3.50
UF1-800	8	203.2	9.18	233.2	30	15	28	25	18	50/20	5.91
UF1-1000	10	255.0	11.60	294.5	22	10	24	18	26	20	9.90

NOTE: Service life may vary depending on operating conditions and type of material being conveyed.

NOTE: For details of the following compliances, refer to footnotes listed on page 62.

*Actual service temperature range is application dependent.

RnHS⁽¹¹⁾

Because we continually examine ways to improve our products, we reserve the right to alter specifications or discontinue products without prior notice. KTFCA0116





EASY SLIDE

OIL RESISTANT STATIC DISSIPATIVE

UBK[™] Series Heavy Duty Polyurethane Lined Material Handling Hose

General Applications:

- Agricultural dry fertilizers
- Air seeder lines
- Fly ash collection
- Industrial vacuum equipment
- Material handling heavy duty abrasive
- Milling machine scrap recovery
- Rock, gravel, sand and crushed concrete vacuuming
- Shot blast recovery

Construction: PVC cover with polyurethane liner and rigid PVC helix.

Service Temperature: -40°F (-40°C) to 150°F (+65°C)*

Features and Advantages:

ABRASION "COLD-FLEX" RESISTANT PLUS MATERIALS

- Thick Abrasion Resistant Polyurethane Liner Designed for dry applications where severe abrasion is a factor. Provides for longer hose life and lower operating costs versus rubber or PVC hoses.
- **Static Dissipative Cover** Specially formulated to help prevent the build-up of static electricity for added safety and to help keep material flowing smoothly.
- "Cold-Flex" Materials Hose remains flexible in sub-zero temperatures.
- Easy Slide Helix Rigid helix design protects hose tube from cover wear, and allows hose to slide easily over rough surfaces. Easy-to-handle.
- **Oil Resistant Polyurethane Liner –** Resists most animal and petroleum based oils.

Nominal Specifications													
Series	ID (in.)	ID (mm)	OD (in.)	OD (mm)		rking ıre (psi) 104°F	Ra	ting Hg) 104°F	Min. Bending Radius (in. @ 68°F)	Standard Length (ft.)	Weight (Ibs./ft.)		
UBK200	2	50.8	2.40	61.0	40	15	Full	28	2	100/50	0.59		
UBK250	2 ¹ / ₂	63.5	3.07	78.0	40	15	Full	28	4	100/50	0.79		
UBK300	3	76.2	3.64	92.5	40	15	Full	28	4	100/50	0.83		
UBK400	4	101.6	4.76	120.9	35	13	Full	28	6	100/50	1.37		
UBK500	5	127.0	5.69	144.5	30	10	28	15	10	100/50/20	2.28		
UBK600	6	152.4	6.81	173.0	30	10	28	15	12	100/50/20	3.10		
UBK800	8	203.2	9.02	229.0	30	10	28	15	15	50/20	4.51		

NOTE: Service life may vary depending on operating conditions and type of material being conveyed.

NOTE: For details of the following compliances, refer to footnotes listed on page 62.

*Actual service temperature range is application dependent.

RoHS⁽¹¹⁾







TRANSPARENT

Ureflex[™] UFC[™] Series Heavy Duty Polyurethane Lined Material Handling Hose

General Applications:

- Agricultural dry fertilizer
- Air seeder lines
- Industrial vacuum equipment
- Material handling heavy duty abrasive
- Milling machine scrap recovery
- Plastic processing equipment

Shot blast recovery

Construction: PVC cover with polyurethane liner and rigid PVC helix.

Service Temperature: -40°F (-40°C) to 150°F (+65°C)*

Features and Advantages:

- Thick Abrasion Resistant Polyurethane Liner Designed for dry applications where severe abrasion is a factor. Provides for longer hose life and lower operating costs versus rubber or PVC hoses.
- **Static Dissipative Cover –** Specially formulated to help prevent the build-up of static electricity for added safety and to help keep material flowing smoothly.

- **Transparent Construction** "See-the-flow." Allows for visual confirmation of material flow.
- "Cold-Flex" Materials Hose remains flexible in sub-zero temperatures.
- **Convoluted Outer Cover –** Provides increased hose flexibility.
- Oil Resistant Polyurethane Liner Resists most animal and petroleum based oils.

Nominal Specifications	5
-------------------------------	---

Series	ID (in.)	ID (mm)	OD (in.)	OD (mm)	Pre	rking ssure osi) 104°F		cuum (in. Hg) 104°F	Min.Bending Radius (in. @ 68°F)	Standard Length (ft.)	Weight (lbs./ft.)
UFC150	1 ¹ / ₂	38.1	1.85	47.0	50	25	Full	28	2	100	0.42
UFC200	2	50.8	2.40	61.0	40	20	Full	28	3	100	0.59
UFC250	2 ¹ / ₂	63.5	3.07	78.0	40	20	Full	28	3	100	0.80
UFC300	3	76.2	3.64	92.5	40	20	Full	28	4	100	1.18
UFC400	4	101.6	4.76	120.9	35	18	Full	28	6	100	1.95
UFC57M†	2.24	57.0	2.60	66.0	40	20	Full	28	3	100	0.62

NOTE: Service life may vary depending on operating conditions and type of material being conveyed.

NOTE: For details of the following compliances, refer to footnotes listed on page 62.

*Actual service temperature range is application dependent.

†Non-stock item, minimum order required. Contact Kuriyama customer service for details.

RoHS⁽¹¹⁾

Because we continually examine ways to improve our products, we reserve the right to alter specifications or discontinue products without prior notice. 26 KTFCA0116





EASY SLIDE

OIL RESISTANT STATIC TRANSPARENT DISSIPATIVE CONSTRUCTION

Plas-T-Flo[™] PF[™] Series

Heavy Duty Polyurethane Material Handling Hose With Grounding Wire

General Applications:

- Bulk truck & railcar unloading
- Material handling heavy duty abrasive
- Milling machine scrap recovery
- Plastic processing equipment

Construction: Polyurethane tube with rigid PVC helix and grounding wire.

Service Temperature: -40°F (-40°C) to 150°F (+65°C)*

Features and Advantages:

ABRASION "COLD-FLEX" RESISTANT PLUS MATERIALS

- Extra Thick Single-Ply Abrasion Resistant Polyurethane Tube – Our thickest single-ply polyurethane tube! Designed for dry applications where severe abrasion is a factor. Provides for longer hose life and lower operating costs versus rubber or PVC hoses.
- **Grounding Wire** Multi-strand wire helps prevent the build-up of static electricity for added safety and to help keep material flowing smoothly. It's embedded within the rigid helix to prevent contamination of transferred materials.
- **Transparent Construction –** "See-the-flow." Allows for visual confirmation of material flow.
- "Cold-Flex" Materials Hose remains flexible in sub-zero temperatures.
- Easy Slide Helix Rigid helix design protects hose tube from cover wear, and allows hose to slide easily over rough surfaces. Easy-to-handle.
- **Oil Resistant Polyurethane Tube –** Resists most animal and petroleum based oils.

Nominal Specifications

Series	ID (in.)	ID (mm)	OD (in.)	OD (mm)		rking ure (psi) 104°F		cuum (in. Hg) 104°F	Approx. Bending Radius @ 68°F	Standard Length (ft.)	Weight (lbs./ft.)
PF300	3	76.2	3.39	86.0	35	15	28	25	10	100/20	1.50
PF400	4	101.6	4.84	123.0	30	15	28	25	12	100/50/20	1.96
PF500	5	127.0	5.87	149.0	30	15	25	22	13	100/50/20	2.50
PF600	6	152.4	6.91	175.5	30	15	25	22	16	100/50/20	3.18

NOTE: Service life may vary depending on operating conditions and type of material being conveyed.

NOTE: For details of the following compliances, refer to footnotes listed on page 62.

*Actual service temperature range is application dependent.

CAUTION: This product is designed to dissipate static electricity when the embedded grounding wire is physically extracted and securely connected to ground, through the fitting or by other means.

RoHS⁽¹¹⁾

Because we continually examine ways to improve our products, we reserve the right to alter specifications or discontinue products without prior notice. KTFCA0116



ABRASION "COLD-FLEX" RESISTANT PLUS MATERIALS

EASY SLIDE O

OIL STATIC RESISTANT DISSIPATIVE

TRANSPARENT

Urevac[™] UV3[™] Series Heavy Duty Polyurethane Material Handling Hose With Grounding Wire

General Applications:

- Dust collection
- Material handling heavy duty abrasive
- Milling machine scrap recovery
- Plastic processing equipment
- Trench suction

Construction: Single-ply polyurethane tube with rigid PVC helix and grounding wire.

Service Temperature: -40°F (-40°C) to 150°F (+65°C)*

Features and Advantages:

- Thick Abrasion Resistant Single-Ply Polyurethane Tube Designed for dry applications where severe abrasion is a factor. Provides for longer hose life and lower operating costs versus rubber or PVC hoses.
- **Grounding Wire** Multi-strand wire helps prevent the build-up of static electricity for added safety and to help keep material flowing smoothly. It's embedded within the rigid helix to prevent contamination of transferred materials.

- Made In USA
- **Transparent Construction –** "See-the-flow." Allows for visual confirmation of material flow.
- "Cold-Flex" Materials Hose remains flexible in sub-zero temperatures.
- Easy Slide Helix Rigid helix design protects hose tube from cover wear, and allows hose to slide easily over rough surfaces. Easy-to-handle.
- **Oil Resistant Polyurethane Tube –** Resists most animal and petroleum based oils.

Nominal Specifications

Series	ID (in.)	ID (mm)	OD (in.)	OD (mm)	Pre	rking ssure osi) 104°F	Ra	cuum iting . Hg) 104°F	Approx. Bending Radius @ 68°F	Standard Length (ft.)	Weight (Ibs./ft.)
UV3-300	3	76.2	3.60	91.4	40	20	Full	28	9	100/50	0.91
UV3-400	4	101.6	4.66	118.4	35	17	28	25	12	100/50	1.50
UV3-500	5	127.0	5.50	145.0	35	17	28	25	14	50/20	1.82
UV3-600	6	152.4	6.65	172.0	30	15	25	20	16	50/20	2.24
UV3-800	8	203.5	8.76	223.0	30	15	25	20	18	50/20	3.00

NOTE: Service life may vary depending on operating conditions and type of material being conveyed.

NOTE: For details of the following compliances, refer to footnotes listed on page 62.

*Actual service temperature range is application dependent.

CAUTION: This product is designed to dissipate static electricity when the embedded grounding wire is physically extracted and securely connected to ground, through the fitting or by other means.

RoHS⁽¹¹⁾





STATIC TRANSPARENT DISSIPATIVE CONSTRUCTION

Urevac[™]

UV2[™] Series Standard Duty Polyurethane Lined Material Handling Hose

General Applications:

- Agricultural dry fertilizer
- Air seeder lines
- Dust collection
- Material chutes
- Material handling standard duty
- Wand hose

Construction: PVC cover with polyurethane liner and rigid PVC helix.

Service Temperature: -40°F (-40°C) to 150°F (+65°C)*

Features and Advantages:

ABRASION

"COLD-FLEX" MATERIALS

EASY SLIDE

OIL RESISTANT

- Abrasion Resistant Polyurethane Liner Designed for dry applications where severe abrasion is a factor. Provides for longer hose life and lower operating costs versus rubber or PVC hoses.
- temperatures.
- prevent the build-up of static electricity for added safety and to help keep material flowing smoothly.
- Transparent Construction "See-the-flow." Allows for visual confirmation of material flow.
- Easy Slide Helix Rigid helix design protects hose tube from cover wear, and allows hose to slide easily over rough surfaces. Easy-to-handle.
- Oil Resistant Polyurethane Liner Resists most animal and petroleum based oils.

Nominal S	Nominal Specifications													
Series	ID (in.)	ID (mm)	OD (in.)	OD (mm)		′king ıre (psi) 104°F		uum (in. Hg) 104°F	Approx. Bending Radius @ 68°F	Standard Length (ft.)	Weight (lbs./ft.)			
UV2-150	1 ¹ / ₂	38.1	1.87	47.5	25	10	22	16	1.5	60	0.29			
UV2-200	2	50.8	2.47	62.7	25	10	21	14	2.5	60	0.40			
UV2-250	2 ¹ / ₂	63.5	2.96	75.2	20	8	19	12	3	60	0.53			
UV2-300	3	76.2	3.54	89.8	20	8	18	11	4	60	0.67			
UV2-400	4	101.6	4.57	116.1	15	7	13	9	6	60	1.02			
UV2-500	5	127.0	5.58	141.7	15	7	10	7	8	60	1.22			
UV2-600	6	152.4	6.62	168.1	10	5	7	5	10	60	1.68			
UV2-800	8	203.2	8.67	220.2	10	5	5	3	14	20	2.24			

NOTE: Service life may vary depending on operating conditions and type of material being conveyed.

NOTE: For details of the following compliances, refer to footnotes listed on page 62.

*Actual service temperature range is application dependent.

RnHS⁽¹¹⁾

- "Cold-Flex" Materials Hose remains flexible in sub-zero
- Static Dissipative Cover Specially formulated to help







STATIC TRANSPARENT DISSIPATIVE CONSTRUCTION

UVPE[™] Series

Heavy Duty Polyurethane Material Handling Hose With Grounding Wire

General Applications:

Material handling – heavy duty abrasive
Plastic processing equipment

Construction: Polyurethane tube with rigid polypropylene helix.

Service Temperature: -40°F (-40°C) to 150°F (+65°C)*



Features and Advantages:

- Thick Abrasion Resistant Polyurethane Tube Designed for dry applications where severe abrasion is a factor. Provides for longer hose life and lower operating costs versus rubber or PVC hoses.
- Crush Resistant Construction Hose rebounds to shape without structural damage when crushed; material keeps flowing.
- **Grounding Wire** Multi-strand wire helps prevent the build-up of static electricity for added safety and to help keep material flowing smoothly.
- "Cold-Flex" Materials Hose remains flexible in sub-zero temperatures.
- **Convoluted Outer Cover –** Provides increased hose flexibility.
- **Transparent Construction –** "See-the-flow." Allows for visual confirmation of material flow.
- **Oil Resistant Polyurethane Tube –** Resists most animal and petroleum based oils.

Nominal Specifications

Series	ID (in.)	ID (mm)	OD (in.)	OD (mm)		rking ure (psi) 104°F		cuum J (in. Hg) 104°F	Approx. Bending Radius (in. @ 68°F)	Standard Length (ft.)	Weight (lbs./ft.)
UVPE150	1 ¹ / ₂	38.1	1.87	47.5	20	7	22	14	3	100	0.39
UVPE200	2	50.8	2.44	62.0	15	6	21	12	4	100	0.48
UVPE250	2 ¹ / ₂	63.5	2.99	75.9	10	5	19	10	5	100	0.55
UVPE300	3	76.2	3.64	92.5	10	5	18	10	6	100	0.68

NOTE: Service life may vary depending on operating conditions and type of material being conveyed.

NOTE: For details of the following compliances, refer to footnotes listed on page 62.

*Actual service temperature range is application dependent.

CAUTION: This product is designed to dissipate static electricity when the embedded grounding wire is physically extracted and securely connected to ground, through the fitting or by other means.

RoHS⁽¹¹⁾

Because we continually examine ways to improve our products, we reserve the right to alter specifications or discontinue products without prior notice. 30 KTFCA0116







"Ground Cover" GC[™]/GC-C[™] Series Heavy Duty Polyurethane Lined

Material Handling Hose

General Applications:

- Material handling heavy duty abrasive
- Mulch, bark, wood chips and other surfacing material delivery
- · Soil, seed and compost delivery

Construction: PVC cover with Polyurethane liner and rigid PVC helix.

Service Temperature: -40°F (-40°C) to 150°F (+65°C)*

Features and Advantages:

- Abrasion Resistant Polyurethane Liner Designed for dry applications where severe abrasion is a factor. Provides longer hose life and lower operating costs versus rubber or PVC hoses.
- "Cold-Flex" Materials Hose remains flexible in sub-zero temperatures.
- Transparent Construction (GC-C only) "See-the-flow." Allows for visual confirmation of material flow.
- Convoluted Outer Cover Provides increased hose flexibility. Allows for easier unwinding and winding on hose reels.
- **Oil Resistant Polyurethane Liner –** Resists most animal and petroleum based oils.

Nominal Specifications

Series	ID (in.)	ID (mm)	OD (in.)	OD (mm)		rking ure (psi) 104°F		cuum (in. Hg) 104°F	Min. Bending Radius (in. @ 68°F)	Standard Length (ft.)	Weight (Ibs./ft.)
GC/GC-C400	4	101.6	4.59	116.6	30	15	28	25	6	100	1.00
GC/GC-C500	5	127.0	5.57	141.5	30	15	25	20	10	100	1.80

NOTE: Service life may vary depending on operating conditions and type of material being conveyed.

NOTE: For details of the following compliances mentioned above, refer to footnotes listed on page 62.

*Actual service temperature range is application dependent.

RoHS⁽¹¹⁾







"Mulch Hose"

MULCH[™] Series

Heavy Duty PVC Material Handling Hose

MULCH-LT[™] Series Heavy Duty PVC Low Temperature Material Handling Hose

General Applications:

- Material handling standard duty
- Mulch, bark, wood chips and other surfacing material delivery
- Soil, seed and compost delivery

Construction: PVC tube and rigid PVC helix.

Service Temperature (MULCH): -4°F (-20°C) to 150°F (+65°C)*

Service Temperature (MULCH-LT): -40°F (-40°C) to 150°F (+65°C)*

Features and Advantages:

- Abrasion Resistant PVC Tube Formulated from highly durable PVC compounds for increased abrasion and tear resistance versus standard PVC hoses.
- "Cold-Flex" Materials (MULCH-LT only) Hose remains flexible in sub-zero temperatures.

- **Transparent Construction –** "See-the-flow." Allows for visual confirmation of material flow.
- Convoluted Outer Cover Provides increased hose flexibility.

Nominal Specifications

Series	ID (in.)	ID (mm)	OD (in.)	OD (mm)		rking µre (psi) 104°F		uum (in. Hg) 104°F	Approx. Bending Radius (in. @ 68°F)	Standard Length (ft.)	Weight (Ibs./ft.)
MULCH400	4	101.6	4.57	116.0	35	15	Full	28	8	100	1.35
MULCH500	5	127.0	5.61	142.6	30	12	24	22	14	100	1.75
MULCH600	6	153.4	6.79	172.4	25	10	24	22	16	100	2.42
MULCH-LT400	4	101.6	4.57	116.0	35	15	Full	28	8	100	1.35

NOTE: Service life may vary depending on operating conditions and type of material being conveyed.

NOTE: For details of the following compliances, refer to footnotes listed on page 62.

*Actual service temperature range is application dependent.

RoHS⁽¹¹⁾

Because we continually examine ways to improve our products, we reserve the right to alter specifications or discontinue products without prior notice. 32 KTFCA0116







"Bark Hose" BARK[™] Series Standard Duty PVC Material Handling Hose

General Applications:

- Lawn and leaf collection
- Material handling standard duty
- Mulch, bark, wood chips and other surfacing material delivery
- Soil, seed and compost delivery

Construction: PVC tube with rigid PVC helix. **Service Temperature:** -4°F (-20°C) to 150°F (+65°C)*

Features and Advantages:

- Abrasion Resistant PVC Tube Formulated from highly durable PVC compounds for increased abrasion and tear resistance versus standard PVC hoses.
- **Convoluted Outer Cover** Provides increased hose flexibility. Allows for easier unwinding and winding on hose reels.
- Easy Slide Helix Rigid helix design protects hose tube from cover wear, and allows hose to slide easily over rough surfaces. Easy-to-handle.
- **Transparent Construction –** "See-the-flow." Allows for visual confirmation of material flow.

Nominal Specifications

Series	ID (in.	ID) (mm)	OD (in.)	OD (mm)	Р	Working Pressure (psi) 68°F 104°F		acuum ng (in. Hg) 104°F	Approx. Bending Radius (in. @ 68°F)	Standard Length (ft.)	Weight (Ibs./ft.)
BARK400	4	101.6	4.45	113	18	11	15	10	10	100	0.95
BARK500	5	127.0	5.47	139	17	10	14	8	11	100	1.29

NOTE: Service life may vary depending on operating conditions and type of material being conveyed.

NOTE: For details of the following compliances, refer to footnotes listed on page 62.

*Actual service temperature range is application dependent.

RoHS⁽¹¹⁾





TRANSPARENT

KTFCA0116

Lawn King[™] **LK[™] Series LKC[™] Series PVC Ducting/Material Handling Hose**

General Applications:

- Dust collection
- Lawn and leaf collection
- Material handling light duty

Construction: PVC tube with rigid PVC helix.

Service Temperature: -20°F (-29°C) to 150°F (+65°C)*



Features and Advantages:

- "Cold-Flex" Materials Hose remains flexible in sub-zero temperatures.
- Transparent Construction (LKC series only) "See-theflow." Allows for visual confirmation of material flow.
- Easy Slide Helix Rigid helix design protects hose tube from cover wear, and allows hose to slide easily over rough surfaces. Easy-to-handle.

Nominal Specifications

Series	ID (in.)	ID (mm)	OD (in.)	OD (mm)		rking ure (psi) 104°F		cuum ⊨(in. Hg) 104°F	Approx. Bending Radius (in. @ 68°F)	Standard Length (ft.)	Weight (lbs./ft.)	
LK/LKC400	4	101.6	4.57	114.8	8	4	13	7	3	100/50	0.85	
LKC500	5	128.0	5.55	141.0	7	3	10	6	5	100	0.93	
LK/LKC600	6	152.4	6.63	168.3	6	3	7	5	6	100/50	1.34	
LK/LKC700	7	177.8	7.56	192.0	4	2	6	4	7	50	1.53	
LK/LKC800	8	203.2	8.63	219.3	4	2	5	3	8	50	2.00	

NOTE: Service life may vary depending on operating conditions and type of material being conveyed. Not for liquid handling use.

NOTE: For details of the following compliances, refer to footnotes listed on page 62.

*Actual service temperature range is application dependent.

RnHS⁽¹¹⁾ Because we continually examine ways to improve our products, we reserve the right to alter specifications or discontinue products without prior notice. 34





EASY SLIDE

OIL RESISTANT

UVE (with embedded grounding wire)



TRANSPARENT

Features and Advantages:

ABRASION

"COLD-FLEX" MATERIALS

- **Durable Lightweight Polyurethane Tube** Designed for dry applications where abrasion is a factor. Provides longer hose life and lower operating costs versus rubber or PVC hoses.
- **Transparent Construction –** "See-the-flow." Allows for visual confirmation of material flow.
- Easy Slide Helix Rigid helix design protects hose tube from cover wear, and allows hose to slide easily over rough surfaces. Easy-to-handle.

Urevac™

UV1[™] Series

Polyurethane Ducting/ Material Handling Hose UVE[™] Series

Polyurethane Ducting/ Material Handling Hose With Grounding Wire

General Applications:

- Concrete resurfacing dust collection
- Ducting, ventilation and fume removal
- Dust collection
- Insulation blowing
- Material chutes
- Material handling standard duty

Construction: Polyurethane tube with rigid PVC helix. **Service Temperature:** -40°F (-40°C) to 150°F (+65°C)*

- "Cold-Flex" Materials Hose remains flexible in sub-zero temperatures.
- Oil Resistant Polyurethane Tube Resists most animal and petroleum based oils.
- **Grounding Wire (UVE only)** Multi-strand wire helps prevent the build-up of static electricity for added safety and to help keep material flowing smoothly. It's embedded within the rigid helix to prevent contamination of transferred materials.

Series	ID (in.)	ID (mm)	OD (in.)	OD (mm)	Working Pressure (psi) 68°F 104°F		Vacuum Rating (in. Hg) 68°F 104°F		Approx. Bending Radius (in. @ 68°F)	Standard Length (ft.)	Weight (lbs./ft.)	
UV1-150	1 ¹ / ₂	38.1	1.82	46.2	20	7	22	14	0.75	50	0.23	
UV1/UVE-200	2	50.8	2.39	60.7	15	6	21	12	1.5	50	0.32	
UV1-250	2 ¹ / ₂	63.5	2.89	73.4	10	5	19	10	1.5	50	0.39	
UV1/UVE-300	3	76.2	3.46	87.9	10	5	18	10	2.5	50	0.55	
UV1/UVE-400	4	101.6	4.50	114.3	8	4	13	8	3	50	0.77	
UV1-500	5	127.0	5.50	139.7	7	3	10	7	4	50	0.89	
UV1/UVE-600	6	152.4	6.54	166.1	6	3	7	5	5	50	1.15	
UV1-800	8	203.2	8.59	218.2	4	2	5	3	7	50	1.75	

Nominal Specifications

NOTE: Service life may vary depending on operating conditions and type of material being conveyed.

NOTE: For details of the following compliances, refer to footnotes listed on page 62.

*Actual service temperature range is application dependent.

CAUTION: This product is designed to dissipate static electricity when the embedded grounding wire is physically extracted and securely connected to ground, through the fitting or by other means.

KoHS⁽¹¹⁾





GT[™] Series GTG[™] Series PVC Ducting/Material Handling Hose

General Applications:

- Cable protection
- Drain lines
- Ducting, ventilation and fume removal
- Dust collection
- Material handling light duty

Construction: PVC tube with rigid PVC helix.

Service Temperature: -4°F (-20°C) to 150°F (+65°C)*



Features and Advantages:

- Transparent Construction (GT series only) "See-theflow." Allows for visual confirmation of material flow.
- Easy Slide Helix Rigid helix design protects hose tube from cover wear, and allows hose to slide easily over rough surfaces. Easy-to-handle.
- Anti-Microbial Tube (GTG series only) Inhibits growth of bacteria, fungi, mold and yeast.

Nominal Specifications													
Series	ID (in.)	ID (mm)	OD (in.)	OD (mm)		rking ure (psi) 104°F		cuum ⊨(in. Hg) 104°F	Approx. Bending Radius (in. @ 68°F)	Standard Length (ft.)	Weight (Ibs./ft.)		
GT/GTG150	1 ¹ / ₂	38.1	1.82	46.2	20	7	22	14	1	100/50	0.23		
GT/GTG200	2	50.8	2.39	60.8	15	6	21	12	2	100/50	0.30		
GT/GTG250	2 ¹ / ₂	63.5	2.89	73.4	10	5	19	10	2	100/50	0.39		
GT/GTG300	3	76.2	3.46	87.9	10	5	18	10	3	100/50	0.50		
GT350	3 ¹ / ₂	88.9	4.02	102.0	9	4	15	8	3	100/50	0.68		
GT/GTG400	4	101.6	4.50	114.3	8	4	13	7	3	100/50	0.77		
GT500	5	127.0	5.50	139.7	7	3	10	6	5	100/50	0.91		
GT600	6	152.4	6.54	166.1	6	3	7	5	6	100/50	1.08		
GT800	8	203.2	8.59	218.2	4	2	5	3	8	50	1.74		
GT1000	10	254.0	11.68	296.6	2	—	2	_	10	50	2.70		

NOTE: Service life may vary depending on operating conditions and type of material being conveyed.

NOTE: For details of the following compliances, refer to footnotes listed on page 62.

*Actual service temperature range is application dependent.

RoHS⁽¹¹⁾

Because we continually examine ways to improve our products, we reserve the right to alter specifications or discontinue products without prior notice. 36 KTFCA0116





"Cover Guard" **CG[™]/CG-SL[™] Series PVC Ducting and Cover Protection Hose**

General Applications:

- Cable and hose bundle protection (MSHA)
- Dust collection
- Ducting, ventilation and fume removal
- Mine supply line cover protection

Construction: PVC tube with rigid PVC helix. Service Temperature: -4°F (-20°C) to 150°F (+65°C)*

Features and Advantages:

EASY SLIDE

- MSHA⁽⁰⁹⁾ Approved Meets U.S. Dept. of Labor Administration requirements for flame-resistance for use in mines for protection of hose bundles.
- Transparent Construction "See-the-flow." Allows for visual confiurmation of material flow.
- Easy Slide Helix Rigid helix design protects hose tube from cover wear, and allows hose to slide easily over rough surfaces. Easy-to-handle.
- CG-SL Series pre-slit for easy insertion of hose bundles.

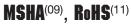
Nominal Specifications

Series	ID (in.)	ID (mm)	OD (in.)	OD (mm)		orking ure (psi) 104°F		uum (in. Hg) 104°F	Approx. Bending Radius (in. @ 68°F)	Standard Length (ft.)	Weight (lbs./ft.)
CG-SL100	1	25.4	1.28	31.9	n/a	n/a	n/a	n/a	.5	100	0.14
CG-SL125	1 ¹ /4	31.8	1.51	38.4	n/a	n/a	n/a	n/a	.75	100	0.18
CG-SL150	1 ¹ / ₂	38.1	1.76	45.1	n/a	n/a	n/a	n/a	1	100	0.21
CG/CG-SL200	2	50.8	2.30	58.4	12	6	10	5	2	100	0.28
CG238	2 ³ / ₈	60.3	2.76	70.1	12	6	10	5	2	100	0.38
CG/CG-SL250	2 ¹ / ₂	63.5	2.81	71.3	10	5	8	4	2	100	0.39
CG/CG-SL300	3	76.2	3.35	85.0	8	4	7	3	3	100	0.45
CG/CG-SL350	3 ¹ / ₂	88.9	3.83	97.4	8	4	7	3	3	100	0.51
CG/CG-SL400	4	102.4	4.39	111.4	6	3	6	3	3	100	0.64

NOTE: Service life may vary depending on operating conditions and type of material being conveyed.

NOTE: For details of the following compliances, refer to footnotes listed on page 62.

*Actual service temperature range is application dependent.







H[™]/J[™]/K[™] Series

Standard Duty PVC Suction Hose

General Applications:

- Agricultural liquid fertilizer
- Air seeder lines
- Drain lines
- Irrigation lines
- Mining applications (MSHA)
- · Pumps, rental and construction dewatering
- Pumps, trash
- Rock dusting
- Water suction standard duty
- Construction: PVC tube with rigid PVC helix.

Service Temperature: -4°F (-20°C) to 150°F (+65°C)*

Features and Advantages:

- Transparent Construction (H & K Series only) "See-theflow." Allows for visual confirmation of material flow.
- **MSHA**⁽⁰⁹⁾ **Approved (J Series only)** Approved by the Mine Safety and Health Administration for flame-resistance for use in underground mines as water transfer hose.



- Smooth Outer Cover (Sizes 3/4" 5") Provides increased pressure rating and smooth surface for banding.
- Convoluted Outer Cover (Sizes 6" & 8") Provides increased hose flexibility.

Nominal \$	Nominal Specifications														
Series	ID (in.)	ID (mm)	OD (in.)	OD (mm)		rking ure (psi) 104°F		uum (in. Hg) 104°F	Approx. Bending Radius (in. @ 68°F)	Standard Length (ft.)	Weight (lbs./ft.)				
H/J/K075	3/4	19.0	1.01	25.6	110	70	28	26	3	100	0.19				
H/J/K100	1	25.4	1.26	32.0	85	60	28	26	3	100	0.26				
H/J/K125	1 ¹ / ₄	31.7	1.56	39.6	85	60	28	24	4	100	0.35				
H/J/K150	1 ¹ / ₂	38.1	1.83	46.5	70	50	28	24	5	100	0.48				
H/J/K200	2	50.8	2.32	59.0	65	45	28	24	7	100	0.66				
H/J/K250	2 ¹ / ₂	63.5	2.87	73.0	65	45	28	24	8	100	0.87				
H/J/K300	3	76.2	3.43	87.0	60	40	28	22	10	100	1.24				
H/J/K400	4	101.6	4.50	114.7	50	35	28	22	15	100	1.85				
H500	5	127.0	5.58	141.3	45	30	28	24	22	100/20	2.42				
H/J/K600	6	152.4	6.75	171.4	40	25	28	20	30	100/20	3.39				
H/J/K800	8	203.2	8.86	225.0	30	20	26	20	35	20	5.63				

NOTE: For details of the following compliances, refer to footnotes listed on page 62.

*Actual service temperature range is application dependent.

MSHA⁽⁰⁹⁾, RoHS⁽¹¹⁾ Because we continually examine ways to improve our products, we reserve the right to alter specifications or discontinue products without prior notice.







Tiger Suction[™] F[™]/G[™]/S[™] Series Heavy Duty PVC

Suction Hose

General Applications:

- Irrigation lines
- Pumps, rental and construction dewatering
- Pumps, trash
- Water suction heavy duty

Construction: PVC tube with rigid PVC helix. **Service Temperature:** -4°F (-20°C) to 150°F (+65°C)*

Features and Advantages:

- Transparent Construction (F Series only) "See-the-flow." Allows for visual confirmation of material flow.
- "Safety Orange" Color (G Series Only) For high visibility on job site. Reduces risk of running or tripping over hose.
- Smooth Outer Cover (Sizes 3/4" 5") Provides increased pressure rating and smooth surface for banding.
- Convoluted Outer Cover (Sizes 6" & 8") Provides increased hose flexibility.

Nominal Specifications

Series	ID (in.)	ID (mm)	OD (in.)	OD (mm)		rking ıre (psi) 104°F		cuum (in. Hg) 104°F	Approx. Bending Radius (in. @ 68°F)	Standard Length (ft.)	Weight (lbs./ft.)
F/G/S075	3/4	19.0	1.01	25.6	115	75	Full	28	3	100	0.21
F/G/S100	1	25.4	1.26	32.0	100	65	Full	28	3	100	0.27
F/G/S125	1 ¹ / ₄	31.7	1.56	39.6	100	65	Full	26	4	100	0.36
F/G/S150	1 ¹ / ₂	38.1	1.83	46.5	100	65	Full	26	5	100	0.48
F/G/S200	2	50.8	2.38	60.4	100	65	Full	26	7	100	0.71
F/G250	2 ¹ / ₂	63.5	2.89	73.4	70	48	Full	26	8	100	0.96
F/G/S300	3	76.2	3.44	87.4	70	45	Full	26	10	100	1.25
F/G/S400	4	101.6	4.57	116.1	60	40	Full	26	15	100	1.95
F500	5	127.0	5.59	141.9	45	30	28	24	22	100/20	2.45
F/G600	6	152.4	6.77	172.0	40	25	28	22	25	100/20	3.76
F/G800	8	203.2	8.90	226.1	30	20	28	18	30	20	6.00

NOTE: Service life may vary depending on operating conditions and type of material being conveyed.

NOTE: For details of the following compliances, refer to footnotes listed on page 62.

*Actual service temperature range is application dependent.

RoHS⁽¹¹⁾





"Blue Water" BW[™] Series Low Temperature PVC Suction Hose

General Applications:

- Extreme cold conditions
- Pumps, rental and construction dewatering
- Pumps, trash
- Water suction standard duty

Construction: PVC tube with rigid PVC helix.

Service Temperature: -40°F (-40°C) to 150°F (+65°C)*



Features and Advantages:

- "Cold-Flex" Materials Hose remains flexible in sub-zero temperatures. Beware of imitations! Blue Water™ truly remains flexible in extreme cold.
- **Transparent Construction –** "See-the-flow." Allows for visual confirmation of material flow.
- Smooth Outer Cover (Sizes 1" 4") Provides increased pressure rating and smooth surface for banding.
- Convoluted Outer Cover (Sizes 5" & 6") Provides increased hose flexibility.

Nominal S	Specifica	ations									
Series	ID (in.)	ID (mm)	OD (in.)	OD (mm)		′king ıre (psi) 104°F		uum (in. Hg) 104°F	Approx. Bending Radius (in. @ 68°F)	Standard Length (ft.)	Weight (lbs./ft.)
BW075	³ / ₄	19.1	1.01	25.6	115	75	Full	28	3	100	0.19
BW100	1	25.4	1.26	32.0	90	65	Full	28	3	100	0.22
BW125	1 ¹ / ₄	31.8	1.56	39.6	90	65	Full	26	4	100	0.36
BW150	1 ¹ / ₂	38.1	1.79	45.5	90	65	Full	26	5	100	0.48
BW200	2	50.8	2.35	59.8	90	65	Full	26	7	100	0.62
BW250	2 ¹ / ₂	63.5	2.87	73.0	70	48	Full	26	8	100	0.87
BW300	3	76.2	3.43	87.0	65	45	Full	26	10	100	1.23
BW400	4	101.6	4.49	114.0	55	40	Full	26	15	100	1.83
BW500	5	127.0	5.57	141.5	45	30	28	24	25	100/20	2.42
BW600	6	152.4	6.69	170.0	40	25	28	22	30	100/20	3.36

NOTE: Service life may vary depending on operating conditions and type of material being conveyed.

NOTE: For details of the following compliances, refer to footnotes listed on page 62.

NOTE: Refer to Storage and Handling, and Max Coil Stack Height on page 65.

*Actual service temperature range is application dependent.

RoHS⁽¹¹⁾

Because we continually examine ways to improve our products, we reserve the right to alter specifications or discontinue products without prior notice. 40 KTFCA0116







Cold Flex[™] CF[™] Series Extra Heavy Duty Low Temperature PVC Suction Hose

General Applications:

- Extreme cold conditions
- Irrigation lines
- Material handling standard duty
- Pumps, rental and construction dewatering
- Pumps, trash
- Slurry handling
- Water suction heavy duty

Construction: PVC tube with rigid PVC helix.

Service Temperature: -40°F (-40°C) to 150°F (+65°C)*

Features and Advantages:

- **Superior Vacuum Rating –** Our toughest and most durable liquid suction hose! Extremely thick hose tube and extra large helix provide for a tough, durable hose with all sizes rated to full vacuum (at 68°F).
- Cold Flex[™] Materials Hose remains flexible in severe sub-zero temperatures.
- **Convoluted Outer Cover –** Provides increased hose flexibility.
- **Static Dissipative Tube** Specially formulated to help prevent the build-up of static electricity for added safety and help keep material flowing smoothly.

Nominal S	Specifica	ations									
Series	ID (in.)	ID (mm)	OD (in.)	OD (mm)		rking ure (psi) 104°F		uum (in. Hg) 104°F	Approx. Bending Radius (in. @ 68°F)	Standard Length (ft.)	Weight (Ibs./ft.)
CF150	1 ¹ / ₂	38.1	1.84	46.7	100	65	Full	28	3	100	0.40
CF200	2	50.8	2.41	61.2	100	65	Full	28	4	100	0.75
CF250	2 ¹ / ₂	63.5	2.93	74.5	90	55	Full	28	6	100	0.99
CF300	3	76.2	3.59	91.2	80	50	Full	28	7	100	1.34
CF400	4	101.6	4.67	118.6	65	35	Full	28	11	100	2.15
CF600	6	152.4	6.87	174.4	50	25	Full	28	18	100/50/20	3.76
CF800†	8	204.75	9.13	232.0	35	15	Full	26	24	60/20	6.59

NOTE: Service life may vary depending on operating conditions and type of material being conveyed.

NOTE: For details of the following compliances, refer to footnotes listed on page 60.

*Actual service temperature range is application dependent.

†Non-stock item, minimum order required. Contact Kuriyama customer service for details.

RoHS⁽¹¹⁾





W[™] Series Heavy Duty PVC Liquid Suction Hose

General Applications:

- Extreme cold conditions (Sizes 4" 16")
- Fish suction
- Gold dredging
- Pumps, rental and construction dewatering
- Pumps, trash
- Slurry handling
- Water suction heavy duty

Construction: PVC tube with rigid PVC helix.

Service Temperature:

Sizes 1" - 3": -4°F (-20°C) to 150°F (+65°C)*; Sizes 4" - 16": -40°F (-40°C) to 150°F (+65°C)*

Features and Advantages:

- "Cold-Flex" Materials (Sizes 4" 16") Hose remains flexible in sub-zero temperatures.
- Transparent Construction "See-the-flow." Allows for visual confirmation of material flow.



• Convoluted Outer Cover – Provides increased hose flexibility.

Nominal	Nominal Specifications														
Series	ID (in.)	ID (mm)	OD (in.)	OD (mm)		rking ıre (psi) 104°F		uum (in. Hg) 104°F	Approx. Bending Radius (in. @ 68°F)	Standard Length (ft.)	Weight (lbs./ft.)				
W100	1	25.4	1.30	33.0	55	35	Full	28	1	100	0.21				
W125	1 ¹ / ₄	31.7	1.60	40.6	50	30	Full	28	2	100	0.28				
W150	1 ¹ / ₂	38.1	1.85	47.0	50	30	Full	28	2	100	0.34				
W200	2	50.8	2.40	61.0	50	30	Full	28	3	100	0.52				
W250	2 ¹ / ₂	63.5	2.99	75.9	45	25	Full	28	4	100	0.77				
W300	3	76.2	3.64	92.5	45	25	Full	28	6	100	1.18				
W400	4	101.6	4.76	121.0	35	18	Full	28	8	100	1.92				
W500	5	127.0	5.75	146.0	35	18	28	25	12	100/20	2.42				
W600	6	152.4	7.00	177.8	30	15	28	25	14	100/20	3.76				
W800	8	203.2	9.18	233.2	30	15	28	25	24	40/20	5.99				
W1000	10	254.0	11.56	293.5	25	12	28	25	39	40/20	9.74				
W1200	12	304.8	13.64	346.5	20	10	28	25	59	40/20	12.77				
W1400†	14	357.6	15.59	396.0	18	8	26	23	80	20	13.50				
W1600†	16	408.4	17.72	450.0	12	5	24	20	95	20	16.00				

NOTE: For details of the following compliances, refer to footnotes listed on page 62.

NOTE: Service life may vary depending on operating conditions and type of material being conveyed.

*Actual service temperature range is application dependent.

†Non-stock item, minimum order required. Contact Kuriyama customer service for details.

RoHS⁽¹¹⁾

Because we continually examine ways to improve our products, we reserve the right to alter specifications or discontinue products without prior notice. 42 KTFCA0116







WH[™] Series

Standard Duty PVC Liquid Suction Hose

SH[™] Series Standard Duty Low Temperature PVC Liquid Suction Hose

General Applications:

- Drain lines
- Dust collection
- Gold dredging
- Water suction standard duty
- Construction: PVC tube with rigid PVC helix.

Service Temperature (WH Series): -4°F (-20°C) to 150°F (+65°C)*

Service Temperature (SH Series): -40°F (-40°C) to 150°F (+65°C)*

Features and Advantages:

- "Cold-Flex" Materials (SH Series; Sizes 21/2" 8") Hose remains flexible in sub-zero temperatures.
- **Transparent Construction –** "See-the-flow." Allows for visual conformation of material flow.
- **Convoluted Outer Cover –** Provides increased hose flexibility.

Nominal Specifications

Series	ID (in.)	ID (mm)	OD (in.)	OD (mm)		rking µre (psi) 104°F		uum (in. Hg) 104°F	Approx. Bending Radius (in. @ 68°F)	Standard Length (ft.)	Weight (Ibs./ft.)
WH100	1	25.4	1.22	31.0	45	15	Full	24	1	100	0.15
WH125	1 ¹ /4	31.8	1.54	39.2	40	12	Full	24	1	100	0.20
WH150	1 ¹ / ₂	38.1	1.80	45.7	40	12	Full	24	1.5	100	0.25
WH200	2	50.8	2.32	58.7	35	10	26	20	2.5	100	0.31
SH250	2 ¹ / ₂	63.5	9.97	75.5	30	9	24	18	3	100	0.43
SH300	3	76.2	3.48	88.4	25	7	24	18	4	100	0.64
SH400	4	101.6	5.52	114.8	25	7	18	14	6	100	1.06
SH500	5	127.0	5.57	141.5	20	6	16	12	10	100	1.47
SH600	6	153.4	6.69	169.9	20	6	14	10	12	100	2.27
SH800	8	204.8	8.86	225.0	10	3	12	8	24	60	3.34

NOTE: Service life may vary depending on operating conditions and type of material being conveyed.

NOTE: For details of the following compliances, refer to footnotes listed on page 62.

*Actual service temperature range is application dependent.

RoHS⁽¹¹⁾





WST[™] Series

Heavy Duty PVC Fabric Reinforced Suction & Discharge Hose

General Applications:

- Fish suction
- Irrigation lines
- Pumps, rental and construction dewatering
- Pumps, trash
- Suction and discharge
- Water suction heavy duty

Construction: Double-ply PVC tube, polyester fabric reinforcement and rigid PVC helix.

Service Temperature: -4°F (-20°C) to 150°F (+65°C)*



Features and Advantages:

- Fabric Reinforcement Designed with high tensile strength polyester yarn jacket to handle both suction and higher pressure discharge applications.
- **Transparent Construction** "See-the-flow." Allows for visual confirmation of material flow.
- **Easy Slide Helix** Rigid helix design protects hose tube from cover wear, and allows hose to slide easily over rough surfaces. Easy-to-handle.

Nominal Specifications

Series	ID (in.)	ID (mm)	OD (in.)	OD (mm)		rking ıre (psi) 104°F		uum (in. Hg) 104°F	Approx. Bending Radius (in. @ 68°F)	Standard Length (ft.)	Weight (lbs./ft.)
WST150	1-1/2	38.1	1.95	49.5	110	70	Full	28	2.5	100	0.42
WST200	2	50.8	2.60	66.0	100	65	Full	28	4	100	0.74
WST300	3	76.2	3.62	92.0	100	50	Full	28	6	100/20	1.13
WST400	4	101.6	4.76	121.0	75	37	Full	28	8	100/20	1.74
WST500	5	127.0	5.98	151.9	70	35	28	25	11	100/20	2.95
WST600	6	152.4	7.17	182.1	70	35	28	25	13	100/20	3.88
WST800	8	203.5	9.21	234.0	60	30	26	20	18	25/20	5.57

NOTE: Service life may vary depending on operating conditions and type of material being conveyed.

NOTE: For details of the following compliances, refer to footnotes listed on page 62.

*Actual service temperature range is application dependent.

RoHS⁽¹¹⁾









Heavy Duty PVC Liquid Suction Hose

General Applications:

- Fish suction
- Irrigation lines
- Pumps, rental and construction dewatering
- Pumps, trash
- Rock dusting
- Water suction heavy duty

Construction: PVC tube with rigid PVC helix. **Service Temperature:** -4°F (-40°C) to 150°F (+65°C)*

Features and Advantages:

- **Highly Durable PVC Tube** Formulated from highly durable PVC compound for increased abrasion and tear resistance.
- **Convoluted Outer Cover –** Provides increased hose flexibility.

Nominal S	Nominal Specifications														
Series	ID (in.)	ID (mm)	OD (in.)	OD (mm)		rking ıre (psi) 104°F		uum (in. Hg) 104°F	Approx. Bending Radius (in. @ 68°F)	Standard Length (ft.)	Weight (lbs./ft.)				
WG150	1½	38.1	1.85	47.0	50	25	Full	28	2	100	0.34				
WG200	2	50.8	2.40	61.0	50	25	Full	28	3	100	0.52				
WG300	3	76.2	3.64	92.5	45	25	Full	28	6	100	1.18				
WG400	4	101.6	4.76	120.9	35	18	Full	28	8	100	1.93				

NOTE: Service life may vary depending on operating conditions and type of material being conveyed.

NOTE: For details of the following compliances, refer to footnotes listed on page 62.

*Actual service temperature range is application dependent.

RoHS⁽¹¹⁾

Because we continually examine ways to improve our products, we reserve the right to alter specifications or discontinue products without prior notice. KTFCA0116 45





"Marine Hose" MH[™] Series PVC Suction Hose

General Applications:

- Drain lines
- Marine bilge discharge
- Marine plumbing
- Recreational vehicle (RV) plumbing

Construction: PVC tube with rigid PVC helix.

Service Temperature: -4°F (-20°C) to 150°F (+65°C)*



Features and Advantages:

- Odor-resistant Tube Special additives help eliminate the build-up of unwanted odors.
- **Convoluted Outer Cover –** Provides increased hose flexibility.
- **Easy Installation** Ideal for working in confined areas. Permits installers to make smooth, tight turns. Requires fewer fittings than rigid pipe.



Custom Molded Cuff — $1^{1/2^{"}}$ Molded cuff (shown above) is designed for use with Tigerflex® Series MH150 marine hose.

Nominal S	Specifica	tions									
Series	ID (in.)	ID (mm)	OD (in.)	OD (mm)		ʻking ıre (psi) 104°F		uum (in. Hg) 104°F	Approx. Bending Radius (in. @ 68°F)	Standard Length (ft.)	Approx. Wt. (lbs./ft.)
MH100	1	25.4	1.22	31.0	45	15	Full	24	1	100	0.15
MH125	1 ¹ /4	32.0	1.49	38.0	40	12	Full	24	1.5	100	0.20
MH150	1 ¹ / ₂	38.1	1.77	45.0	40	12	Full	24	2	100	0.25
MH200	2	50.8	2.32	59.0	35	10	26	20	2.5	100	0.31

NOTE: Service life may vary depending on operating conditions and type of material being conveyed.

NOTE: For details of the following compliances, refer to footnotes listed on page 60.

*Actual service temperature range is application dependent.

RoHS⁽¹¹⁾

Because we continually examine ways to improve our products, we reserve the right to alter specifications or discontinue products without prior notice. 46 KTFCA0116







"Spa Hose" FMCR[™] Series PVC Suction Hose

General Applications:

- · Commonly referred to as "flex pipe"
- Drain lines
- Spa, pool and hot tub plumbing

Construction: PVC tube with rigid PVC helix.

Service Temperature: -4°F (-20°C) to 150°F (+65°C)*

Features and Advantages:

- **Precision Controlled OD** Designed to be glued into Schedule 40 PVC fittings.
- **IAPMO**⁽⁰⁷⁾ **Compliant** For use piping spas, hot tubs and swimming pools.
- **Easy Installation** Ideal for working in confined areas. Permits installers to make smooth, tight turns. Requires fewer fittings than rigid pipe when plumbing a normal spa or hot tub application.

Nominal Specifications

Series	IPS Size (in.)	OD (in.)	OD (mm)		rking ıre (psi) 104°F		uum (in. Hg) 104°F	Approx. Bending Radius (in. @ 68°F)	Standard Length (ft.)	Weight (Ibs./ft.)
F16MCR	1/2	0.850	21.50	100	70	28	26	2	100/50	0.14
F20MCR	3/4	1.053	26.75	100	70	28	26	2	100/50	0.21
F27MCR	1	1.320	33.52	100	70	28	24	3	100/50	0.28
F36MCR	1 ¹ / ₄	1.663	42.25	80	55	28	24	4	100/50	0.37
F42MCR	1 ¹ / ₂	1.904	48.35	70	50	28	24	4	100/50	0.44
F52MCR	2	2.381	60.48	70	50	28	24	6	100/50	0.58
F78MCR	3	3.500	89.00	65	40	28	22	8	50	1.20

NOTE: For details of the following compliances, refer to footnotes listed on page 62.

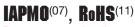
NOTE: Use with recommended primers and PVC cements; consult with glue supplier for recommendations. Coils of Tigerflex[®] Spa Hose should not be stacked more than five coils high. Hose which has been stacked high may be damaged over time.

NOTE: Black color available upon request. Minimum order quantity may apply. Contact Kuriyama customer service for details.

*Actual service temperature range is application dependent.

Product Warning

Like other materials, Spa Hoses can be damaged by rodents or insects, including termites. Our warranty does not cover damages caused by them. Spa Hose should not be used underground in areas infested by termites. This product warning shall be given to every purchaser of Spa Hose. (Rev. 7/98)









Tiger[™] Green TG[™] Series EPDM Suction Hose

General Applications:

- Agriculture liquid fertilizers
- Irrigation lines
- Liquid manure handling
- Marine bilge discharge
- Pumps, rental and construction dewatering
- Pumps, trash
- Septic and wastewater handling
- Used frack solution removal
- Water suction standard duty
- **Construction:** EPDM tube with polyethylene helix.

Service Temperature: -40°F (-40°C) to 160°F (+71°C)*

Features and Advantages:

- Superior Rubber Compounds Tigerflex[™] uses only the best available EPDM compounds, which provide the ideal combination of light-weight, flexibility, durability and chemical resistance.
- Superior Flexibility Our tests show up to 22% more flexible than the competition, especially in sub-zero weather! Tiger™ Green comes off the trucks more flexible and easier to handle than other similar hoses.



- Easy Slide Helix Rigid helix design protects hose tube from cover wear, and allows hose to slide easily over rough surfaces and around corners. Easy-to-handle.
- Convoluted Outer Cover Provides increased hose flexibility.
- "Cold-Flex" Materials Hose remains flexible in sub-zero temperatures.

Series	ID (in.)	ID (mm)	OD (in.)	OD (mm)		rking ure (psi) 104°F		uum (in. Hg) 104°F	Approx. Bending Radius (in. @ 68°F)	Standard Length (ft.)	Weight (Ibs./ft.)
TG100	1	25.4	1.40	35.5	65	45	FULL	28	2	100	0.28
TG125	1 ¹ / ₄	31.8	1.63	41.4	60	40	FULL	28	3	100	0.33
TG150	1 ¹ / ₂	38.1	1.93	49.0	50	35	FULL	28	3	100	0.44
TG200	2	50.8	2.51	63.8	50	35	FULL	28	5	100	0.67
TG250	2 ¹ / ₂	63.5	3.07	78.0	45	30	FULL	28	5.5	100	0.95
TG300	3	76.2	3.60	91.5	45	30	FULL	26	7	100	1.14
TG400	4	101.6	4.70	119.5	40	25	FULL	26	11.5	100	1.84
TG600	6	152.4	6.85	174.0	30	20	28	24	20	100/20	3.07

NOTE: Service life may vary depending on operating conditions and type of material being conveyed.

NOTE: For details of the following compliances, refer to footnotes listed on page 62.

NOTE: Other colors available upon request. Minimum order quantity may apply. Contact Kuriyama Tigerflex department for details.

NOTE: Contact your nearest KOA warehouse for availability of 50 ft. lengths.

*Actual service temperature range is application dependent.

RnHS⁽¹¹⁾

Because we continually examine ways to improve our products, we reserve the right to alter specifications or discontinue products without prior notice. KTFCA0517 48







Features and Advantages:

- Superior Rubber Compounds Tigerflex[™] uses only the best available EPDM compounds, which provide the ideal combination of light-weight, flexibility, durability and chemical resistance.
- **Superior Flexibility** Our tests show up to 22% more flexible than the competition, especially in sub-zero weather! Tiger[™] Green comes off the trucks more flexible and easier to handle than other similar hoses.

Tiger[™] Yellow TY[™] Series EPDM Suction Hose

General Applications:

- Agriculture liquid fertilizers
- Irrigation lines
- Liquid manure handling
- Marine bilge discharge
- Pumps, rental and construction dewatering
- Pumps, trash
- Septic and wastewater handling
- Used frack solution removal
- Water suction standard duty

Construction: EPDM tube with polyethylene helix. **Service Temperature:** -40°F (-40°C) to 160°F (+71°C)*

- **Easy Slide Helix** Rigid helix design protects hose tube from cover wear, and allows hose to slide easily over rough surfaces and around corners. Easy-to-handle.
- **Convoluted Outer Cover –** Provides increased hose flexibility.
- "Cold-Flex" Materials Hose remains flexible in sub-zero temperatures.

Nominal Specifications

Series	ID (in.)	ID (mm)	OD (in.)	OD (mm)	Pres	rking ssure osi) 104°F		uum (in. Hg) 104°F	Approx. Bending Radius (@ 68°F)	Standard Length (ft.)	Weight (lbs./ft.)
TY100	1	25.4	1.40	35.5	65	45	FULL	28	2	100	0.28
TY125	1 ¹ / ₄	31.8	1.63	41.4	60	40	FULL	28	3	100	0.33
TY150	1 ¹ / ₂	38.1	1.93	49.0	50	35	FULL	28	3	100	0.44
TY200	2	50.8	2.51	63.8	50	35	FULL	28	5	100	0.67
TY300	3	76.2	3.60	91.5	45	30	FULL	26	7	100	1.14
TY400	4	101.6	4.70	119.5	40	25	FULL	26	11.5	100	1.84

NOTE: Service life may vary depending on operating conditions and type of material being conveyed.

NOTE: For details of the following compliances, refer to footnotes listed on page 62.

NOTE: Contact your nearest KOA warehouse for availability of 50 ft. lengths.

*Actual service temperature range is application dependent.

RoHS⁽¹¹⁾







Tiger[™] Red TRED[™] Series

Tiger[™] Blue **TBLU[™] Series EPDM Suction Hoses**

General Applications:

- Agriculture liquid fertilizers
- Irrigation lines
- Liquid manure handling
- Marine bilge discharge
- Pumps, rental and construction dewatering
- Pumps, trash
- Septic and wastewater handling
- Used frack solution removal
- Water suction standard duty

Construction: EPDM tube with polyethylene helix.

Service Temperature: -40°F (-40°C) to 160°F (+71°C)*

Features and Benefits:

- Superior Rubber Compounds Tigerflex[™] uses only the best available EPDM compounds, which provide the ideal combination of light-weight, flexibility, durability and chemical resistance.
- Superior Flexibility Our tests show up to 22% more flexible than the competition, especially in sub-zero weather! Tiger[™] Green comes off the trucks more flexible and easier to handle than other similar hoses.



- Easy Slide Helix Rigid helix design protects hose tube from cover wear, and allows hose to slide easily over rough surfaces and around corners. Easy-to-handle.
- Convoluted Outer Cover Provides increased hose flexibility.
- "Cold-Flex" Materials Hose remains flexible in sub-zero temperatures.

Choose from colors red or blue to match company equipment.

Nominal Specifications Approx. Working Vacuum Bending Standard ID ID 0D 0D Pressure (psi) Rating (in. Hg) Radius Length Weight (@ 68°F) Series 68°F 104°F 68°F (in.) (mm) (in.) (mm) 104°F (lbs./ft.) (ft.) TRED/TBLU200 2 50.8 63.8 FULL 28 5 100 0.67 2.51 50 35 TRED/TBLU300 3 76.2 3.60 91.5 45 30 FULL 26 7 100 1.14 TRED/TBLU400 101.6 4.70 119.5 40 FULL 26 11.5 100 1.84 4 25

NOTE: Service life may vary depending on operating conditions and type of material being conveyed.

NOTE: For details of the following compliances, refer to footnotes listed on page 62.

NOTE: Contact your nearest KOA warehouse for availability of 50 ft. lengths.

*Actual service temperature range is application dependent.

RnHS⁽¹¹⁾

Because we continually examine ways to improve our products, we reserve the right to alter specifications or discontinue products without prior notice. 50 KTFCA0517







Tiger[™]– SD TSD[™] Series EPDM Fabric Reinforced Suction & Discharge Hose

General Applications:

- Agriculture liquid fertilizers
- Agri-foam systems
- Liquid manure handling
- · Pumps, rental and construction dewatering
- Pumps, trash
- Septic and wastewater handling
- Suction and discharge
- Water suction heavy duty

Construction: Double-ply EPDM, polyester fabric reinforcement and polyethylene helix.

Service Temperature: -40°F (-40°C) to 160°F (+71°C)*

Features and Advantages:

- Superior Rubber Compounds Tigerflex[™] uses only the best available EPDM compounds, which provide the ideal combination of light-weight, flexibility, durability and chemical resistance.
- **Fabric Reinforcement** Designed with high tensile strength polyester yarn jacket to handle both suction, and higher pressure discharge applications.
- "Cold-Flex" Materials Hose remains flexible in sub-zero temperatures.
- Easy Slide Helix Rigid helix design protects hose tube from cover wear, and allows hose to slide easily over rough surfaces and around corners. Easy-to-handle.
- **Convoluted Outer Cover –** Provides increased hose flexibility.

Nominal Specifications

Series	ID (in.)	ID (mm)	OD (in.)	OD (mm)		rking ıre (psi) 104°F		uum (in Hg) 104°F	Approx. Bending Radius (in. @ 68°F)	Standard Length (ft.)	Weight (Ibs./ft.)
TSD125	1 ¹ / ₄	31.8	1.70	43.2	100	75	FULL	28	3	100	0.41
TSD150	1 ¹ / ₂	38.1	2.00	50.7	100	75	FULL	28	3	100	0.51
TSD200	2	50.8	2.54	64.5	100	75	FULL	28	5	100	0.73
TSD300	3	76.2	3.62	92.0	90	65	FULL	26	8	100	1.18

NOTE: Service life may vary depending on operating conditions and type of material being conveyed.

NOTE: For details of the following compliances, refer to footnotes listed on page 62.

NOTE: Contact your nearest KOA warehouse for availability of 50 ft. lengths.

*Actual service temperature range is application dependent.

RoHS⁽¹¹⁾

Because we continually examine ways to improve our products, we reserve the right to alter specifications or discontinue products without prior notice. KTFCA0517 51



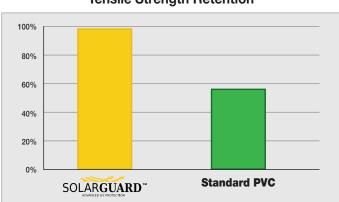
VIEW THE NEW CATALOG kuriyama.com/catalogs/ solarguard/

SOLARGUARD[™]

Liquid Suction and Material Handling Hoses with Advanced UV Protection.

Lasts Longer – Twice the life![†] Maintains Flexibility "Safety Yellow" Color

[†] On average, when exposed to high amounts of UV light.



Tensile Strength Retention

Percentage of tensile strength remaining after 720 hours of accelerated UV light exposure per ASTM G154







WST-SLR[™] Series









WOR[™] Series

Heavy Duty Oil Resistant PVC Suction Hose

General Applications:

- Environmental clean-up
- Oil skimming
- Oil slurries
- Oil suction
- Vapor recovery hydrocarbon emmissions

Construction: Oil resistant PVC tube with rigid PVC helix.

Service Temperature: 5°F (-15°C) to 150°F (+65°C)*

Features and Advantages:

- **Oil Resistant PVC** Made with special oil resistant compounds which exhibit medium resistance to oil and other hydrocarbons.
- **Convoluted Outer Cover –** Provides increased hose flexibility.

Nominal Specifications											
Series	ID (in.)	ID (mm)	OD (in.)	OD (mm)		rking ıre (psi) 104°F		cuum (in. Hg) 104°F	Approx. Bending Radius (in. @ 68°F)	Standard Length (ft.)	Weight (lbs./ft.)
W0R150	1 ¹ / ₂	38.1	1.92	48.8	50	25	28	24	3	100	0.31
W0R200	2	50.8	2.40	61.0	40	20	28	24	4	100	0.50
W0R300	3	76.2	3.64	92.5	40	20	28	24	6	100	1.17
W0R400	4	101.6	4.72	119.9	35	18	28	22	10	100	1.74

NOTE: Service life may vary depending on operating conditions and type of material being conveyed.

NOTE: For details of the following compliances, refer to footnotes listed on page 62.

*Actual service temperature range is application dependent.

RoHS⁽¹¹⁾





ORV[™] Series


Heavy Duty Oil Resistant PVC Suction Hose

General Applications:

- Environmental cleanup
- Oil skimming
- Oil slurries
- Oil suction
- Vapor recovery hydrocarbon emissions

Construction: Oil resistant PVC tube with rigid PVC helix.

Service Temperature: 5°F (-15°C) to 150°F (+65°C)*



Features and Benefits:

- Oil Resistant PVC Tube Made with special oil resistant compounds which exhibit medium resistance to oil and other hydrocarbons.
- **Smooth Outer Cover –** Provides increased pressure rating and smooth surface for banding.

Nominal Specifications											
Series	ID (in.)	ID (mm)	OD (in.)	OD (mm)		rking ure (psi) 104°F		cuum ⊨(in. Hg) 104°F	Approx. Bending Radius (in. @ 68°F)	Standard Length (ft.)	Weight (lbs./ft.)
0RV075	³ / ₄	19.0	1.01	25.6	100	60	28	26	3	100	0.19
0RV100	1	25.4	1.26	32.0	80	50	28	26	3	100	0.24
0RV150	1 ¹ / ₂	38.1	1.76	44.6	60	40	28	24	5	100	0.35
0RV200	2	50.8	2.32	59.0	60	40	28	24	7	100	0.55
0RV300	3	76.2	3.41	86.7	65	40	28	22	10	100	1.09

NOTE: Service life may vary depending on operating conditions and type of material being conveyed.

NOTE: For details of the following compliances, refer to footnotes listed on page 62.

*Actual service temperature range is application dependent.

RoHS⁽¹¹⁾

Because we continually examine ways to improve our products, we reserve the right to alter specifications or discontinue products without prior notice. 54 KTFCA0116









General Applications:

- Material handling heavy duty abrasive
- Material chutes
- Oil suction heavy duty

Construction: Polyurethane tube with rigid PVC helix.

Service Temperature: -40°F (-40°C) to 150°F (+65°C)*

Features and Advantages:

- Oil Resistant Polyurethane Tube Handles most fuels and oils. Excellent resistance to gasoline, diesel, ethanol, blends (up to E30) and biodiesels (up to B100).
- Abrasion Resistant Polyurethane Tube Solid polyurethane tube outlasts other materials when severe abrasion is a factor. Provides for longer hose life and lower operating costs versus rubber or PVC hoses.
- Transparent Construction "See-the-flow." Allows for visual confirmation of material flow.
- "Cold-Flex" Materials Hose remains flexible in sub-zero temperatures.

Nominal Specifications											
Series	ID (in.)	ID (mm)	OD (in.)	OD (mm)		rking ıre (psi) 104°F		cuum I (in. Hg) 104°F	Approx. Bending Radius (in. @ 68°F)	Standard Length (ft.)	Weight (lbs./ft.)
0V100	1	25.4	1.26	32.0	85	60	28	26	3	100	0.23
0V125	1 ¹ / ₄	31.7	1.49	37.8	85	60	28	24	5	100	0.30
OV150	1 ¹ / ₂	38.1	1.76	44.6	70	50	28	24	5	100	0.35
0V200	2	50.8	2.32	59.0	65	45	28	24	7	100	0.55
0V250†	2 ¹ / ₂	63.5	2.87	73.0	65	45	28	24	8	100	0.82
0V300†	3	76.2	3.41	86.7	65	40	28	22	10	100	1.09

NOTE: Service life may vary depending on operating conditions and type of material being conveyed.

NOTE: For details of the following compliances, refer to footnotes listed on page 62.

*Actual service temperature range is application dependent.

†Non-stock item, minimum order requirements may apply. Contact Kuriyama customer service for details.

RnHS⁽¹¹⁾ Because we continually examine ways to improve our products, we reserve the right to alter specifications or discontinue products without prior notice. KTFCA0116

Accessories

Banding Coils Rigid PVC Coils

- For food grade and non-food grade applications.
- Easy assembly.
- Provides smoother surface for banding behind coupling.

BCCF™ Series

- Clear, food grade, rigid PVC coils
- For hoses with a high-profile, counterclockwise helix*

Food Grade, High-Profile, Counterclockwise Coils

Nominal Specifications								
Part No.	Fits Hose (ID)	Color	Weight (Ibs/ea.)					
BCCF1.5	1-1/2"	Clear	0.20					
BCCF2	2"	Clear	0.30					
BCCF3	3"	Clear	0.60					
BCCF4	4"	Clear	0.90					
BCCF5	5"	Clear	1.10					
BCCF6	6"	Clear	1.30					
BCCF8	8"	Clear	1.40					

BCWF™ Series

- White, food grade, rigid PVC coils
- For hoses with a low-profile, counterclockwise helix*

Food Grade, Low-Profile, Counterclockwise Coils

Nominal Specifications								
Part No.	Fits Hose (ID)	Color	Weight (Ibs/ea.)					
BCWF2	2"	White	0.25					
BCWF3	3"	White	0.45					

BCRT™ Series

- Grey non-food grade, rigid PVC coils
- For hoses with a high-profile, clockwise helix*

Non-Food Grade, High-Profile, Clockwise Coils

Nominal Specifications								
Part No.	Fits Hose (ID)	Color	Weight (Ibs/ea.)					
BCRT2	2"	Grey	0.30					
BCRT3	3"	Grey	0.60					
BCRT4	4"	Grey	0.90					

- Packaged singly: One piece to make one complete hose assembly coupled at each end.
- Cut one piece in half into two equal pieces; thread between hose helix.



*Refer to Tigerflex Accessories compatability chart on page 59-61.

Because we continually examine ways to improve our products, we reserve the right to alter specifications or discontinue products without prior notice. 56 KTFCA1011

Accessories

Banding Sleeves Flexible PVC Sleeves



- Helps prevent overbending near the coupling.
- Cut into approximately 12-inch lengths; screw onto hose at each end.

SLV-VLT™ Series

- Clear, food grade, static dissipative PVC
- · For hoses with a high-profile, counterclockwise helix*

Nominal Specifications							
Part No.	Fits Hose (ID)	Color	Weight (Ibs/ea.)				
SLV-VLT4X3	4"	Clear	4.29				

SLV-DRP™ Series

- Green, non-food grade flexible PVC
- For hoses with a high-profile, counterclockwise helix*

Nominal Specifications							
Part No.	Fits Hose (ID)	Color	Weight (Ibs/ea.)				
SLV-DRP3X3	3"	Green	3.06				
SLV-DRP4X3	4"	Green	4.29				

SLV-VAP™ Series

- Yellow, non-food grade flexible PVC
- For hoses with low-profile, counterclockwise helix*

Nominal Specifications								
Part No.	Fits Hose (ID)	Color	Weight (Ibs/ea.)					
SLV-VAP2X3	2"	Yellow	1.80					
SLV-VAP3X3	3"	Yellow	3.09					
SLV-VAP4X3	4"	Yellow	4.20					

Banding coils and sleeves for use with Kuriyama Kuri-Clamp[™] center punch clamps. Refer to Kuriyama-Couplings[™] Catalog.



*Refer to Tigerflex Accessories compatability chart on pages 59-61.

Accessories

TigerClamps[™] Spiral Double Bolt Clamps

- Zinc plated carbon steel.
- Two or more TigerClamps™ are suggested for 3" ID and larger hoses.
- Both hex nuts should be tightened equally to prevent leakage.
- Caution: proper evaluation of holding power for each clamp must be determined for each individual application.

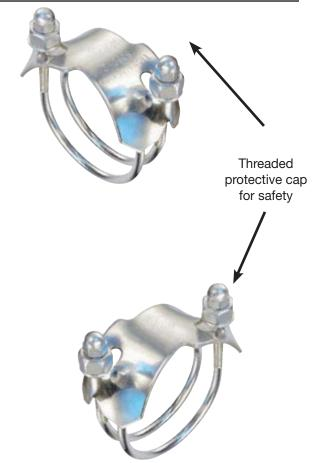
For Counterclockwise Helix Hoses

Designed to fit most Tigerflex Hoses*

Nominal Sp	ecifications	•	
Part No.	Fits Hose (ID)	Weight ea. (lbs.)	Standard Carton Qty.
SDBC-1.5	1-1/2'	0.18	100
SDBC-2	2"	0.36	100
SDBC-2.25	2-1/4"	0.40	100
SDBC-2.5	2-1/2"	0.48	100
SDBC-3	3"	0.66	70
SDBC-3.5	3-1/2"	0.70	70
SDBC-4	4"	1.02	40
SDBC-5	5"	1.76	30
SDBC-6	6"	2.00	20
SDBC-8	8"	2.76	10
SDBC-10	10"	3.46	10
SDBC-12	12"	4.14	10

TigerClamp[™] Stainless Steel Sprial Double Bolt Clamp (For Counterclockwise Spiral) Designed to Fit Tigerflex[™] PVC Suction Hoses

Part Number	Size	Weight Each (lbs.)	Standard Carton
SDBC-SS-1.5	1 1/2"	0.40	100
SDBC-SS-2	2"	0.42	100
SDBC-SS-3	3"	0.88	50
SDBC-SS-4	4"	1.01	40
SDBC-SS-6	6"	2.09	20
SDBC-SS-8	8"	2.97	10



For Clockwise Helix Hoses

Designed to fit Tigerflex TR1 and THT-series hoses*

Nominal Sp	ecifications		
Part No.	Fits Hose (ID)	Weight ea. (Ibs.)	Standard Carton Qty.
SDBCR-2	2"	0.36	100
SDBCR-3	3"	0.66	70
SDBCR-4	4"	1.02	40
SDBCR-5	5"	1.76	30
SDBCR-6	6"	2.00	20
SDBCR-8	8"	2.76	10

*Refer to Tigerflex Accessories compatability chart on pages 59-61.

Because we continually examine ways to improve our products, we reserve the right to alter specifications or discontinue products without prior notice. 58 KTFCA0716

Tigerflex[™] Accessories Compatability Chart

G = Suggested

-- = Not Suggested

		Ba	anding Co	ils	Bai	nding Slee	ves	Cla	amps	Cuff
d	Series	BCCF	BCWF	BCRT	SLV-VLT	SLV-DRP	SLV-VAP	SDBC	SDBC-R	A2150L1
	2001-200		G					G		
	2001-300	G	G					G		
	2001-400	G			G	G		G		
	2001 other sizes	G						G		
	2020-300	G				G		G		
	2020-400	G			G	G		G		
	2020 other sizes	G						G		
	AMPH400	G						G		
	AMPH other sizes	G						G		
	BARK400	G						G		
	BARK500	G						G		
	BW500							G		
	BW600							G		
	BW other sizes									
	CF200									
	CF300									
	CF400									
	CF600							G		
	CF other sizes									
	F600							G		
	F800	G						G		
	F other sizes									
	FT all sizes									
	G600							G		
	G800	G						G		
	G other sizes									
	GC/GC-C400	G						G		
	GC/GC-C500	G						G		
	GC/GC-C600	G						G		
	GT/GTG/GTFE150	G						G		G
	GT/GTG/GTFE200		G				G	G		
	GT/GTG/GTFE300		G				G	G		
	GT/GTG/GTFE400	G					G	G		
	GT/GTG/GTFE other sizes	G						G		
	H600							G		
	H800	G						G		
	H other sizes									
	J600							G		
	J800	G						G		
	J other sizes									
	K600							G		
	K800	G						G		
	K other sizes									
	LK/LKC300	G					G	G		
	LK/LKC400	G						G		
	LK/LKC other sizes	G						G		

NOTE: Banding coils and sleeves must be used in conjunction with a suitable hose clamp. Refer to individual accessory pages in our Kuriyama-Couplings™ Catalog for detailed information on size availability. CAUTION NOTE: This chart is provided only as a guideline for selection of hose accessories. Actual results will vary due to manufacturing tolerances.

Because we continually examine ways to improve our products, we reserve the right to alter specifications or discontinue products without prior notice. KTFCA0113 59

Tigerflex[™] Accessories Compatability Chart

G = Suggested

-- = Not Suggested

	R/	anding Co	ile	Ba	nding Slee	NOS	Cla	Clamps	
Series	BCCF	BCWF	BCRT		SLV-DRP	SLV-VAP	SDBC	SDBC-R	Cuff A2150L1
MH150						3LV-VAP	G		G
MH200		G					G		
MH other sizes MILK			<u> </u>	<u> </u>					
MILK-LT MULCH400									
							G		
MULCH500	G						G		
MULCH600	G						G		
ORV all sizes									
OV all sizes									
PF300	G						G		
PF400	G			G	G		G		
PF other sizes	G						G		
S300							G		
S400							G		
S other sizes									
SH300		G					G		
SH400	G			G	G		G		
SH other sizes	G						G		
TG/TY/TRED/TBLU all sizes									
TR1-200			G					G	
TR1-300			G					G	
TR1-400			G					G	
TR1 other sizes								G	
TSD all sizes									
UBK200		G					G		
UBK300		G					G		
UBK400	G						G		
UBK other sizes	G						G		
UF1-200		G					G		
UF1-300	G						G		
UF1-400	G						G		
UF1 other sizes	G						G		
UF2-200		G					G		
UF2-300	G				G		G		
UF2-400	G			G	G		G		
UF2 other sizes	G						G		
UFC200		G					G		
UFC300		G					G		
UFC400	G						G		
UV1/UVF150	G						G		
UV1/UVF200		G				G	G		
UV1/UVF300		G				G	G		
UV1/UVF400	G					G	G		
UV2-200	G					G	G		
UV2-400	G	G	х	X	Х	G	G	Х	Х

NOTE: Banding coils and sleeves must be used in conjunction with a suitable hose clamp. Refer to the individual accessory pages in our Kuriyama-Couplings™ Catalog for detailed information on size availability. CAUTION NOTE: This chart is provided only as a guideline for selection of hose accessories. Actual results will vary due to manufacturing tolerances.

Because we continually examine ways to improve our products, we reserve the right to alter specifications or discontinue products without prior notice. 60 KTFCA0716

Tigerflex[™] Accessories Compatability Chart

G = Suggested

-- = Not Suggested

	Ba	anding Co	ils	Ba	nding Slee	ves	Cla	amps	Cuff
Series	BCCF	BCWF	BCRT	SLV-VLT	SLV-DRP	SLV-VAP	SDBC	- SDBC-R	A2150L1
UV1/UVF/UVE other sizes	G						G		
UV2-300	G						G		
UV2 other sizes	G						G		
UV3-300	G	G				G	G		
UV3-400	G						G		
UV3 other sizes	G						G		
UVPE all sizes							G		
VOLT200	G					G	G		
VOLT300	G	G				G	G		
VOLT400	G			G	G		G		
VOLT other sizes	G						G		
VLT-SD300	G				G		G		
VLT-SD400	G			G	G		G		
VLT-SD other sizes	G						G		
W200		G					G		
W300		G					G		
	G			G	G		G		
W other sizes	G						G		
		G					G		
WBS300		G					G		
	G						G		
WBS other sizes	G						G		
WE200		G					G		
WE300		G			G		G		
WE400	G						G		
WE other sizes	G						G		
WG200		G					G		
WG300		G					G		
WG400	G			G	G		G		
WG other sizes	G						G		
WH200		G					G		
WOR150	G						G		
WOR200		G				G	G		
WOR300	G	G			G		G		
WOR400	G			G	G		G		
WST/WSTF300	G	G			G		G		
WST/WSTF400	G	G		G	G		G		
WST/WSTF other sizes	G						G		
WT200		G					G		
WT200	G	G					G		
WT400	G			G	G		G		
WT other sizes	G						G		

NOTE: Banding coils and sleeves must be used in conjunction with a suitable hose clamp. Refer to the individual accessory pages in our Kuriyama-Couplings™ Catalog for detailed information on size availability. CAUTION NOTE: This chart is provided only as a guideline for selection of hose accessories. Actual results will vary due to manufacturing tolerances.

Because we continually examine ways to improve our products, we reserve the right to alter specifications or discontinue products without prior notice. KTFCA0716 61

Quality Assurance

ISO 9001:2008 Registration

Tigerflex[™] hoses are manufactured in our own plant with ISO 9001:2008 registered quality management systems.

The ISO 9001 family of standards represents an international consensus on good manufacturing practices with the aim of ensuring that the organization consistently delivers the product or services that meet the customer's quality requirements.

ISO 9001 is a quality assurance model against which a plant's quality system can be independently audited.

Compliance Footnotes for Tigerflex[™] Catalog Products

- (01) 3A Material approved by 3-A Sanitary Standards, Inc. for multi-use plastic materials, number: 20-25, as product contact surfaces in equipment for production, processing and handling of milk and milk products.
- (02) BSE/TSE The majority of the raw materials used in our formulations are not manufactured or derived from materials of animal origin. Nor do our products come into contact with materials of animal origin during processing. Our suppliers of raw materials have assured us their compounds exceed the relevant European Guidance on minimizing the Risk of Transmitting Animal Spongiform Encephalophy Agents Via Human and Veterinary Medical Products.
- (03) FDA Material conforms to CFR title 21, parts 170-199.
- (04) FDA Material conforms to CFR title 21, parts 177.1680 and 177.2600.
- (05) FDA Material conforms to CFR title 21, parts 177.2600 and 175.105.
- (06) FDA Material conforms to CFR title 21, parts 177.2800 (5)(i), 21 CFR 170.39.
- (07) IAPMO Hose conforms to IAPMO PS 33-2007 of the International Association of Plumbing and Mechanical Officials for use on circulating, return and main drain piping on spas, hot tubs and swimming pools.
- (08) MSHA Hose approved by the United States Department of Labor's Mine Safety and Health Administration as having met Part 18, Title 30 CFR, and the Interim Fire Criteria for Acceptance of Products Taken into Underground Mines as water transfer hose.
- (09) MSHA Hose approved by the United States Department of Labor's Mine Safety and Health Administration as having met the Interim Fire Criteria Acceptance of Products Taken Into Underground Mines as a hydraulic hose/hose bundle protection sleeve. Not intended for protection of electrical cables, and not intended for the repair or conveying of damaged hydraulic hoses.
- (10) Phthalate Free Manufactured from all phthalate free materials.
- (11) RoHS The product complies with the requirements of the EU directive 2002/95/EC which is on the restriction of the use of certain hazardous substances in electrical and electronic equipment.
- (12) USDA Hose approved by the US Department of Agriculture for use in federally inspected meat and poultry plants.

Flexibility

The terms Flexibility and Minimum Bend Radius are often used interchangeably. However, while closely related, their meanings are different.

Minimum Bend Radius is generally defined as the smallest radius to which a hose can be bent without damage. Tigerflex[™] defines damage as a 5% reduction of the hose OD at the bend point (before kinking/collapse). Other manufacturers may define damage as complete hose kinking/collapse.

Flexibility is defined as the amount of force required in order to bend the hose to a specified radius without kinking. In order to provide a better understanding of the flexibility of Tigerflex[™] hoses we've performed extensive force-to-bend testing. This data provides a clearer picture of the actual flexibility of our hoses in order to assist in your hose selection process.

	Food	Grade	
	Forc	e to Bend (Lbs.	/F) *
Series	2" ID x 3 ft.	3" ID x 5 ft.	4" ID x 7 ft.
GTF/GTFE	0.3	0.8	3.5
UVF	2.5	3.6	5.5
WT	4.5	6.5	16.0
WE	5.5	8.8	21.4
2001	5.6	9.0	21.0
WBS	5.5	13.1	22.0
WSTF	-	14.0	22.0
VOLT	7.8	15.0	22.0
MILK-LT	10.0	15.0	-
MILK	11.0	17.0	-
FT	13.0	24.0	41.0
2020	-	31.0	41.0
VLT-SD	-	33.0	42.4

	Material	Handling							
	Forc	Force to Bend (Lbs./F) *							
Series	2" ID x 3 ft.	3" ID x 5 ft.	4" ID x 7 ft.						
UV2	3.4	5.5	7.0						
BARK	-	-	7.6						
MULCH-LT	-	-	8.0						
TR1	3.4	5.0	8.0						
GC/GC-C	-	-	9.0						
UBK	6	8	11.5						
UV3	-	7.0	13.0						
UFC	4.8	8.0	12.2						
UF1	4.8	8.0	12.2						
UVPE	5.5	7.5	-						
AMPH	5.5	10.0	15.5						
UF2	5.5	10.1	17.2						
MULCH	-	-	18.2						
PF	-	13.0	19.0						

Ducting								
	Forc	Force to Bend (Lbs./F) *						
Series	2" ID x 3 ft.							
CG/CG-SL	0.5	1.2	2.1					
GT/GTG	0.5	1.5	2.8					
LK/LKC	-	1.8	3.0					
UV1/UVE	3.0	3.7	5.5					

	Liquid Suction								
	Forc	e to Bend (Lbs.	/F) *						
Series	2" ID x 3 ft.	2" ID x 3 ft. 3" ID x 5 ft. 4" ID x 7							
WH/SH	2.8	2.5	3.5						
MH	2.8	-	-						
WOR	2.8	5.3	10.0						
W	4.0	9.5	7.3						
WG	4.5	10.0	15.0						
BW	7.8	12.3	19.5						
ORV	10.0	12.0	-						
TG/TY	12.0	11.2	22.0						
TRED/TBLU	12.0	11.2	22.0						
WST	-	14.0	21.0						
CF	14.5	14.0	28.5						
TSD	14.8	18.8	-						
H/J/K	12.1	24.0	34.0						
OV	19.0	29.0	-						
S	24.6	29.0	35.5						
F/G	26.0	31.0	47.0						

A lower force-to-bend value indicates a more flexible hose.

*Values listed indicated pounds of force required to bend a straight length of hose to 180° at 68°F.

These recommendations are based on our laboratory test reports which are, to the best of our knowledge, complete and accurate. However, actual hose force-to-bend requirements can vary due to many factors such as hose age and manufacturing tolerances. Therefore, no guarantee is expressed or implied by our publication of this chart. If doubt exists, we advise that a sample of the hose in question be obtained and tested under actual conditions. These values are provided for reference only and are subject to change.

Care and Maintenance

Hoses have a limited service life and users must be alert to signs of impending failure. Users of industrial hose should have safety and inspection procedures in place. Hose users should be trained how to properly inspect a hose for signs of impending failure. Hose should be routinely inspected for signs of damage.

Length of hose service life is affected by several factors including the type of material conveyed, pressure, vacuum, number and degree of bends, amount of flexing and exposure to environmental elements. Since we have no control

over the way in which the hose is used, we do not warrant our hose for any particular service life.

Hoses and fittings should be routinely inspected for signs of damage, such as:

- Cuts, cracks, severe abrasions or holes in the hose tube, helical support or grounding wire
- Ovaling, kinking, bulging or any other deformation of the hose's normal shape
- Hardening or soft spots
- · Flaking or chipping
- Misalignment or weakening of the coupling retention
- Fitting or clamp damage such as loose clamps, missing pins, worn threads excessive corrosion

If any of these signs of damage are observed, contact your hose supplier for replacement or repair.

Recommended Practices

Hoses should only be used to convey materials compatible with hose construction. Refer to the Chemical Resistance and Application Guides in this catalog.

Hoses should not be used at levels that exceed their working pressure or vacuum ratings, and should not be subjected to severe pressure spikes or abrupt drops in pressure.

Hoses can sustain damage at high temperatures. Care should be exercised to not exceed the temperature limits of the hose. Hose should not be installed near sources of high heat.

Do not subject hose to abuse during service. Hose should not be thrown, dropped or subjected to severe impacts. Machinery should not be moved by pulling on the hose. Protect the hose from sharp edges and corners by using appropriate hose covers or sleeves.

If hose is used in a suspended position it should be supported in multiple points with use of proper hose slings in order to evenly distribute the hose weight.

Hose should not be used in applications where hose failure would result in contents exposure to open flame or other ignition sources.

When not in service hoses should be drained and stored properly.

Storage and Handling



The following storage conditions and handling procedures can enhance and substantially extend the ultimate life of Tigerflex[™] hose.

Upon receipt of Tigerflex[™] product, skids should be broken down and product inspected for shipping damage. Skids are configured for shipping purposes only.

Hose should be stored indoors out of direct sunlight. Hose should be stored a minimum of ten feet from fluorescent light fixtures.

Hose should always be stored flat on smooth surfaces. Hose should not be stored on its side as this can cause the section of the hose resting on the ground to become deformed, or "egg shaped".

Hose coils should not be stacked more than six coils high. Larger diameter hoses, 4" and above, should be stacked fewer than six coils high. Please refer to the following chart for recommended maximum stacking height requirements by hose size:

Hose Size (ID)	3/4"	1"	1-1/4"	1-1/2"	2"	2-1/2"	3"	4"	5"	6"	8"+
Max Coil Stack Height	6	6	6	6	6	6	6	5	3	2	1

Exceeding these coil stacking requirements may cause the compression load factor on the bottom coil to exceed the hose's load limitations, causing the bottom coil to flatten out.

Hose should be pulled from inventory on a first-in, first-out (FIFO) basis.

During storage, hose should be kept in its original wrapping when possible, and kept free of dust and dirt.

Hose should not be exposed to water, oils, solvents, or corrosive liquids and fumes during storage. Hose should be protected from rodents and insects.

Rubber hoses should not be stored near electrical equipment. The motor in the equipment can generate ozone, which can attack and damage rubber hose.

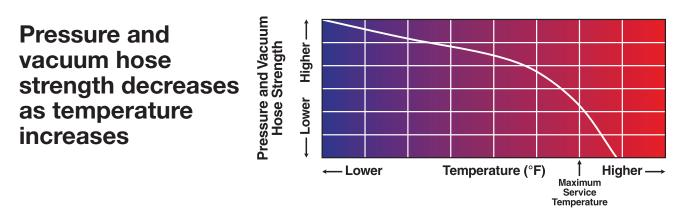
Hose should not be subjected to extreme temperatures. Ideal hose storage temperature is between 50°F and 70°F, and ideally should not exceed 100°F. Be aware, when the air temperature is over 90°F outdoor ground surfaces such as asphalt, concrete and gravel can be in excess of 150°F. Such extreme heat conditions could reduce service life of thermoplastic products. Do not store hoses near heat sources such as heat vents, heaters or radiators. Hoses should not be exposed to dampness or high humidity during storage.

Hose should not be kinked or run over by any equipment. Do not drag the hose during storage & shipping. In the handling of larger ID hose, dollies should be used in transporting whenever possible. Slings or handling rigs, properly placed in multiple locations throughout the hose, should be used to support heavier hose. Hanging and supporting coils using forklift forks without protection may damages hose.

The Effect of Temperature on Working Pressure & Vacuum Ratings

As a general rule, the working pressure and vacuum ratings for plastic reinforced hoses are based on room temperature conditions. The maximum allowable working pressure or vacuum/suction for a hose decreases as the temperature increases and the material becomes softer and more elastic. Excessive bending of a hose while in service can also affect the allowable service application working pressure and vacuum.

Working pressure and vacuum ratings can be affected significantly by the type of fitting used, the method of attachment, and the temperature to which the hose assembly is exposed in service. The graph below demonstrates the overall trend.



Working Pressure Ratings

Working pressure and vacuum ratings are given in this catalog at 68°F and 104°F. Between 104°F and the maximum service temperature, it must be noted that a rapid decline in the pressure or vacuum rating of the hose may occur, and all factors relating to the hose, fittings and service conditions must be taken into consideration. No warranty is expressed or implied, as applications and methods of fitting installation may vary widely. Before placing a hose in service, the user must determine the suitability of the product under the correct working conditions, and assumes all risk and liability in connection therewith.

Chemical Resistance Guides

Many new materials have been developed to handle the wide range of modern chemicals being used in industry today. Many of these materials are now being used in the construction of Tigerflex[™] hose.

The Chemical Resistance Guides which appears on the following pages have been prepared to assist the user in the selection of the correct hose for the application.

These recommendations are based on laboratory and test reports which are, to the best of our knowledge, complete and accurate. However, the degree of chemical resistance of any given material depends upon many variables, including such factors as length of exposure, temperature, pressure, fluid velocity, and chemical concentration. Therefore, no guarantee is expressed or implied by our publication of these Chemical Resistance Guides. If an element of doubt exists, we advise that a sample of the specific hose selected be obtained and tested under actual conditions.

Furthermore, listings in these Chemical Resistance Guides do not imply conformance to any U. S. Department of Agriculture (USDA), Food and Drug Administration (FDA) or any other federal, provincial or state laws which may be applicable when handling food products. For information on the conformance of any specific hose product with FDA, USDA, or 3-A Sanitary Standards, please refer to the notes accompanying the information and specifications for each hose featured in this catalog.

Warning

The Chemical Resistance Guides shown on the following pages are intended for general guidance only. The information contained therein is based upon tests we believe to be reliable, but the accuracy or completeness thereof is not guaranteed. No warranty is expressed or implied, as specific application parameters, such as temperature, pressure and chemical concentrations vary widely. Furthermore, use of these hoses for handling multiple chemical products, either singly or as a mixture, may introduce uncontrollable factors relating to chemical resistance.

Before using any hose, the user is responsible for determining the suitability of the hose for the intended application. Therefore, the user assumes all risk and responsibility for determining the suitability of any hose for handling any chemical or chemicals.

Key: E -	- Excell	ent	G — (Good	
		Aaterials of and Temp	of Construc eratures	ction	
Material Handled	P	VC		oplastic ethane	
	68°F	104°F	68°F	104°F	
Acetaldehyde	U	U	U	U	
Acetaldehyde 40 Pct. Acetate Solvents-Crude	U	U	L	U	
Acetate Solvents-Pure	U	U	L	U	
Acetic Acid 0-10 Pct. Acetic Acid 10-20 Pct.	G	L	UU	UU	1
Acetic Acid 10-20 Pct	G	L	U	U	
Acetic Acid 30-60 Pct.	G	L	U	U	
Acetic Acid 80 Pct. Acetic Acid Vapors	LG	L G	UU	U U	
Acetic Acid-Glacial	L	U	U	U	
Acetic Anhydride Acetone	UU	UU	UL	UU	
Acetylene	E	E	E	E	1
Acrylonitrile	E G	G	U	U	1
Adipic Acid Alcohol (See Type)	<u> </u>	L 	<u> </u>	<u> </u>	
Allyl Alcohol 96 Pct.	U	U	U	U	
Allyl Chloride Alum	L	L	U E	U E	
Aluminum Acetate	G	L	—	—	
Aluminum Chloride Aluminum Fluoride	E	E	L	L	
Aluminum Hydroxide	Ē	L	G	L	
Aluminum Nitrate	E	E	E	E	
Aluminum Oxalate Aluminum Oxychloride	E	E	_	_	1
Aluminum Sulfate	E	E	Е	E	
Ammonia – Aqueous Ammonia – Dry Gas		UU	L	UU	
Ammonia – Dry Gas Ammonia-Liquid	U	U	L	U	
Ammoniated Latex	E	L	—	—	
Ammonium Bicarbonate Ammonium Carbonate	E	E	E	E	
Ammonium Chloride	E	E	G	L	
Ammonium Fluoride 25 Pct. Ammonium Hydrosulphide	U	U	L	U	
Ammonium Hydroxide 28 Pct.	G	G	L	U	
Ammonium Metaphosphate Ammonium Nitrate	E	E	G G	G G	
Ammonium Persulfate	Ē	E	G	G	
Ammonium Phosphate					
(Ammoniacal) Ammonium Phosphate-Neutral	E	E	G	G	
Ammonium Sulfate	E	E	E	E	
Ammonium Sulfide Ammonium Thiocyanate	E	E	E G	E G	
Amyl Acetate	Ū	Ū	Ŭ	Ŭ	
Amyl Alcohol Amyl Chloride	LU	UU	U	U	1
Aniline	L	U	U	U	
Aniline Chlorohydrate	U	U	U	U	
Aniline Hydrochloride Aniline Sulphate	U	U	U	U 	
Animal Oils	E	G	-	—	
Anthraquinone Anthragunonesulfonic Acid	E	E	U	U	
Antimony Pentaculcride	-	_	—	—	
Antimony Trichloride Apple (Sauce or Juice)	E	E	E	E	
Aqua Regia	L	U	U	U	
Aromatic Hydrocarbons Arsenic Acid 80 Pct.	UE	U G	U		
Arylsulfonic Acid	L	U	U	U	
Asphalt ASTM Fuel #1 Oil	U G	U	E	E	
ASTM Fuel #1 011 ASTM Fuel #3 0il	L	L	E	E	
ASTM Fuel A	G	L	E	E	
ASTM Fuel B ASTM Fuel C	UU	UU	G	L	
Baby Food	E	E	_	—	
Barium Carbonate Barium Chloride	E	E	E	E	
Barium Hydroxide	E	E	G	L	
Barium Sulfate Barium Sulfide	E	E	E	E	
			E.	C C	il

L – Limited U – Unsatisfactory					
	Hose Materials of Construction and Temperatures				
Material Handled	P	VC	Thermoplastic Polyurethane		
	68°F	104°F	68°F	104°F	
Barley	E	U E	—	—	
Beer Beet-Sugar Liquor	E	E	_	_	
Benzaldehyde Benzene	UU	UU	UL	UU	
Benzene-Sulfonic Acid 10 Pct. Benzoic Acid	E	E	U	U	
Benzol	G U	L U	U L	U U	
Benzyl Alcohol Berries	— E	— E	_	_	
Bismuth Carbonate	E	E	E	E	
Black Liquor (Paper industry) Bleach-12.5 Pct. Active CL	E G	E	L	U	
Borax Bordeaux Mixture	E	G E	E	E	
Boric Acid	E	E	U	U	
Boron Trifluoride Brine	E	E	E G	E U	
Bromic Acid	E	L	U	U	
Bromine-Liquid Bromine-Water	U U	U U	U U	U U	
Brussel Sprouts Butadiene	EL	E U	_	_	
Butane	E	E	E	E	
Butanediol Butanol-Primary	U	U	L	U	
Butanol-Secondary	U	U	L	U	
Butter Butyl Acetate	G U	LU	L	U	
Butyl Alcohol Butyl Cellosolve	E	L	L	U	
Butyl Phenol	Ĺ	Ŭ	_	—	
Butylene Butynedial (Erythritol)	EU	G U	EU	E U	
Butyraldehyde	_	_	_	_	
Butyric Acid 20 Pct. Calcium Bisulfite	L E	UE	E	UE	
Calcium Carbonate Calcium Chlorate	E	E	E G	EL	
Calcium Chloride	E	E	L	U	
Calcium Hydroxide Calcium Hypochlorite	E	E	G U	LU	
Calcium Nitrate Calcium Phosphate	E	E	E	E	
Calcium Sulfate	E	E	E	E	
Camphor Oil Cane Sugar Liquors	— E	— E	_		
Carbon Bisulfide	U	U	_		
Carbon Dioxide (Aqueous Solution) Carbon Dioxide Gas (Wet)	E	E E	E	E E	
Carbon Disulphide Carbon Monoxide	U E	U E	— E	— E	
Carbon Tetrachloride	U	U	L	U	
Carbonic Acid Carrots	E	E	U 	U 	
Casein	E E	G E	E	E E	
Castor Oil Catsup	E	G	—	_	
Caustic Potash Caustic Soda	E	EL	L	U U	
Cellosolve	L	U	G	L	
Cheese Cherries	E E	G E	_	_	
Chloracetic Acid Chloral Hydrate	E E	U E	U G	U L	
Chloric Acid 20 Pct.	E	E	U	U	
Chlorinated Hydrocarbons Chlorine Gas (Dry)	UE	U E	 U	— U	
Chlorine Gas (Moist)	L	U	U	U	
Chlorine Water 2 Pct. Chlorine Water Saturated	L —	U 	L —	U 	
Chlorobenzene Chloroform	U U	U U	U U	U U	
Chlorsulfonic Acid	L	U	U	U	
Chocolate Chrome Alum	G E	L E	E	E	

Because we continually examine ways to improve our products, we reserve the right to alter specifications or discontinue products without prior notice. 68 KTFCA1115

Key: E	— Excell	ent	G — (Good	l
		Hose Materials of Construction and Temperatures			
Material Handled	Р	VC	Therm Polyur	ſ	
	68°F	104°F	68°F	104°F	
Chromic Acid 10 Pct.	G	L	U	U	F
Chromic Acid 25 Pct.	G	L	U	U	F
Chromic Acid 30 Pct. Chromic Acid 40 Pct.	L	UU	UU	UU	F F
Chromic Acid 50 Pct.	Ĺ	Ŭ	Ŭ	Ŭ	F
Chromic Acid Plating Solution	_	_	U	U	F
Cider Citric Acid	E	E	U	U	F
Coal Tar	Ū	U	Ŭ	U	F
Coconut Oil	L	U	E	E	F
Cola Drinks Copper Chloride	E	E G	E	E	F
Copper Cyanide	E	E	-	-	F
Copper Fluoride 2 Pct.	E	E	E	E	F
Copper Nitrate Copper Sulfate	E	G G	E	E	F F
Core Oils	E	E	Ē	Ē	F
Corn Oils Cottonseed Oil	E	G	— E	 E	F
Creosote	U	U		E	F
Cresol	U	U	L	U	6
Cresylic Acid 50 Pct. Crude Oil-Sour	UE	UE	UE	UE	
Crude Oil-Soul	E	E	E	E	
Cyclohexane	L	U	_		0
Cyclohexanol Cyclohexanone	UU	UU	LU	UU	
Demineralized Water	E	E	G	U	
Detergents, Synthetic	E	G	_	_	6
Developers, Photographic Dextrin	E	E	 E	 E	
Dextrose	E	G	E	E	6
Di-acetone Alcohol	<u> </u>	-	-	-	6
Di-isodecyl Phthalate Diazo Salts	UE	UE	_	-	0
Dibutyl Phthalate	U	U	_		6
Dichlorobenzene	U	U	-	-	0
Diesel Oils Diethyl Ether	L	U	_	_	
Diethyl Ether	L	U	_	_	6
Diethylene Glycol	E	E	-	-	H
Diglycolic Acid Dimethylamine	E	GU			
Dioctyl Phthalate	Ŭ	Ŭ	_	_	i i
Diotylphthalate	U	U	G	L	F
Disodium Phosphate Distilled Water	E	E	E G	EU	
Eggs (yolks or white)	E	E	_	_	ŀ
Emulsifiers	E	E	-	-	ŀ
Emulsions, Photographic Ethers	L U	E U	G	L	
Ethyl Acetate	U	U	L	U	H
Ethyl Acrylate Ethyl Alcohol	UG	UL	_	_	
Ethyl Alcohol 0-50 Pct.	G	L	G	L	Ē
Ethyl Alcohol 50-98 Pct.	L	U	L	U	ŀ
Ethyl Butyrate Ethyl Chloride	U	U	U	U	
Ethyl Ether	U	U	G	L	ŀ
Ethyl Formate	-	-			ŀ
Ethylene Bromide Ethylene Dichloride	E U	U U	U U	U U	ŀ
Ethylene Glycol	E	E	G	L	H
Ethylene Oxide	U	U	U	U	H
Fatty Acids Ferric Chloride	E	G E	G G	L	
Ferric Nitrate	E	E	E	E	ŀ
Ferric Sulfate Ferrous Ammonium Citrate	E	E	E	E	ŀ
Ferrous Ammonium Citrate Ferrous Chloride	E	E	E	E	l l
Ferrous Sulfate	E	E	Ē	Ē	li
Figs Fish Solubles	E	E	— E	 G	
Fixing Solution Photographic	E	G	E	<u> </u>	
Flour	E	U	<u> </u>	<u> </u>	k
Fluorine Gas-Dry	U	U	U	U	J

Limited

U - Unsatisfactory

	Hose Materials of Constructio and Temperatures				
Material Handled	P	VC	Thermoplastic Polyurethane		
	68°F	104°F	68°F	104°F	
Fluorine Gas-Wet	U	U	U	U	
Fluoroboric Acid	E	E	E	E	
Fluorosilicic Acid	E	E	U	U	
Fluorosilicic Acid 40 Pct.	-	-	_	_	
Fluorosilicic Acid Concentrate		-	—	-	
Food Products, such as Milk, Buttermilk,	E	_			
Molasses, Salad Oils, Fruit Foric Acid	E	E	U	U	
Formaldehyde 40 Pct. Aqueous	Ū	U U	U	0	
Formic Acid 10 Pct.	E	G	U	U	
Formic Acid 100 Pct.	Ū	Ŭ	Ŭ	Ŭ	
Formic Acid 25 Pct.	Ĕ	Ğ	_	_	
Formic Acid 3 Pct.	E	G	U	U	
Formic Acid 50 Pct.	l ī	Ū	Ŭ	Ū	
Freon-12	E	G	E	E	
Fructose	E	E	E	E	
Fruit Pulps and Juices	E	E	E	E	
Fuel Oil	G	L	E	E	
Furfural	U	U	U	U	
Furfuryl Alcohol	E	L	—	-	
Gallic Acid	E	E	—	_	
Gas-Coke Oven	G	G	G	G	
Gas-Manufactured	U	U	_	_	
Gas-Natural (Dry)	E	E	E	E	
Gas-Natural (Wet)	E	E	E	E	
Gasoline Gasoline – Refined	UL	UU	E	 G	
Gasoline – Refined Gasoline – Sour		-	E		
Gasoline – Sour Gelatine	E	UE	E	G E	
Gelatine	E	G	E		
Ginger Ale	E	E	_	_	
Glucose	Ē	Ē	E	E	
Glycerine (Glycerol)	Ē	E	E	Ē	
Glycol	Ē	Ē	G	G	
Glycolic Acid 30 Pct.	Ē	Ē	Ŭ	U	
Grade Sugar	_	<u> </u>	_	_	
Grape Juice	E	E	—	-	
Grapefruit Juice	E	E	_	_	
Grease	E	L	_	_	
Green Liquor (Paper industry)	E	E	_	_	
Heptachlor	E	L	—	-	
Heptane	L	U	E		
Hexadecanol	-	—	—	—	
Hexane	L	U	_	-	
Hexanol, Tertiary	L	U	G	-	
Honey	E	E			
Hydrochloric Acid 10 Pct.	E	E	U	U	
Hydrochloric Acid 48 Pct.	E	L	U	U	
Hydrocyanic Acid 10 Pct.	G		U	U	
Hydrofluoric Acid 10 Pct. Hydrofluoric Acid 4 Pct.	G	G	U	U	
Hydrofluoric Acid 48 Pct.	G	U	U	U	
Hydrofluoric Acid 60 Pct.	G	U	U	U	
Hydrofluoroboric Acid	E	E		l –	
Hydrofluorosilic Acid	G	L	U	U	
Hydrogen	Ĕ	G	Ē	Ē	
Hydrogen Bromide (Dry)	_	_	_	<u> </u>	
Hydrogen Chloride (Dry) (Liquid)	_	_	E	E	
Hydrogen Cyanide	E	E	Ū	Ū	
Hydrogen Peroxide 3 –12 Pct.	E	G	—	_	
Hydrogen Peroxide 30 Pct.	E	G	G	L	
Hydrogen Peroxide 50 Pct.	E	L	L	U	
Hydrogen Peroxide 90 Pct.	U	U	U	U	
Hydrogen Phosphide	E	L	-	-	
Hydrogen Sulfide – Aqueous Solution	E	E	-	-	
Hydrogen Sulfide – Dry	E	E		—	
Hydrombromic Acid 20 Pct.	E	G	U	U	
Hydroquinone	E	E	E	E	
Hydroxylamine Sulfate	E	E	_	<u> </u>	
Hypochlorous Acid	E	E	L	U	
Inks					
lodine (In Alcohol)	U	U	U	U	
Iso-octane	G	L	_	-	
Isopropyl Acetate	U	U	_	-	
Isopropyl Alcohol	E	G			
Jelly	E	E			

Because we continually examine ways to improve our products, we reserve the right to alter specifications or discontinue products without prior notice. KTFCA1011 69

Key: E -	- Excell	ent	G — (Good
	Hose Materials of Construction and Temperatures			
Material Handled	P	VC		oplastic ethane
	68°F	104°F	68°F	104°F
Jet Fuels JP 3,4,5 Kerosene	U U	U U	G	L G
Ketones Kraft Liquor (Paper industry)	U E	U E	_	_
Lacquer Thinners Lactic Acid 28 Pct.	Ĺ	Ŭ	G U	— U
Lard (marginal)	G	L	_	—
Lard Oil Lauric Acid	E E	G E	EL	G U
Lauryl Chloride Lauryl Sulfate	E E	E	E 	G
Lead Acetate Lead Arsenate	E	E	E	E
Lead Nitrate Lead Tetra-ethyl	_	_	_	
Lemon Juice Lime Sulfur	E	G E	—	—
Linoleic Acid	E	E	L	U
Linseed Oil Liquors (Chemical)	E E	E G	E 	E —
Lubricating Oils Magnesium Carbonate	U E	U E	E	E E
Magnesium Chloride Magnesium Hydroxide	E	E E	G G	L
Magnesium Nitrate Magnesium Sulfate	Ē	Ē	Ē	E
Maleic Acid 25 Pct. Aqueous	Ē	Ē	L	Ŭ
Maleic Acid 50 Pct. Maleic Acid Concentrated	_	_	_	_
Malic Acid Manganese Suphate	E —	E —	L —	U
Mayonnaise Mercuric Chloride	E G	E G	 G	L
Mercuric Cyanide Mercurous Nitrate	G G	G	 G	 G
Mercury	G	G		<u> </u>
Metallic Soaps Methyl Acetate	U	U	_	_
Methyl Alcohol Methyl Bromide	LU	U U	L 	U
Methyl Chloride Methyl Ethyl Ketone	U U	U U	UL	U U
Methyl Isobutyl Ketone Methyl Sulfate	UE	UG	— E	G
Methyl Sulfuric Acid	Ē	Ē	Ŭ	U
Methylated Spirit Methylene Chloride	U	U	U	U
Milk Mineral Oils	E	E G	— E	— E
Mineral Spirits Molasses	— E	— E	— E	— E
Monochlorobenzene Naphtha	U U	U U	— E	— E
Napthalene	L	U	E	E
Nickel Acetate Nickel Chloride	E	E	E	E
Nickel Nitrate Nickel Sulphate	E E	E E	E	E E
Nicotine Nicotine Acid	E E	E G	EL	E U
Nitric Acid (Anhydrous) Nitric Acid 10 Pct.	UE	U G	UU	UUU
Nitric Acid 25 Pct.	G	L	U	UU
Nitric Acid 35 Pct. Nitric Acid 40 Pct.	G	L	U U	U
Nitric Acid 50 Pct. Nitric Acid 60 Pct.	G	U	U	U
Nitric Acid 68 Pct. Nitric Acid 70 Pct.	L U	U U	U 	U
Nitrobenzene Nitrous Oxide	U E	Ŭ	U E	U E
Oats	E	U	_	
Octyl Alcohol Oils and Fats	E	G	E	E
Oils, Petroleum Oleic Acid	E G	G L	E U	E U

L – Limited U – Unsatisfactory					
	Hose Materials of Construction and Temperatures				
Material Handled	P	VC	Thermoplastic Polyurethane		
	68°F	104°F	68°F	104°F	
Oleum	U E	U	U	U	
Olives Orange Juice	Е	E	_	_	
Oxalic Acid Oxygen	E E	E	UE	U E	
Ozone Palmitic Acid 10 Pct.	L	U G	U	— U	
Palmitic Acid 70 Pct.	Ĺ	U	U	U	
Paraffin Peaches	E E	G E	_	_	
Peanut Butter	E	G	—	—	
Peas Pentachlorophenol in Oil	G	L	_		
Pentane Peracetic Acid 40 Pct.	G U	UU	 U	U	
Perchloric Acid 10 Pct.	G	Ĺ	U	U	
Perchloric Acid 70 Pct. Perchlorethylene	L U	U U	U 	U 	
Petrol Petroleum Ether	U L	UL	_	_	
Phenol	U	U	U	U	
Phenylhydrazine Phenylhydrazine Hydrochloride	U L	U U			
Phosgene (Gas) Phosgene (Liquid)	EU	GU	_	_	
Phosphoric Acid — 0-25 Pct.	E	E	U	U	
Phosphoric Acid — 25-50 Pct. Phosphoric Acid — 50-90 Pct.	E E	E E	U U	U U	
Phosphorus (Yellow) Phosphorus Pentoxide	G U	L U	_	_	
Phosphorus Trichloride	U	U	-	_	
Photographic Chemicals Photographic Developers	E 	E 	E	G	
Photographic Emulsions Photographic Fixers	—	_	_		
Picric Acid	U	U	U	U	
Pineapple Juice Pitch	E G	EL	_	_	
Plating Solutions Brass	— E	— E	— E	— E	
Cadmium	Е	E	E	E	
Chromium Copper	G	G	G	G	
Gold Judium	E E	E	E E	E E	
Lead	Е	E	E	E	
Nickel Rhodium	E E	E	E	E	
Silver	E	E	E	E	
Tin Zinc	E	E G	E	E	
Potassium Acid Sulfate Potassium Antimonate	E E	E	E	E E	
Potassium Bicarbonate Potassium Bichromate	E	E	E	E	
Potassium Bisulfite	Ē	Ē	E	E	
Potassium Bisulphate Potassium Borate 1 Pct.	— E	 E	— E	 E	
Potassium Bromate 10 Pct. Potassium Bromide	E E	E E	E E	E E	
Potassium Carbonate	E	E	E	E	
Potassium Chlorate Potassium Chloride	E E	E E	G E	G G	
Potassium Chromate 40 Pct. Potassium Cuprocyanide	E E	E E	G	G	
Potassium Cyanide	E	E	E	E	
Potassium Dichromate 40 Pct. Potassium Ferricyanide	E E	E E	G E	G E	
Potassium Fluoride Potassium Hydroxide 10 Pct.	E E	E E	EL	G U	
Potassium Hydroxide 20 Pct.	E	E	U	U	
Potassium Hydroxide 35 Pct. Potassium Hydroxide Conc.	E 	E 	U	U —	
Potassium Hypochlorite Potassium Nitrate	G E	L E	U E	U E	
Potassium Perborate	Ē	E	Ē	Ē	

Because we continually examine ways to improve our products, we reserve the right to alter specifications or discontinue products without prior notice. 70 KTFCA1011

Key: E - Excellent

G - Good

L - Limited

U - Unsatisfactory

		Aaterials of and Temp	of Construe eratures	ction			Aaterials of and Temp	of Constru eratures	ction	
Material Handled	Р	VC	Thermoplastic Polyurethane Material Handle		Material Handled	PVC			Thermoplastic Polyurethane	
	68°F	104°F	68°F	104°F		68°F	104°F	68°F	10	
otassium Perchlorite	E	E	G	L	Sulfuric Acid 95 Pct.	U	U	UU		
otassium Permanganate 10 Pct. otassium Persulfate	G	G E	G	L E	Sulfuric Acid 95 Pct. to Fuming Sulfurous Acid	LG	L	U		
otassium Phosphate	<u> </u>			<u> </u>	Sulphur Dioxide Gas-Dry	E	Ē			
otassium Sulfate	E	Е	Е	Е	Sulphur Dioxide Gas-Wet	Ū	Ŭ	_		
otassium Sulfide	Ē	Ē	Ē	Ē	Sulphur Dioxide-Liquid	Ľ	Ŭ	_		
otassium Thiosulfate	E	E	E	E	Sulphur Trioxide	E	G	_		
otatoes	E	Ē	_	_	Sulphurous Acid 10 Pct.		_	_		
opane	E	Ē	E	E	Sulphurous Acid 30 Pct.		_	_		
ropargyl Alcohol	E	E	_	_	Tall Oil	U	U	_		
ropyl Alcohol	E	L	G	L	Tallow		_	—		
ropylene Dichloride	U	U	U	U	Tannic Acid	E	E	L		
opylene Glycol	U	U	U	U	Tanning Extracts	-	—	—		
rune Juice	E	E	—		Tanning Liquors	E	E	—		
aisins	E	E	—		Tartaric Acid	E	G	L		
itchfield "A" Weed Killer	E	L	—	_	Tea (Brewed)	E	E	_		
alicylic Acid	-	—	—	_	Tetraethyl Lead	G	L	G		
alt Water	E	E	G	U	Tetrahydrofurane	U	U	U		
elenic Acid	E	G	U	U	Tetrahydronaphihalene	-	—	—		
hortening	G	L	—	—	Thionyl Chloride	U	U	U		
licic Acid	E	E	U	U	Tin Chloride	E	E	E		
licone Fluids	-	—	—	—	Titanium Tertachloride	E	U	L		
lver Cyanide	E	E	E	E	Titanium Trichloride	—	—	<u> </u>		
Iver Nitrate	E	E	E	E	Toluol or Toluene	U	U	L		
Iver Plating Solutions	E	G	E	E	Tomato Juice	E	E	-		
pap Solution	E	E	G	U	Tomato Puree & Paste	E	E	—	1	
oda	E	E		_	Tomatoes	E	E	_		
odium Acetate	E	E	E	E	Transformer Oil	<u> </u>		_		
odium Acid Sulfate	E	E	E	E	Tributyl Phosphate	U	U	_		
odium Aluminate	-	_		_	Trichlorobenzene			-		
odium Antimonate	E	E	E	E	Trichloroethylene	U	U	L		
odium Arsenite	E	E	E	E	Tricresyl Phosphate	U	U	U		
odium Benzoate	E	G	E	E	Triethanolamine	L	U	—		
odium Bicarbonate	E	E	E	E	Triethylamine	G	L	—		
odium Bisulfate	E	E	E	E	Trimethyl Propane	L	U			
odium Bisulfite	E	E	E	E	Trisodium Phosphate	E	E	E		
odium Bromide	E	E	E	G	Turpentine	L	U	E		
odium Carbonate (Soda Ash)	E G	E	E	E G	Urea Urine	E	G	E		
odium Chlorate	E	L E	G	G	Vanilla Extract	E	E	E		
odium Chloride	E	E	E	E	Varnish	U	U	E		
odium Cyanide odium Dichromate	E	G	E	G	Vegetable Oils	G	L	E		
odium Ferricyanide	E	E	E	E	Vinegar	E	G	G		
odium Ferrocyanide	Ē	Ē	E	Ē	Vinyl Acetate	U	U	U		
odium Fluoride	E	E	E	G	Vinyl Chloride	U	U	0		
odium Hydroxide 10 Pct.	E	E	L	U	Vodka	E	G			
odium Hydroxide 35 Pct.	E	G	U	U	Water-Acid Mine Water	E	E	G		
odium Hydroxide 50 Pct.	E	L		<u> </u>	Water-Distilled	Ē	Ē	G		
odium Hydroxide Saturated	E	E	U	U	Water-Fresh	E	E	G		
odium Hypochlorite	Ē	Ē	U	U	Water-Salt	E	Ē	G	1	
odium Nitrate	Ē	Ē	E	Ē	Wetting Agents	1 -	<u> </u>	<u> </u>		
odium Nitrite	Ē	Ē	Ē	Ē	Whey	I _		_	1	
odium Phosphate-Acid	G	G	Ŭ	Ŭ	Whiskey	E	G	_	1	
odium Silicate	Ē	Ē	E	Ĕ	White Gasoline	Ē	Ē	E	1	
odium Sulfate	E	E	E	E	White Liquor (Paper industry)	E	E	_		
odium Sulfide	Ē	Ē	E	Ē	Wines	Ē	G	_		
odium Sulfite	Ē	Ē	Ē	Ē	Xylene or Xylol	Ū	Ũ	G		
odium Thisulfate (Hypo)	Ē	Ē	Ē	G	Yeast	Ē	Ŭ	_		
bya Beans	E	Ū	_	_	Yogurt	E	G	_		
bya Oil	E	G	—	—	Zinc Chloride	E	Ē	E		
bybean Oil	E	E	—	_	Zinc Chromate	E	E	E		
binach	E	E	_	_	Zinc Cyanide	E	E	E		
quash	E	E	_	_	Zinc Nitrate	E	E	E		
annic Chloride	E	E	Е	G	Zinc Sulfate	E	E	E		
annous Chloride	E	G	E	G					1	
arch			-						1	
earic Acid	E	G	L	U	Mixtures of Acids:					
oddard Solvent	L	U	G	G	Nitric 15 Pct., Hydrofluoric 4 Pct.	E	G	U		
yrene	U	U	—	—		2	u	0		
icrose	-	—	—	—	Sodium Dichromate 13 Pct.,					
ugar (All Forms)	E	E	—	—	Nitric Acid 16 Pct., Water 71 Pct.	E	G	U		
ılfur	G	G	—	—						
ulfuric Acid 0-10 Pct.	E	G	L	U						
ulfuric Acid 10-40 Pct.	E	G	U	U					1	
ulfuric Acid 50-60 Pct.	E	G	U	U					1	
ulfuric Acid 70 Pct.	E	G	U	U		1		1	1	

Because we continually examine ways to improve our products, we reserve the right to alter specifications or discontinue products without prior notice. KTFCA1011 71

EPDM Chemical Resistance Guide

Key: G - Good

L – Limited

U k

U - Unsatisfactory

Material Handled	68°F	104°F
Acetic Acid Acetone Aluminum Acetate Aluminum Chloride Aluminum Hydroxide	G G G G	G G G G
Aluminum Sulfate Ammonia (Gas) Ammonia (Liquid) Ammonium Acetate (Conc.) Ammonium Chloride	G G G G	G G G G
Ammonium Hydroxide Ammonium Nitrate Aniline Aniline Sulfate Barium Chloride	G G U G	G G L U G
Barium Hydroxide Beer Benzen Alcohol Benzene Bromine	G G U U	G G U U
Butyl Alcohol Calcium Carbonate Calcium Chloride (Conc.) Calcium Hyprocholite (Conc.)L Carbon Monoxide	L G L G	L G G
Carbon Tetrachloride Carbonic Acid Carbonic Acid Gas Cetyl Alcohol	L G L	L G L
Chlorine - 10% Gas - 100% Gas (Solution) Chloroform Chromate (Plating Solution)	L L U L	L L U L
Citric Acid Copper Chloride Copper Nitrate Copper Sulfate Creosote Oil	G G G U	G G G U

Material Handled	68°F	104°F
Development Sol. Dextrin Dichlorethylene Dichloro Benzene Diethyl Ether	L G U U G	L G U U G
Emulsifier Ether Ethyl Acetate Ethyl Alcohol - 6% - 100%	G G L G	G G G G
Ethylene Chloride Ethylene Glycol Fluorine Glycerol Grape Sugar	L G U G	L G U G
Hormamide- 40% Hydrochloric Acid - 10% - 20% Concentrate Hydrogen	G G G G	G L L G
Hydrogen Chloride (Anhydrous) Hydrogen Peroxide - 3% - 30% (Above 80%) Hydrogen Sulfide	G U U U G	L U U U G
lodine Iron Chloride Iron Sulfate Isopropyl Alcohol Magnesium Carbonate	U G G G	U G G G
Magnesium Chloride Magnesium Hydroxide Magnesium Sulfate Methanol - 20%	G G G	G G G
Methyl Alcohol- 6% - 100% Methyl Ethel Ketone Methylene Chloride Mineral Oil	G G L U	G G L U

Material Handlad	C0°E	4049
Material Handled Monochloro Benzene Nitric Acid - 5% - 50% - 70% - 95%	68°F U L U U U	104°l U L U U U
Oleic Acid Ozone Parraffin Perchlorethylene Phenol	L G U U L	L G U U L
Phosphoric Acid - 30% Photosensitive Emulsion Potassium Bichromate Potassium Bromide Potassium Chloride	G G U G	G G U G
Potassium Cyanide Potassium Fluoride Potassium Hydroxide - 10% (Conc.) Potassium Permanganate	G G G U	G G G U
Potassium Phosphate Propylene Glycol Sake (Alcohol) Salt Water Sauce	G G G G	G G G G
Sodium Bicarbonate Sodium Chloride Sodium Hydroxide - 10% (Conc.) Sodium Hypoclorite - 15%	G G G G	G G G G
Soy Sauce Stearic acid Sulfur Dioxide Sulfuric Acid Sulfurous Acid - 30%	G L U L L	G L U L
Tetrahydrofuron Toluene Transformer Oil Water Zinc Chloride	L U G G	L U G G

SBR Chemical Resistance Guide

Key: G – Good

od L – Limited

ited U – Unsatisfactory

Material Handled 68°F 1,1-dichloroethylene U 1,2-dichloroethane U Acetic Acid (10%) L Acetone L Aluminum Acetate L Aluminum Chloride G Aluminum Hydroxide G Aluminum Sulfide L Ammonia (Gas) G Ammonia (Liquid) G Ammonium Acetate (Conc.) G Ammonium Bicarbonate G Ammonium Chloride G Ammonium Hydroxide U Ammonium Nitrate G Aniline U Aniline Sulfate U Barium Chloride G Barium Hydroxide G Beer L Benzene U Benzyl Alcohol U Bromine U **Butyl Alcohol** G Calcium Carbonate G Calcium Chloride (Conc.) G Calcium Chloride (in 20% Mesh) G Calcium Hypochlorite (15% Cl2) U Calcium Hypochlorite (Conc.) U Carbon Dioxide U Carbon Monoxide L Carbon Tetrachloride U Carbonic Acid L Carbonic Acid Gas G Cetyl Alcohol L Chlorine (10% Gas) U Chlorine (100% Gas) U Chlorine (Solution) U U Chloroform

Material Handled	68ºF
Chromate (25%)	U
Citric Acid	G
Copper Chloride	G
Copper Nitrate	G
Copper Sulfate	L
Creosote Oil	U
Dextrin	G
Dichlorobenzene	U
Dichloromethane	U
Diethyl Ether	U
Emulsifier	G
Ether	L
Ethyl Acetate	U
Ethyl Alcohol (100%)	G
Ethyl Alcohol (6%)	G
Ethylene Glycol	G
Fluorine	U
Formaldehyde (40%)	L
Glycerol	G
Grape Sugar	G
Hydrochloric Acid (10%)	L
Hydrochloric Acid (20%)	L
Hydrochloric Acid (Conc.)	L
Hydrogen	L
Hydrogen Chloride (Anhydride)	L
Hydrogen Peroxide (3%)	U
Hydrogen Peroxide (30%)	U
Hydrogen Peroxide (80% or more)	U
Hydrogen Sulfide	U
lodine	U
Iron Chloride	G
Iron Sulfate	G
Isopropyl Alcohol	L
Magnesium Carbonate	G
Magnesium Chloride	G
Magnesium Hydroxide	L
Magnesium Sulfate	L
Methyl Alcohol (100%)	G
Methyl Alcohol (6%)	G

Material Handled	68°F
Methyl Ethyl Ketone (MEK)	U
Mineral Oil	U
Monochlorobenzene	U
Nitric Acid (5%)	U
Nitric Acid (50%)	U
Nitric Acid (70%)	U
Nitric Acid (95%)	U
Nitrous Acid (10%)	L
Oleic Acid	U
Oxalic Acid	L
Ozone	U
Paraffin	U
Perchloroethylene	U
Phenol	U
Phosphoric Acid (30%)	U
Potassium Bichromate	U
Potassium Bromide	G
Potassium Chloride	G
Potassium Cyanide	G
Potassium Fluoride	G
Potassium Hydroxide (10%)	L
Potassium Hydroxide (Conc.)	L
Potassium Permanganate	U
Potassium Sulfate	G
Propylene Glycol	L
Sake	G
Salt Water	G
Sodium Bicarbonate	G
Sodium Chloride	G
Sodium Hydroxide (10%)	G
Sodium Hydroxide (Conc.)	G
Soy Sauce	G
Stearic Acid	L
Sulfuric Acid (10%)	U
Tetrahydrofuran	U
Toluene	U
Transformer Oil	U
Water	G
Zinc chloride	G

Tigerflex[™] Products Custom Inquiry Form

Company Profile				
Company Name			_ Contact	
Address	City _		State	eZip
Phone	Fax		E-mail	
Application Details				
Application				
				Indoor 🛛 🛛 Outdoor 🖵
Material conveyed				Solid 🗅 Liquid 🗅 Gas 🗅
Type of fittings to be used				
Hose Construction				
Hose style:				
• Smooth profile (e.g. F series): 🖵				
• Convoluted profile (e.g. W series):				
• Externally reinforced (e.g. GT series	s): 🖵			
• Other: 🖵 Describe				
Similar to existing Tigerflex [™] hose p	art number(s) (if a	applicable)		
Flex material		Flex color		Food Grade? Yes 💷 No 🗆
Helix material		Helix color		Food Grade? Yes 💷 No 🗆
Yarn reinforcement? Yes 🗅 No 🗅	Polyuretha	ane liner? Yes 🗆	No 🖵	Grounding wire? Yes 💷 No 🗆
Hose size(s) (ID)				
Required working pressure	PSI @ 68° F	Required vac	uum rating _	in/g @ 68° F
Required bending radius	in Requ	uired hose weight	t	lbs
Hose Length	ft Toler	ance +/	in	
Approvals required?				
Other requirements				
Delivery Information				
Estimated annual volume	Re	eoccurring? Yes	No 🗆 🛛 R	equired ship date
Special packaging or shipping requir	ements			
Submit to:				

Fax: (847) 885-9010 • Email: customerservice@kuriyama.com • Submission date ____

The Kuriyama Value™

Innovative and Effective Solutions! Largest Availability of Products in the Industry.



Tigerflex[™] Thermoplastic Industrial Hoses



Kuri Tec[®] Thermoplastic Hose/Tubing



Alfagomma® Rubber Hose/ Kuriyama Industrial Air/ Water Hoses



Kuriyama-Couplings[™] & Accessories



Discharge Hose



Oil and Gas Products by Kuriyama



Hose Tec® Metal Hose



Ducting Hose, TigerDuct[®], Tigerflex[™], Neo-Duct[®]



Industrial Sheet Rubber



Kuriyama Hydraulic Connections Hose/Fittings



Piranhaflex[™] Thermoplastic Hydraulic Hose/Fittings

www.kuriyama.com



Piranha[®] Sewer & Jetting/ Lateral Line Hoses



Cautionary Statement

All Products sold and distributed by Kuriyama of America, Inc. are in the nature of commodities and they are sold by published specifications and not for particular purposes, uses or applications. Purchaser shall first determine their suitability for the intended purposes, uses or applications and shall either conduct its own engineering studies or tests, or retain gualified engineers, consultants or testing laboratories and consult with them before determining the proper use, suitability or propriety of the merchandise or Products for the intended purposes, uses or applications.

Kuriyama of America, Inc. ("Seller") does not recommend the Products for any particular purpose, use or application, and the Purchaser or user thereof shall assume full responsibility for the suitability, propriety, use and application of the Products. Purchaser shall follow all instructions contained in Seller's catalogs, brochures, technical bulletins and other documents regarding the Products. The Products, including but not limited to, hose, tubing or couplings, may fail due to the use or conveyance of substances at elevated or lowered temperatures or at excessive pressure, the conveyance of abrasive, injurious, flammable, explosive or damaging substances.

Hose or tubing used in bent configurations will be subjected to increased abrasion. Hose clamps or couplings may loosen after initial installation and all sections of hose and tubing including connections, couplings, clamps, conductivity and bonding should be inspected frequently, regularly and consistently, and should be replaced, adjusted or re-tightened for the avoidance of leakage, for the prevention of injuries or damages, and for general safety purposes. Except as indicated in its Limited Warranty, Seller shall not be liable or responsible for direct or indirect injuries or damages caused by or attributed to the failure or malfunction of any Products sold or distributed by it.

Purchasers or users of the Products should frequently and consistently undertake inspections and protective measures with respect to the use and application of Products, which should include the examination of tube and cover, conditions of the hose or tubing, and the identification, repair or replacement of sections showing cracking, blistering, separations, internal and external abrasions, leaking or slipped couplings or connections and make proper proof tests.

Limited Warranty

The Products sold or distributed by Seller are warranted to its customers to be free from defects in material and workmanship at the time of shipment by us, subject to the following provisions. ALL WARRANTY CLAIMS SHALL BE MADE WITHIN SIX (6) MONTHS AFTER SELLER SHIPPED THE PRODUCTS. SELLER'S LIABILITY HEREUNDER IS LIMITED AT SELLER'S EXCLUSIVE DISCRETION, TO 1) THE PURCHASE PRICE OF ANY PRODUCTS PROVING DEFECTIVE; 2) REPAIR OF ANY DEFECTIVE PRODUCT OR PART THEREOF; OR 3) REPLACEMENT OF ANY DEFECTIVE PRODUCT OF PART UPON ITS AUTHORIZED RETURN TO SELLER.

THIS WARRANTY IS IN LIEU OF AND EXCLUDES ALL OTHER WARRANTIES, EXPRESSED, IMPLIED, STATUTORY, OR OTHERWISE CREATED UNDER APPLICABLE LAW INCLUDING, BUT NOT LIMITED TO, THE WARRANTY OF MERCHANTABILITY AND THE WARRANTY OF FITNESS FOR A PARTICULAR PURPOSE. IN NO EVENT SHALL SELLER OR THE MANUFACTURER OF THE PRODUCT BE LIABLE FOR SPECIAL, INCIDENTAL, OR CONSEQUEN-TIAL DAMAGES, INCLUDING LOSS OF PROFITS, WHETHER OR NOT CAUSED BY OR RESULTING FROM THE NEGLIGENCE OF SELLER AND/OR THE MANUFACTURER OF THE PRODUCT, UNLESS SPECIFICALLY PROVIDED HEREIN. IN ADDITION, THIS WARRANTY SHALL NOT APPLY TO ANY PRODUCTS OR PORTIONS THEREOF WHICH HAVE BEEN SUBJECTED TO ABUSE, MISUSE, IMPROPER INSTALLATION, MAINTENANCE, OR OPERATION, ELECTRICAL FAILURE OR ABNORMAL CONDITIONS. AND TO PRODUCTS WHICH HAVE BEEN TAMPERED WITH. ALTERED, MODIFIED, REPAIRED, REWORKED BY ANYONE NOT APPROVED BY SELLER, OR USED IN ANY MANNER INCONSISTENT WITH THE PROVISIONS OF THE "CAUTIONARY STATEMENT" ABOVE OR ANY INSTRUCTIONS OR SPECIFICATIONS PROVIDED WITH OR FOR THE PRODUCT.

09/2005

Distributed by:		



🔨 Kuriyama of America, Inc.

Headquarters, Sales Office and Warehouse Location 360 E. State Parkway, Schaumburg, IL 60173-5335 Phone: (847) 755-0360 • Toll-free FAX: (800) 800-0320 International FAX: (847) 885-0996

Web Site: http://www.kuriyama.com E-Mail: sales@kuriyama.com



CONTACT OUR SALES/WAREHOUSE LOCATIONS BELOW WHICH SERVE **YOUR AREA**

SOUTHWEST WAREHOUSE KURIYAMA OF AMERICA, INC. HOUSTON 200 PORTWALL STREET, SUITE 100 HOUSTON, TX 77029 Phone: (713) 674-8212 Toll Free Phone: (800) 501-6808 FAX: (713) 674-5214 Toll Free FAX: (800) 800-5214

WESTERN WAREHOUSE KURIYAMA OF AMERICA, INC.

SANTA FE SPRINGS **10749 SHOEMAKER AVENUE** SANTA FE SPRINGS, CA 90670-4039 Phone: (562) 941-4507 FAX: (562) 941-8940 Toll-Free FAX: (800) 326-8940

SOUTHEAST WAREHOUSE

FORTNEY SALES CO., INC. 4221 CANTRELL ROAD NW ACWORTH, GA 30101 PHONE: (770) 427-6528 FAX: (770) 423-9249 Toll Free FAX: (800) 423-9249 Web Site: www.fortneysales.com E-Mail: sales@fortneysales.com

EASTERN WAREHOUSE

EASTERN RUBBER & PLASTICS CO., INC. 100 GOLDMAN DR. PLUMSTED INDUSTRIAL PARK CREAM RIDGE, NJ 08514 Phone: (609) 758-0100 FAX: (609) 758-0102 Toll Free FAX: (800) 445-7138 Web Site: www.easternrubber.com E-Mail: sales@easternrubber.com

IN CANADA:

KURI TEC CORPORATION BOX 21052, L P M P O 140 ROY BOULEVARD BRANTFORD, ONT, CANADA N3R 7W9 Phone: (519) 753-6717 FAX: (519) 753-7737 Web Site: http://www.kuritec.com E-Mail: sales@kuritec.com

IN MEXICO:

KURIYAMA DE MÉXICO S DE RL DE CV AV JOSE PALOMO MARTINEZ NO 520-20 **BODEGA 5** PARQUE INDUSTRIAL OMOLAP APODACA, N.L. CP:66633, MÉXICO Telefonos: (81) 1086-1870 O 71 Lada sin Costo 01 800 822 52 00 FAX: (81) 1086-1869 Internet: www.kuriyama.com Correo Electronico: ventas@kuriyama.com





Visit us www.kuriyama.com on the Web!