General Use Hand Crank Hose Reels | Series C

Light Industrial Hand Crank Hose Reels

Reelcraft's Series C hose reels are designed for lighter-duty applications that require longer lengths of hose. The Series C incorporates a balanced brass swivel, brass inlet, lighter weight components and forward-thinking design. Reels in this family benefit from a tough, corrosion-resistant powder coat paint. All reels feature a drag break to prevent de-spooling when reel is not in use.

Series CU Air/Water - 3/8", 1/2" I.D.


Series CU features our most rigid base design in this series and supports the reel on either side.

Series CT Air/Water/Pressure Wash - 3/8", 1/2" I.D.

The Series CT frame features a tubular design. The inlet is fed through the center of the tube frame, protecting the inlet hose and creating a cleaner look over all.

Series CM Pressure Wash - 3/8" I.D.

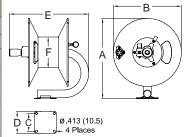
Series CM reels offer the greatest amount of flexibility in this series by featuring a modular mounting platform. Reelcraft can configure custom mounts upon request or the customer may choose to supply their own.



197/8 505

6

152



CT6100HN

CU6050LN



Dimensions - Series CU									
	4	}	3	2	2	1			
mm	in	mm	in	mm	in	mm	in		
365	143/8	365	143/8	292	11 ¹ / ₂	292	11 ¹ / ₂	A	
337	13 ¹ / ₄	337	13 ¹ / ₄	267	101/2	267	101/2	В	
60	23/8	60	23/8	51	2	51	2	C	
260	10 ¹ / ₄	159	61/4	283	11 ¹ /8	168	65/8	D	
530	207/8	425	163/4	537	211/8	425	163/4	Ε	
152	6	152	6	102	4	102	4	F	
337	13 ¹ / ₄	235	91/4	352	13 ⁷ /8	238	93/8	G	
102	4	102	4	86	33/8	86	33/8	Н	
	10 ¹ / ₄ 20 ⁷ / ₈ 6 13 ¹ / ₄	159 425 152 235	6 ¹ / ₄ 16 ³ / ₄ 6 9 ¹ / ₄	283 537 102 352	21 ¹ / ₈ 4 13 ⁷ / ₈	168 425 102 238	16 ³ / ₄ 4 9 ³ / ₈	D E F G	

 $15^{1/2}$

6

394

152

 $19^{1/2}$

6

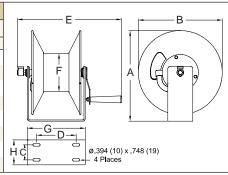
495

152

C

D

E



Model w/o hose			Shipping Hose Weight I.D.		Hose O.D.		Hose Length		Pressure		NPT(F) Reel Outlet	NPT(F) Reel Inlet	Size Index	
	M/O 1102G	lbs	kg	in	mm	in ı	mm	ft	m	psi	bar	in	in	#
	Low Pressure Air/Water Reels Maximum temperature 150 °F (65 °C)													
os 🕦	CU6050LN	12	5	3/8	10	.600	15	50	15	300	21	3/8	3/8	1
os	CU6100LN	16	7	3/8	10	.600	15	100	30	300	21	3/8	3/8	2
	CU8050LN	13	6	1/2	13	.750	19	50	15	300	21	1/2	1/2	3
	CU8100LN	20	9	1/2	13	.750	19	100	30	300	21	1/2	1/2	4
	CT6050LN	13	6	3/8	10	.600	15	50	15	300	21	1/2	1/2	5
	CT6100LN	17	7.5	3/8	10	.600	15	100	30	300	21	1/2	1/2	6
	CT8050LN	13	6	1/2	13	.750	19	50	15	300	21	1/2	1/2	5
	CT8100LN	17	7.5	1/2	13	.750	19	100	30	300	21	1/2	1/2	6
	High Pressure Wash Reels Maximum temperature 210 °F (99 °C)													
	CT6050HN	13	6	3/8	10	.730	19	50	15	5000	345	3/8	1/2	5
os	CT6100HN	17	7.5	3/8	10	.730	19	100	30	5000	345	3/8	1/2	6
	CTJ6200HN	28	13	3/8	10	.730	19	200	61	5000	345	3/8	1/2	7
	CM6050HN	14	6.5	3/8	10	.730	19	50	15	5000	345	3/8	1/2 (M)	8
	CM6100HN	18	8	3/8	10	.730	19	100	30	5000	345	3/8	1/2 (M)	9
	Reels are supplied without hose; assemblies will be quoted upon request.													

Dimensions - Series CM									
	8	3	9	9					
	in	mm	in	mm					
В	14 ³ / ₈	365	183/8	467					
C	2 ¹ / ₂	64	2 ¹ / ₂	64					
D	31/2	89	31/2	89					
E	16 ³ /8	416	201/2	521					
13 ¹ / ₄ " B 6" (152) D C Ø ,335 (8.5) 4 Places									

Models listed with an icon can ship same day upon request when the order is received by 11:30 AM Eastern Time for quantities of 10 or fewer.

Indiana Warehouse

Indiana & California Warehouses

California Warehouse

Canadian Warehouse